## AGENDA

Regular Meeting of the Idaho Transportation Board

#### **September 22, 2022**

District 3 8150 W. Chinden Blvd Boise, Idaho

#### To listen:

Dial 1-415-655-0003 US Toll

a. access code: 2467 891 3310b. meeting password: 1234

#### KEY:

		Page	Time*
<b>Action Item</b>	1.	CALL MEETING TO ORDER	8:35
Info Item	2.	SAFETY SHARE: Grants Officer Lucas, District 2	
Action Item	3.	<b>BOARD MINUTES</b> – August 5, 2022	
Action Item	4.	BOARD MEETING DATES	
Action Item HWY HWY HWY HWY	5.	CONSENT CALENDAR19FY23 Rail-Highway Crossing Program spending plan20Consultant agreements22Contract award28Contracts to reject34	
Info Item HWY HWY HWY ADM ADM ADM	6.	INFORMATIONAL CALENDAR  Contract awards and current advertisements	

<sup>\*</sup>All listed times are in MDT and are estimates only. The Board reserves the right to move agenda items and adjust the time schedule. The meeting is open to the public except executive session.

<sup>-</sup>Attendance is mandatory and lunch cannot be claimed on per diem.

# YOUR Safety · · · ▶ YOUR Mobility · · · ▶ YOUR Economic Opportunity

Page 2 of 3

Page 2 of 3			
		Page	Time
Information Itam	•	#	
	September 22, 2022 Boise, Idaho  nation Items 6a. BOARD'S SUBCOMMITTEE ON ADJUSTMENTS UPDATE - Member Kempton  7. DIRECTOR'S REPORT - Director Stokes  8. SPECIAL AWARD PRESENTATION - Chief External Affairs Officer McCarty  9. AGENDA ITEMS  Items SH-44, I-84 to Star Road Preliminary Engineering Linkage Study		8:48
7.			8:50
8.			9:10
9.	AGENDA ITEMS		
<b>Action Items</b>			
		80	9:20
HWY SH- Lakey/Trimboli		82	9:30
10.	BREAK		9:45
Information Item HWY Infl McElhinney/Kuisti	•	84	10:00
<b>Action Items</b>			
HWY FFY		88	10:20
ADM Rec Wonacott	commended FY 2023 - 2029 Idaho Transportation Investment Program (Resolution on page 96)	95	10:45
Information Item			
	24 Appropriation update9	97	11:10
	date on SH-55, Smith's Ferry to Round Valley construction and task	100	11:20
Information Items DIR ITE Gonzalez	s O Technology Services update, ITS Phase III	102	11:25
	MDT and are estimates only. The Board reserves the right to move agenda items and adjust	the time	

<sup>\*</sup>All listed times are in MDT and are estimates only. The Board reserves the right to move agenda items and adjust the time schedule. The meeting is open to the public except executive session.

<sup>-</sup>Attendance is mandatory and lunch cannot be claimed on per diem.

# YOUR Safety · · · ▶ YOUR Mobility · · · ▶ YOUR Economic Opportunity

September 22, 2022 Page 3 of 3

C	September 22, 2022 Boise, Idaho	Page #	Time
DIRMcClellan	DMV annual activities update and Skip the Trip	103	11:45
COM Middleton	Idaho seat belt survey	104	12:10
	11. EXECUTIVE SESSION (Forest Room) PERSONNEL ISSUES [SECTION 74-206(a), (b)] LEGAL ISSUES [SECTION 74-206(c), (d), (f)]		12:20
	12. ADJOURNMENT (estimated time)		1:20

<sup>\*</sup>All listed times are in MDT and are estimates only. The Board reserves the right to move agenda items and adjust the time schedule. The meeting is open to the public except executive session.

<sup>-</sup>Attendance is mandatory and lunch cannot be claimed on per diem.

PREVIEW

#### SPECIAL SESSION OF THE IDAHO TRANSPORTATION BOARD

#### August 5, 2022

Idaho Transportation Board Chairman Bill Moad called a special session of the Idaho Transportation Board at 9:36 AM on Friday, August 5, 2022. The following principals were present at the Idaho Transportation Department Chinden Campus in Boise, Idaho:

Bill Moad, Chairman Scott Stokes, Director Dan McElhinney, Chief Deputy/Chief Operations Officer Tim Thomas, Lead Deputy Attorney General Lorraine Dennis, Executive Assistant to the Board

#### The following participated remotely:

James R. Thompson, Member – District 1 Gary Osborn, Member – District 2 Julie DeLorenzo, Member – District 3 Jim Kempton, Member – District 4 Dwight Horsch, Vice Chair – District 5 Bob Hoff, Member – District 6

Chairman Moad called the meeting to order. All board members were present via roll call vote.

<u>ITD Headquarters at State Street – Declare Surplus</u>. Director Stokes reported on ITD's request to declare the Headquarters State Street building surplus. The building that was dedicated in 1961 has been the topic of relocation for the past 10-years. The January flood accelerated the process in finding a different headquarters building. In April 2022, the Board approved ITD to move the headquarters facility to the Idaho Chinden Campus, Building 3. The design process is going well as reported to the Board last month.

Director Stokes stated the Boise real estate market is favorable right now. By declaring the building surplus, the Department of Administration will start the disposal process. Staff will advance options as they become available for the other campus facilities such as the materials lab, print shop and motor pool.

Director Stokes read the proposed resolution.

Member DeLorenzo commented that a lot of effort has gone into this decision and recognized there are better and more efficient buildings for ITD to work.

Member DeLorenzo made a motion seconded by Member Kempton and passed unanimously by roll call vote, to approve the following resolution:

RES. NO. WHEREAS, the ITD campus on State Street in Boise consists of over 44 acres of property close to downtown; and

PREVIEW

WHEREAS, the January 3, 2022 flood event has rendered the largest building on campus uninhabitable and would require extensive renovation to reoccupy; and

WHEREAS, there is currently market conditions that make timing of a sale as soon as possible more advantageous to the ITD; and

WHEREAS, ITD has committed to relocating its Headquarters facilities to a renovated building 3 at the State of Idaho Chinden Campus; and

WHEREAS, the intent language from Idaho Code Section 67-5709A was enacted in 2000 with the express legislative intent to "either replace the facility sold, refurbish other facilities occupied by the agency or used for other state-owned building purposes in the most cost-effective manner possible." The Statement of Purpose further stated that "[a]n agency that has an administrative facility that is sold has the first option to use the funds to replace or refurbish its facility(s)"; and

WHEREAS, proceeds from the sale of the ITD State Street Campus would be essential to the Board for other major facility needs within ITD, including but not limited to, a new District 4 Headquarter facility subject to legislative appropriation; and

WHEREAS, the Governor's Office has expressed support for the Department's vacating and surplusing the State Street Campus via transmittal dated July 14, 2022, indicating that "upon ITD's completion of a comprehensive facilities plan, the Governor's Office will support ITD's further use of all or a portion of the proceeds [of the sale of the State Street property] to replace or refurbish other ITD administrative facilities"; and

NOW, THEREFORE BE IT RESOLVED that the Idaho Transportation Board hereby declares the ITD HQ campus located at 3311 State Street in Boise, along with its 44 acres and other improvements, to be surplus property for the purpose of allowing the Department of Administration to transfer the property to the Idaho State Board of Examiners in preparation of disposal of the property in accordance with law.

WHEREUPON, the Idaho Transportation Board's special session adjourned at 9:46 AM.

WILLIAM H. MOAD, Chairman Idaho Transportation Board

Read and Approved \_\_\_\_\_, 2022 Boise, Idaho

# DISTRICT ONE TOUR, OUTREACH WORKSHOP, AND REGULAR MEETING OF THE IDAHO TRANSPORTATION BOARD

#### August 17 - 18, 2022

The Idaho Transportation Board met at 8:00 AM on Wednesday, August 17, 2022, at the SpringHill Suites Hotel in Coeur d'Alene, Idaho. The following principals were present:

Bill Moad, Chairman

James R. Thompson – District 1

Gary Osborn - District 2

Julie DeLorenzo, Member – District 3

Dwight Horsch, Vice Chairman - District 5

Bob Hoff, Member – District 6

Scott Stokes, Director Stokes

Lorraine Dennis, Executive Assistant to the Board

<u>District 1 Tour and Outreach Workshop</u>. The Board met with officials from the FMI foam block plant in Post Falls and toured the facilities. Following the tour, the Board viewed the SH-41 expansion, US-95/SH-53 and Garwood, and US-95 Granite North projects.

The Board convened at the Columbia Bank Center in Sandpoint for the Idaho Transportation Investment Program (ITIP) Outreach Workshop. Chairman Moad and Member Thompson gave opening remarks and introductions, along with Director Stokes. District 1 Engineer Damon Allen lead self-introductions from participants and then gave a presentation on new funding from the Governor's Leading Idaho Initiative and the Federal Investment and Infrastructure Jobs Act (IIJA) for local and state infrastructure. DE-1 Allen also talked about partnering successes and major priority projects in his district. Participants had time to review several ITIP and project displays arranged around the room and interact with ITD staff and the Board. The Workshop concluded with comments from local transportation officials.

WHEREUPON, the Idaho Transportation Board's regular monthly meeting recessed at 4:00 PM.

#### August 18, 2022

The Idaho Transportation Board convened at 8:30 AM on Thursday, August 18, 2022 at the District 1 Coeur d'Alene Office. All members were present. Lead Deputy Attorney General Tim Thomas and Chief Deputy/Chief Operations Officer Dan McElhinney joined the meeting. Jim Kempton, Board Member - District 4, participated remotely.

<u>Safety Share</u>. Safety Compliance Officer Keith Viebrock presented safety information and tips regarding sharing the road with motorcycles. Tips included allowing for ample spacing between ones vehicle and the motorcycle.

Chairman Moad thanked SCO Viebrock for the important message.

<u>Board Minutes</u>. Vice Chair Horsch made a motion to approve the minutes of the regular Board meeting held on July 20 - 21, 2022, as submitted. Member DeLorenzo seconded the motion and it passed by roll call vote.

Board Meeting Dates. The following meeting dates are scheduled:

September 22, Boise October 20, Boise November 17, Boise December 15, Boise

<u>Consent Items</u>. Member Thompson made a motion and seconded by Member DeLorenzo to approve the consent calendar resolution and it passed by roll call vote.

The motion to approve the following resolution passed unopposed:

RES. NO. WHEREAS, consent calendar items are to be routine, non-controversial, self-

ITB22-53 explanatory items that can be approved in one motion; and

WHEREAS, Idaho Transportation Board members have the prerogative to remove items from the consent calendar for questions or discussion.

NOW THEREFORE BE IT RESOLVED, that the Board approves the the FY22 Account Write Off report, FY22 Performance Report, the Burgess & Niple individual task agreement extension, delay of Peckham Road Intersections, and Franklin Blvd. & Karcher Road, consultant agreement, contract awards, and contract to reject.

- 1) FY22 Account Write Off Report, Uncollectible Accounts. Each year the Board is presented information on the outstanding accounts receivable determined to be uncollectible. Department policy requires that all uncollectible accounts exceeding \$1,000 be reviewed and approved for write off by the Board, as shown as Exhibit 549, which is made a part hereof with like effect. This year, 16 accounts have been determined to be uncollectible 10 less than \$1,000 totaling \$3,136.97, and 6 greater than \$1,000 totaling \$10,409.79. Account balances to be written off less than \$1,000 are due to the expiration of the statute of limitations, and account balances over the \$1,000 threshold are damage claims, commercial registrations and insufficient funds checks.
- 2) FY22 Performance Report for the Division of Financial Management. The FY22 Performance Report to the Division of Financial Management is due by September 1. The report includes the following required elements: Agency Overview, Core Functions of the Department, Revenues and Expenditures, Cases Managed and Key Services Provided, and Performance Measures. Revenue and expenditures figures were updated to reflect year-end financial data.
- 3) Burgess & Niple Individual Task Agreement Extension. The request is for approval to exceed the consultant individual task agreement limit of \$500,000 for consultants selected from the term agreement list set by Board Policy 4001 for Burgess & Niple on the US-93 Perrine Bridge Repair Project, Key No. 23044. Additional services for engineer of record and construction engineering and inspection services are estimated at \$480,000 for a total of \$900,000. The cost of the will be covered by funds that have already been scheduled within the project.

4) Delay of Peckham Road Intersections, and Franklin Blvd. & Karcher Road. Staff requests to delay Local, Peckham Road Intersections, Canyon County, (\$459,000), and STC-8223, Franklin Blvd. & Karcher Road Intersections, Nampa, (\$3,125,000) from FY22 to FY23 in the Safety and Capacity Program at the request of the Local Highway Technical Assistance Council (LHTAC) and the project sponsors, Golden Gate Highway District and City of Nampa, respectively. And authorize staff to adjust the FY22 – FY28 ITIP and draft FY23 – FY29 ITIP.

- 5) Request to Approve Consultant Agreement. In accordance with Board Policy 4001, staff requests approval to exceed the \$1 million agreement limit for key #23456 I-84, Meridian Road Interchange to Eagle Road Interchange, District 3, for preliminary design services of approximately \$1.5 million.
- 6) Contracts for Award. The low bids on the following project is more than ten percent over the engineer's estimate, requiring justification. On key # 22401, Benewah Creek Road safety improvements, Benewah County, LHTAC(6), there are several difference between the low bid and engineer's estimate includes temporary traffic control, survey, AGGR TY B for Base, and clearing and grubbing. On key #20230, Eastside Drive bridge, Valley County, LHTAC(3), difference between the low bid and engineer's estimate mainly in mobilization.

The engineer's estimate was developed using the average bid costs of previous projects in the area and assumed price increases. The District and LHTAC does not believe re-advertising the project would result in lower bids, and recommends awarding the contract. Low bidder, for key # 22401: Razz Construction Inc. - \$247,295.00, and key# 20230: LaRiviere Inc.-\$3,220,091.55.

7) Contract for Rejection. In accordance with Board Policy 4001, staff requests approval to reject the more than 10% over the engineer's estimate for key #22414, signing safety upgrades, Ashton, Fremont County, LHTAC(6). Contractor – Ralph L. Wadsworth CO LLC - \$540,060.00.

#### Informational Items.

1) Contract Awards and Advertisements. Key #2665, SH-55, Eagle Road, I-84 to SH-44, District 3. Low bidder: Staker & Parson Companies - \$17,876,403.

Key #22782SIA, FY22 soft spot repair, District 2. Low bidder: Knife River Corp.-Mountain West – \$581,260.

Key #22768SIA, SH-53, mill and inlay, District 1. Low bidder: Poe Asphalt Paving -11,151 SY.

The list of projects currently being advertised was provided.

2) Professional Services Agreements and Term Agreement Work Tasks Report. From June 27, 2022 to July 24, 2022, 41 new professional services agreements and work tasks were

processed, totaling \$25,289,797. Eight supplemental agreements to existing professional services agreements were processed during this period for \$7,144,781.

- 3) FY22 Return Check Report. There was a substantial increase in the total value of checks processed at ITD from \$30,930,465 in FY21 to \$58,063,868 in FY22. The increase is due to Centralized Processing of all DMV renewals by mail. They are now coming to ITD instead of the counties for processing. The decrease in value of returned checks from FY21 (\$281,959) to FY22 (\$137,192) was due to two large checks totaling \$157,198.40 processed in FY21. The annual collection rate for FY22 is 98%
- 4) Speed Zone Modification, US-95 south of Bonners Ferry, District 1. In response to a request from the Boundary County Commissioners, District 1 evaluated the speed zones on US-95 in the vicinity of Deep Creek Loop Road south of Bonners Ferry. After reviewing highway operations and crash history, staff determined it appropriate to extend the existing 45 mph speed zone approximately 1-1/4 mile south. Boundary County Commissioners supports the speed adjustment.
- 5) Non-construction Professional Services Contracts. In accordance with Board Policy 4001, there are no agreements to report for the previous month.
- 6) Monthly Reporting of Federal Formula Program Funding through August 4. Idaho received obligation authority of \$432.6 million through September 30, 2022 via an Appropriations Act signed on March 15, 2022. It includes \$2.0 million of Highway Infrastructure General Funds carried over from last year in the local urban and off-system bridge programs, \$45 million of Infrastructure Investment and Jobs Act (IIJA) Bridge Formula funds, and \$39 million COVID Relief funds carried over from last year in the Transportation Management Area, Local Urban and SHS Programs. The IIJA was signed on November 15, 2021. Additional apportionments were allocated via the Appropriations Act. Idaho will receive apportionments of \$467.8 million. Currently, obligation authority is 92.5% of apportionments. As of August 4, 2022, \$465,771 million was allocated with \$88,461 million remaining program funding.

<u>Director's Report</u>. Director Stokes reported on online services provided by DMV. He shared a post card regarding Notice of Pending Registration Suspension a customer would receive as an example of how DMV is offering online and QR code services. He also reported on entry rate Change in Employee Compensation increases for port of entry trainees and inspectors, engineer interns and associates, staff engineers, and administrative assistants/financial technicians/technical records specialists. In continuation of Director Stokes' five focus areas, he called upon CEAO McCarty to report on external engagement activities.

Chief External Affairs Officer McCarty reported on current efforts the department is taking regarding external engagement annually with stakeholders through numerous outreach events and avenues and opportunities to expand those efforts. Ongoing outreach is coordinated and conducted with the Board's seven advisory boards, highway related partnering groups - such as the Work Zone Safety Task Force, and DMV related industry partners. Many of the groups meet monthly, quarterly, and annually. Other highlights CEAO McCarty reported on are improved efforts to expand year around input for the department's 7-year Idaho Transportation

Investment Program. Staff is working on creating a QR code to make it easier for the public to provide input.

Chairman Moad thanked Director Stokes and CEAO McCarty for their report.

Adopt-A-Highway Presentation. Member Thompson presented the award to Skip Priest who adopted a segment on I-90 between Northwest Blvd. and Highway 97. Mr. Priest also volunteers with the Coeur d'Alene Rotary Club who adopted US-95, mileposts 429 – 431. He and his wife have picked up over 1600 bags of trash and are committed to helping keep highways clean and safe. Member Thompson applauded their efforts and thanked them for their service to the community.

Chairman Moad thanked the Priest family for their efforts in the community.

District Engineer Report. District 1 Engineer Damon Allen gave his annual report focusing on performance, project priorities, innovation and people. Some highlights include 97% of projects delivered were within the engineer's estimate, 103% of the final project costs were within the award, 83% of payments to vendors were made within 30 days, and 279 permits were processed in FY21. The US-95 Granite North, SH-41 expansion, and SH-3 Goosehaven are priority projects for District 1. Projects in planning and design include the Huetter rest area, US-2 BNSF underpass, and US-95 McArthur Lake Bridge. Some new project work will start on SH-53 reconstruction, solar-powered chain up signs, and hazardous tree removal on SH-41. DE-1 concluded with introducing new staff, accomplishments in staff development, and sharing the Roadeo winners.

Chairman Moad and Member Thompson thanked DE-1 Allen for his annual report.

Update on the Division of Human Resources' Modernization Initiative. DHR Administrator Lori Wolff reported on the DHR Modernization effort, progress to date, implementation steps, and timelines. The goal is to provide a consistent employee experience for state employees and ensure policies, practices and decisions align amongst all agencies. Some highlights include human resource staff will report through DHR, remain physically located within agencies and will not need to apply for their jobs. Changes are anticipated January – June 2023. Agency directors/boards retain their authority to make hiring and compensation decisions. Some expectations are better standards and processes across agencies, better onboarding, and continued support from HR at executive leadership and in hiring and retaining new employees. DHR Administrator Wolff reported on analysis and anticipated action that began July 2021 through December 2022, and outlined next steps for January – June 2023, which include rolling out the final reporting structure, implementing phase 2 Luma, and transitioning staff to report to DHR.

Director Stokes reported that Chief Human Resource Officer Brenda Williams will not be transitioning to DHR; however, she will remain as part of ITD's executive team. Her new role as the Chief Innovation Experience Officer will continue to oversee technical training, employee safety, workforce development/civil rights, and continuous improvement. She will also lead the

effort in facilitating ITD's Chinden Campus Building 3 staffing design and coordination. He also stated ITD will be hiring a Human Resources Officer to lead HR services at ITD.

Chairman Moad thanked DHR Administrator Wolff for her presentation.

August 2022 revenue forecast & proposed FY24 appropriation request. Economist Bob Thompson reported on ITD's summary of revenues comparing historical data from FY20 to the August 1, 2022 forecast for FY23 and FY24. Some forecast highlights include a decrease in the total state highway account from \$901.75 million in FY23 to \$889.86 for FY24, an increase in the Strategic Initiative Program Fund (SIPF) from \$201.2 million in FY23 to 207.23 million for FY24, and an increase in the total Aeronautics Fund from \$3.46 million to \$3.52 million for FY24. The grand total revenue forecasted for FY24 is \$1,181.63 billion. Economist Thompson also reported on ITD's revenue and funding outlook, supplemental requests and changes in travel. Some highlights include a 0.8% forecasted increase in FY23 and 1% increase in FY24 for the Highway Distribution Account. HB312 receipts show forecasted increases of 0.7% in FY23 and 1.3% for FY24.

Financial Manager Chris Bray reported the 2022 Legislature transferred \$200 million to the SIPF for FY23 (\$120 million to ITD and \$80 million to locals) and \$6.4 to the Aeronautics Fund in FY22. There are two FY23 supplemental requests, one for Aeronautics - \$50,000 for jet fuel inflation and the other for Highways - \$11,744,200 for operations inflation increases. FY23 total travel costs is \$1.7 million with increases in DMV and highway operations.

FM Bray reported on the FY24 appropriation request. Some highlights include a 1% Change in Employee Compensation totaling \$1.49 million in personnel costs, an increase of \$1.98 million in employer benefit costs and \$48.5 million in spending authority for replacement equipment. Since the June budget request, adjustments in equipment increased by \$9.56 million. There are 16 line items included in the FY24 budget request totaling \$331.1 million (\$323.9 one-time and \$7.2 million ongoing). The FY24 adjusted base is \$812.4 million with line items and GARVEE and TECM bond debt service the total FY24 program funding is \$1.2 billion. FM Bray concluded by outlining potential impacts such as pending approval for OITS info tech line item, final review for personnel costs and final values for the statewide cost allocation plan.

In response to Vice Chair Horsch's question about the increase in equipment costs for dump trucks from 28 to 50 since the June budget request, FM Bray stated it was due to equipment delays that were expected to arrive in FY22. Consequently, the additional trucks needed to shift to the current budget request.

Member Hoff made a motion, seconded by Member Thompson, and passed unopposed by roll call vote, to approve the following resolution:

RES. NO. WHEREAS, the FY2024 Department Budget Request will be prepared in accordance with instructions in the Division of Financial Management's Budget Development Manual; and

WHEREAS, the Board has reviewed the Proposed FY2024 Budget Request Summary.

NOW THEREFORE BE IT RESOLVED, that the Transportation Board has reviewed the budget request estimates reflected in the Department Summary and Certification, as shown as Exhibit 550, which is made a part hereof with like effect, submitted for approval August 18, 2022, and authorizes the estimates and guidance provided to serve as the basis for the FY2024 budget request submitted to the Division of Financial Management and Legislative Services Office.

Chairman Moad thanked staff for their report.

<u>State Fiscal year 2022 financial statement.</u> Chief Administrative Officer Dave Tolman provided a financial report for Fiscal Year 2022.

Revenues to the State Highway Account from all state sources for FY22 ended with revenue behind forecast by 0.6%. Receipts from the Highway Distribution Account were \$6.6 million behind forecast. State revenues to the State Aeronautics Fund were ahead of forecast by 40%, or \$1.0 million. The Department's expenditures were within planned budgets. Personnel costs were higher than the previous year due to CEC, retention, and early adoption of FY23 CEC. Contract construction cash expenditures were \$369 million.

The balance of the long-term investments was \$174 million as of the end of June. These funds are obligated against construction projects and encumbrances. The cash balance was \$147.9 million. Expenditures in the Strategic Initiatives Program Fund for the year were \$8.1 million. Deposits into the Transportation Expansion and Congestion Mitigation Fund were completed in April to reach the statutory limit of \$80 million. Funds are from the 4.5% of Sales Tax authorized during the last Legislative session. Expenditures in this fund for select projects were \$25.7 million for the year. The federal CARES Act provided \$27 million for public transportation. Expenditures totaled \$4.3 million for the year.

Chairman Moad thanked CAO Tolman for the presentation.

<u>Updated 6-year Capital Facilities Program.</u> Capital Facilities Manager Tony Pirc provided an update on ITD's building program. Building are in two categories operations and administrative. Project needs for the 718 operations buildings total \$22.6 million for FY24 and \$22.6 million for FY25. Project needs for the six ITD-owned administrative buildings total \$50.7 million for FY24 and \$7.3 million in FY25. CFM Pirc stated some contingencies such as additional administrative facilities project costs are being determined by assessments conducted by the Division of Public Works, relocation of the District 3 office will need to be programmed, and the District 3 office has priority renovations that are currently programmed in the 6-year plan that hinge on pending relocation. From FY25 to FY29, the average annual deferred project estimates total \$12 million and the average annual new projects estimates are \$9 million.

Chairman Moad thanked CFM Pirc for the update.

<u>US-20</u>, <u>Junction SH-87 to Montana State Line</u>, <u>Phases 1 & 2</u>. Engineering Manager Drew Meppen stated the district is seeking approval to move the US-20, Junction SH-87 to Montana

State Line (Targhee Pass) project from the FY28 Pavement Restoration Program to the Early Development (ED) Program. The change is to coordinate efforts with the preliminary environmental linkage study and to balance the District 6 portion of the FY22 – FY28 ITIP. Staff will continue final design while in the ED Program.

Member Hoff made a motion, seconded by Vice Chair Horsch, and passed unopposed by roll call vote, to approve the following resolution:

RES. NO. WHEREAS, the US-20, JCT SH-87 to MT ST LN (Targhee Pass) Phase 1 and 2 supports the Idaho Transportation Department's mission of safety, mobility, and economic opportunity; and

WHEREAS, Board Policy allows, upon request, projects to be added to the Early Development Program of the Idaho Transportation Investment Program (ITIP); and

WHEREAS, this project the Idaho Transportation Department has recognized a need to move the project into the Early Development Program to continue development and coordinate with adjacent Planning and Environmental Linkage (PEL) study on US-20; and

WHEREAS, the Department has the need to balance the Idaho Transportation Investment Program (ITIP).

NOW THEREFORE BE IT RESOLVED, that the FY 2022-2028 Idaho Transportation Investment Program (ITIP) be amended to change the US-20, JCT SH-87 to MT ST LN (Targhee Pass) Phase 1 and 2 from FY28 to the Early Development Program and added to the draft FY23-FY29 ITIP.

Chairman Moad thanked EM Meppen for the presentation.

FY22 Apportionment of Highway Infrastructure program Funds, Bridge Replacement and Rehabilitation Program. State Bridge Engineer Matt Farrar reported Idaho received Bridge Replacement and Rehabilitation funds of \$18,145,733.00 for its share of the FY22 Highway Infrastructure Program Funds.

At the February 17 meeting, the Board indicated that it would distribute 35% of Infrastructure Investment Jobs Act (IIJA) Bridge Formula funds to the Local Highways Programs in the following proportions: Off-System Bridge Program (15%) and Local Bridge Program (20%) and the remaining 65% would be distributed to the State Highway System – Bridge Preservation and Restoration Programs. Based on those percentages, the Local Bridge program would receive \$6.4 million (35%) and State Highway System Bridge programs \$11.8 million (65%).

Member DeLorenzo made a motion, seconded by Member Hoff, and passed unopposed by roll call vote, to approve the following resolution:

RES. NO. WHEREAS, it is the intent of the Transportation Board to effectively utilize all available federal, State, local and private capital investment funding; and

WHEREAS, the Idaho Transportation Department (ITD) will receive \$18,145,733.00 in FY2022 Highway Infrastructure Program Funds under the Department of Transportation Appropriations Act, 2022, (bridge replacement and rehabilitation program); and

WHEREAS, ITD proposes to distribute these Bridge related funds following the Board Resolution made at the February 17, 2022 Board Meeting; and

WHEREAS, ITD proposes to distribute 35% of the funds to the Local Highway Technical Assistance Council, and 65% to the SHS Bridge Preservation and Restoration Programs.

NOW THEREFORE BE IT RESOLVED that the Idaho Transportation Board approves, the FY2022 Highway Infrastructure Program Funds under the Department of Transportation Appropriations Act, 2022, (bridge replacement and rehabilitation program) distribution plan.

Chairman Moad thanked SBE Farrar for the report.

North Idaho DUI Task Force. Grants Officer Bill Kotowski provided an update on fatalities data and shared information regarding the Labor Day mobilization media campaign, which 53 agencies participate. It is the second campaign since July.

Coeur d'Alene Police Department Nick Knoll reported on activities conducted by the newly created North Idaho DUI Task Force. Some highlights include they had a successful first year with zero alcohol related fatalities, a 45% reduction in alcohol related crashes, and went from worst to safest region in the state. The task force has conducted various events, such as participants were monitored for alcohol consumption to help create awareness, and is focusing on education and enforcement. They plan to expand throughout Region 1 to include more community partners, monthly events and community outreach.

Chairman Moad thanked CPD Knoll for the report and service to the community.

2022-23 ITD zero-based administrative rulemakings. Governmental Affairs Project Manager Ramon Hobdey-Sanchez reported on the department's 2<sup>nd</sup> year of reviewing rules under the Governor's Zero-based regulation and the fifth session of cutting rules. There are nine rules scheduled for review and presentation to the 2023 legislature, of which one was repealed in the 2022 session, and two proposed for consolidation into other existing rules. The rules were open for comment May 4 through 27, 2022, and open for negotiation during a public meeting held May 12. The rules were published as "proposed" and undergoing a second round of public comment through August 24. Modifications focus on non-substantive changes and removing restrictions and redundancies with Idaho Code. There are no omnibus rulemakings this year; however, the department will continue to work on the broadband and Utility Accommodation

Policy. GAPM Hobdey-Sanchez also reported 101 restrictions have been deleted as a result of the zero-based rulemaking review effort. Total overall cuts reduced the number of chapters by 50% and 37% for the number of restrictive words.

Chairman Moad thanked GAPM Hobdey-Sanchez for the report.

Utility accommodation rulemaking update. Governmental Affairs Project Manager Ramon Hobdey-Sanchez provided an overview of HB640 Idaho Broadband Dig Once and Right-of-Way Act, effective July 1, 2022. The Utility Accommodation Policy is incorporated into IDAPA, Idaho Administrative Code. Planning Program Manager Robert Beachler reported on the goals and objectives of the broadband negotiated rulemaking. Some highlights include it is based on "dig once" within the highway right-of-way to manage current and future demand on the ROW for transportation purposes and accommodate all utilities when possible through collocation and other space saving practices, and create a neutral unbiased environment for utility providers. The UAP that provides a framework for managing broadband facilities within the Sate's ROW is being updated. Negotiated rulemaking meetings were held on June 13 and July 11. Highlights of comments received include the UAP did not specify small wireless facilities (SWF) fees, concern for limited competition, limit awarding total additional capacity to any one provider, level playing field to spur competition, include non-profits in definition of broadband providers, allow local communities to determine how services are to be deployed, and interest from local government in development of open access broadband infrastructure.

PPM Beachler reviewed specifics of HB640, benefits of digging once, and two new UAP sections. The draft 2023 UAP addresses requirements from HB640 and as a result includes two new sections – Section 7, Broadband Infrastructure and Section 8, Wireless Communications. Section 7 meets HB640 requirement to promulgate rules.

In response to Member Kempton's question if industry was uniform in their acceptance of results incorporated in the UAP as a result of using negotiated procedures, PPM Beachler stated yes regarding wireless. There were numerous comments, which many were incorporated into the UAP. Another comment period is scheduled for next month. Member Kempton also inquired about language in the UAP that stated ITD "...in consultation with the Idaho Broadband Advisory Board and the Idaho Department of Commerce will coordinate initiatives carried out under this section with other statewide telecommunication and State and location Transportation and land use plans...". The question focused on who would have the final decision authority. PPM Beachler stated it has not been determined yet; however, they will coordinate with State's Broadband Advisory Committee, Department of Commerce and others as they support one another.

In response to Member Hoff's question regarding Section 7.5, Shared Resources Agreements, would ITD gain capacity, PPM Beachler stated the section is specific to state owned, ITD assets. ITD would make them available through an agreement – depending on availability.

Chairman Moad thanked staff for their presentation.

In the interest of time for the presenter, Chairman Moad moved the following agenda item from last to next.

FFY2022 Redistribution Federal Formula Funds. Financial Planning & Analysis Manager Justin Collins reported the Federal Highway Administration (FHWA) informed the states of additional FY 2022 formula obligation authority (OA) through redistribution. Currently, the anticipated amount is not yet known; however, it is anticipated that Idaho will receive an amount above our 100% annual OA. He reviewed the Federal Formula Funds above 100% Obligation Authority distribution to local entities as shown as Exhibit 551, which is made a part hereof with like effect. The Exhibit outlines the formula percentages and provides an example of amounts received based on that distribution. The process follows the same distribution of Federal Formula Funds above 100% OA as ITD proceeded with in FFY 2020.

Member Osborn made a motion, seconded by Member DeLorenzo, and passed unopposed by roll call vote, to approve the following resolution:

RES. NO. WHEREAS, the Federal Highway Administration (FHWA) informed Idaho of additional FFY2022 formula obligation authority (OA) through redistribution; and

WHEREAS, the amount of FFY2022 Redistribution of Federal Formula Funds is not yet known; and

WHEREAS, the Idaho Transportation Board has reviewed the FFY2022 Redistribution of Federal Formula Funds above 100% OA distribution to local entities; and

NOW, THEREFORE BE IT RESOLVED, that the FFY2022 Redistribution of Federal Formula Funds above 100% OA distribution to local entities, submitted for approval on August 18, 2022, as shown in Exhibit 551; authorizes the estimates and guidance provided to serve as the basis for the FFY2022 Redistribution of Federal Formula Funds above 100% OA distribution to local entities.

FY23-29 draft Idaho Transportation Investment Program outreach results. Sr. Public Information Officer Aubrie Spence reported on results from the draft ITIP public comment period. Some highlights include various avenues of advertising for comments, such as through display ads, press releases, social media, websites, and videos. Once the comment period closes, which was from July 1 – 31, comments are processed through various levels of staff for review and finalized by September 30. The majority of comments received were web-based – up 153% from last year. Project Manager Margaret Havey reviewed the sources of the 178 comments received. New this year, is a web-map that garnered 27 responses. Topics ranged from traffic control & congestion, representing the highest percentage, to safety and environment & wildlife. Sr. PIO Spence concluded by explaining an innovation in collecting comments year around through the use of a QR code imprinted on a business card.

Chairman Moad thanked staff for the presentation.

<u>Executive Session on Legal and Personnel Issues</u>. Member DeLorenzo made a motion to meet in executive session at 1:10 PM to discuss issues as authorized in Idaho Code Section 74-206 (b) and in Idaho Code Section 74-206 (f). Vice Chair Horsch seconded the motion and it passed unanimously by roll call vote.

The executive session discussion on legal matters related to highway and department operations and personnel matters.

The Board came out of executive session at 2:26 PM.

WHEREUPON, the Idaho Transportation Board's regular monthly meeting adjourned at 2:26 PM.

	WILLIAM H. MOAD, Chairman
	Idaho Transportation Board
Read and Approved	•
, 2022	
, Idaho	

# **BOARD MEETING DATES**

## <u>2022</u>

October 20 - Boise November 17 - Boise December 15 - Boise

2023 (Proposed Dates)

January 12 - Boise

February 23 - Boise

March 23 - Boise

	20	22	
JANUARY	FEBRUARY	MARCH	APRIL
S M T W T F S 1 2 3 4 5 6 7 8	S M T W T F S 1 2 3 4 5 6 7 8 9 10 11 12	<del>1 2 3 4</del> 5 6 7 8 9 10 11 12	S M T W T F S 1 2 3 4 5 6 7 8 9
2 3 4 5 6 7 8 9 10 11 12 3 14 15 16 2 18 19 20 21 22 23 24 25 26 27 28 29 30 31	13 14 15 16 17 18 19 20	13 14 15 16 17 18 19 20 21 22 23 24 25 26 27 28 29 30 31	10 11 12 13 14 15 16 17 18 19 20 21 22 23 24 25 26 27 28 29 30
MAY	JUNE	JULY	AUGUST
S M T W T F S 1 2 3 4 5 6 7 8 9 10 11 12 13 14 15 16 17 8 19 20 21 22 23 24 25 26 27 28 29 30 31	S M T W T F S 1 2 3 4 5 6 7 8 9 10 11 12 13 14 5 16 17 18 19 30 21 22 23 24 25 26 27 28 29 30	3 X 5 6 7 8 9 10 11 12 13 14 15 16	1 2 3 4 5 6
SEPTEMBER	OCTOBER	NOVEMBER	DECEMBER
S M T W T F S 1 2 3 4 X 6 7 8 9 10 11 12 13 14 15 16 17 18 19 20 21 22 23 24 25 26 27 28 29 30	S M T W T F S 1 1 2 3 4 5 6 7 8 9 W 11 12 13 14 15 16 17 18 19 20 21 22 23 24 25 26 27 28 29 30 31	S M T W T F S 1 2 3 4 5 6 7 8 9 10 X 12 13 14 15 16 12 18 19 20 21 22 23 24 25 26 27 28 29 30	S M T W T F S 1 2 3 4 5 6 7 8 9 10 11 12 13 14 15 16 17 18 19 20 21 22 23 24 25 26 27 28 29 30 31

Information: Board meeting dates scheduled.

<sup>&</sup>quot;X" = holiday

<sup>&</sup>quot;----" = conflicts such as AASHTO/WASHTO/TRB conferences (or Board/Director conflicts)

### IDAHO TRANSPORTATION BOARD

### RESOLUTION FOR CONSENT ITEMS

Pages 20 - 40

RES. NO. WHEREAS, consent calendar items are to be routine, non-controversial, self-ITB22-58 explanatory items that can be approved in one motion; and

WHEREAS, Idaho Transportation Board members have the prerogative to remove items from the consent calendar for questions or discussion.

*NOW THEREFORE BE IT RESOLVED*, that the Board approves the FY23 Rail-Highway Crossing Program spending plan, consultant agreements, contract award, and contracts to reject.



ITD 2210 (Rev. 10-13)

Consent Item 🖂	Information Item	Amount of Presentation Time Needed

Presenter's Name	Presenter's Title	Initials	Reviewed By
Scott Luekenga	Planning & Development Manager	sl	LSS
Preparer's Name	Preparer's Title	Initials	
Barbara Waite	Railroad/Utility Manager	bw	

#### **Subject**

FY2023 Rail-Highway Crossing Program Spending Plan for Leading Idaho "One-Time" Funds							
Key Number	Key Number District Route Number						

#### **Background Information**

As part of Leading Idaho, \$8 Million of FY23 ST funds is available to be used for rail-highway crossing improvement projects.

The purpose of this Board item is to recommend projects for advancements and additions to FY2023 of the draft FY23-29 Program.

It is proposed that the Board approve in the table below: 1. Advance projects from noted program years to FY2023, 2. Increase project budgets, and 3. Addition of six new projects.

Proposed actions/ projects are in accordance with Board and Administration policies 4085 and 5085, Rail-Highway Crossing Program.

Key No.	Dist	RR Co.	Project Name	Advance \$ (1,000)	Additional \$ (1,000)	Current Program Year
20621	1	UP	Elmira Rd, Sandpoint, #662656Y	300	200	2027
22035	1	UP	Atlas Rd, Hayden, DOT#662629C	300	200	2027
ORN 23828	1	UP	Iron Horse Rd, Eastport, #662561R		400	2023
NEW	1	STMA	N 10 <sup>th</sup> St, St. Maries, #396298J		200	NEW
23378	3	UP	Cherry Lane, Nampa, #818670F	350	200	2027
23379	3	UP	Karcher Rd, Nampa, #818662N	350	200	2027
23020	3	INPR	W 1 <sup>st</sup> St, Fruitland #819917L		100	2024
			(Consultant Design Contract)			
NEW	3	UP	Deb Lane Closure, Wilder, #819307D		450	NEW
23371	4	EIRR	SH24, Acequia, #819025M	525	175	2026
NEW	4	EIRR	Hankins Rd/N3200E, nr Twin Falls, #819146K		300	NEW
NEW	4	EIRR	N 3400 E, Kimberly, #819143P		500	NEW
23382	4	UP	S 1800 E, Gooding, #812937Y	150	100	2028
NEW	5	UP	New Day Pkwy, Chubbuck, #811540K		1,000	NEW
NEW	5	UP	Chubbuck Rd, Chubbuck, #811539R		850	NEW
23370	6	EIRR	US26, Near Iona Rd, #812104A	400	150	2026



ITD 2210 (Rev. 10-13)

OPTATION DEPART						
23369	6	UP	US20B & Birch St O'height Detection	400	200	2024
			Subtotals	\$2,775	\$5,225	
			Grand Total		\$8,000	
immedia Bannock	te use Trans	of the a sportatio	cts to the Draft FY2023-2029 Idaho Transp vailable funding. The Community Planning n Planning Organization both will be updated s to reflect modifications, as appropriate.	g Association	of Southwes	t Idaho and
	l of ad	ditions, a	advancements and increases to the Rail-H Idaho Transportation Investment Program		sing Program	for FY2023
Board A		☐ Def	erred			
Othe	-					

Page 2 of 2 21



ITD 2210 (Rev. 10-13)

ORTATION DEPO							
Meeting Date Sep	otember 22, 2022						
Consent Item ⊠	Information Item		Amount of Presentation Time Needed				
Presenter's Name			Presenter's Title		Initials	Reviewe	d By
Monica Crider, P.E	:		State Design Engineer		MC	МС	
Preparer's Name	••		Preparer's Title		Initials	LSS	3
Holly McClure			Contracts Officer		НМ		
,					1	]	
Subject							
REQUEST TO API	PROVE CONSULTA	ANT A	GREEMENTS				
Key Number	District	Route	Number				
Director or anothe The purpose of th project.	1 delegates authorit er designee. Any ag is Board item is to r	reeme	oprove routine engineering agents larger than this amount met approval for agreements lar	nust be a ger than	pproved by \$1M on th	y the Boai e same	
service in phases after additional inf Inspection service inspector. In all ca	allowing for greater formation is obtaine es one single agreer	flexib d. In o ment o nt over	nstances, the original intent is bility of the Department, limited other cases, such as for Const over \$1M may be issued allow \$500,000 is awarded through ed firms.	d liability truction E ving for c	, and bette Engineering continuity o	r design g and f the	
Recommendation	S						
Approve: (see attack	ched sheet for addit	tional	detail)				
<ul> <li>approximat</li> <li>KN 20053 -</li> <li>KN 22692 -</li> <li>(District 5) -</li> <li>KN 23354 -</li> <li>services of</li> <li>KN 23353-</li> </ul>	ely \$3.5M - US-20, Chester to - I-15, US-26 IC NB - for design service - SH-8, Moscow to approximately \$1.9	Ashto L & SI s of ap Troy F M orth an	To Timber Way (District 4) – for (District 6) – for design sends and KN 22693 – I-15, UPF opproximately \$10.6M PEL Study (District 2) – for pland Moscow Alt Route (District tely \$3.75M	vices of a RR Bridg	approximat e St NBL & nd environn	tely \$2.6M & SBL mental	1
Board Action							
Approved	Deferred						
☐ Other							
I — ~							

Page 1 of 1 22



Idaho Transportation Department

ITD 0500 (Rev. 07-17) itd.idaho.gov

**DATE:** September 1, 2022 **Program Number(s)**A020(053)

TO: Monica Crider, PE Key Number(s)20053

State Design Engineer

FROM: Jason Minzghor, PE Jason Digitally signed by lason Minzghor, PE Jason Minzghor, PE

D6 District Engineer Minzghor Date: 2022.09.01 Ashton, Fremont Co

**RE:** Reguest to Increase Professional Services Agreement Amount Over \$1,000,000 for

Hydraulic Design Services by WHPacific.

The KN 20053, Chester to Ashton project will improve safety and capacity from MP 350 to MP 360 on US-20. There have been several fatalities on this section of US-20 corridor and the main line of the highway is beyond its life cycle. District 6 is currently performing an Environmental Assessment to support the reconstruction of US-20 and to increase safety and capacity on the US-20 corridor by constructing a four-lane access controlled divided highway and adding two interchanges. The agreement was awarded to WHPacific through an individual project solicitation in 2018.

District 6 has narrowed alternatives down to a preferred option. District 6 has been coordinating with the local canal district to realign the canal to reduce the cost of the proposed bridge. The District will need to have the consultant complete additional hydraulic analysis and design with a negotiated cost of \$130K. The project currently has \$1.45M in available obligated (PC) funds and will add \$130K.

The purpose of this board item is to request Board approval to increase the existing consultant services agreement with WHPacific from an amount of \$2.47M to an approximate amount of \$2.6M for additional hydraulic analysis and design.



Idaho Transportation Department

ITD 0500 (Rev. 07-17) itd.idaho.gov

**DATE:** August 31, 2022 **Program Number(s)** A022(692) & A022(693)

TO: Monica Crider, PE **Key Number(s)** 22692 & 22693

State Design Engineer

12:02:40 -06'00'

FROM: Todd Hubbard, PE Program ID, County, Etc. I-15, US-26 IC NBL &

SBL, Blackfoot & I-15, UPRR Bridge St NBL & District 5 Engineer

Digitally signed by Todd SBL, Blackfoot Date: 2022.09.01 Hubbard

RE: Request to exceed professional services agreement amount of \$1,000,000 - David Evans

& Associates. Inc.

The purpose of these projects is to improve safety and capacity and replace aging structures near the end of their service life of the I-15. US-26 interchange in the city of Blackfoot in Bingham County.

Project development will include widening I-15 to 3 lanes each direction, reconfiguring the interchange, two new bridges over US-26, and two new bridges over UPRR and Bridge St. The agreement was awarded to DEA through the Request for Proposal for KN23346 in December, 2021. Phase I of the project will include concept development, environmental approvals, preliminary design, and value engineering. Phase II of the project will include final design and PS&E package.

The total negotiated agreement for Phase I is approximately \$4,520,000. The total estimated agreement amount for Phase II is approximately \$5,000,000. Engineer of record services is estimated at \$1,000,000.

The project currently has \$4,550,000 in the obligated PC budget for the Phase I work.

The purpose of this board item is to request approval to exceed the \$1,000,000 consultant services agreement amount to a total of \$10,600,000 in order to complete Phase I and Phase II design work and construction support for this project.



Idaho Transportation Department

ITD 0500 (Rev. 07-17) itd.idaho.gov

**DATE:** September 1, 2022 **Program Number(s)**A023(342)

TO: Monica Crider, PE Key Number(s)23342

State Design Engineer

FROM: Amy Schroeder, PE / School Program ID, County, Etc.SH-75, Timmerman to

Transportation Program Manager Timber Way, Blaine County

**RE:** Request to exceed professional services agreement amount of \$1,000,000 - Design by

**AECOM** 

The purpose of this project is to widen SH-75 from Hailey north to East Fork Road, from Bellevue to Hailey, and intersection improvements at Gannett Road. The project will reconstruct and widen the roadway to two lanes in each direction with turn lanes where needed, from Bellevue to Hailey, and two lanes in each direction with a continuous center turn lane between Hailey and East Fork Road. The project will also include signalizing Ohio Gulch and will construct pedestrian improvements that include bus pull-outs and pedestrian underpasses.

The Board approved funding for the initial phases of work on various TECM projects in July 2021. The project was awarded to AECOM through a request for proposals in August of 2021. The initial agreements allowed fieldwork to proceed on an accelerated schedule last fall and has provided clarity on scope of work for these projects.

ITD, in conjunction with Mountain Ride Transportation Authority, was awarded a \$12.4 million RAISE Grant for public transportation improvements within the SH-75 corridor. Some of these improvements are outside of the SH-75 TECM project (KN 23342). However, ITD intends to include these improvements in the open house and public outreach materials to solicit input on the location and scope of the public transit options along with the roadway widening options.

Developing the options for the transit improvements will require additional scope and costs that will exceed the threshold previously approved by the Board.

This board item is to request approval to further exceed the \$3,000,000 limit previously approved by the Board by an additional \$500,000, for a total not to exceed amount of \$3.5 million.

Additional funding to cover the agreement cost is being obtained through the TECM program.



Idaho Transportation Department

ITD 0500 (Rev. 07-17) itd.idaho.gov

**DATE:** September 1, 2022 **Program Number(s)** A023(353)

TO: Monica Crider, PE Monica Crider General Monica Crider (Sept. Monica Crider) Key Number(s) 23353

State Design Engineer

FROM: Doral J. Hoff, PE Doral J. Hoff, PE Program ID, County, Etc. MOSCOW NORTH

District 2 Engineer

AND MOSCOW ALT ROUTE PEL; Latah County

**RE:** Request to exceed professional services agreement amount of \$1,000,000 - Planning and

**Environmental Services by Horrocks Engineers** 

The purpose of this project is to perform a Planning and Environmental Linkage (PEL) Study for US-95 from Moscow North to the Benewah Line. In addition to the Moscow North work an additional PEL study is being performed to evaluate a Moscow Alternate Route Project in Latah County. These PEL studies are structured to identify and recommend refined transportation solutions that can be brought forward for project level engineering, design and federal approval in accordance with the National Environmental Policy Act (NEPA) requirements. This study will involve a comprehensive review of previous transportation planning actions and determinations, update current environmental, social and economic conditions in the study area, and conduct additional stakeholder and public outreach.

Horrocks Engineers was selected through the Request for Proposals process in January of 2022. A Scope of Work and negotiated agreement have not been finalized for this work.

This board item is to request approval to exceed \$1.0 M for professional services on this project and up to \$3.75M to cover the full study costs. Currently, \$4M is scheduled and obligated for these services.



Idaho Transportation Department

ITD 0500 (Rev. 07-17) itd.idaho.gov

**DATE:** September 1, 2022 **Program Number(s)** A023(354)

TO: Monica Crider, PE Monica Crider Delical Crider Delical State Delical State

State Design Engineer

FROM: Doral J. Hoff, PE Doral J. Hoff, PE Doral J. Hoff, PE Transplation Despiration Despi

District 2 Engineer PEL Study

**RE:** Request to exceed professional services agreement amount of \$1,000,000 - Planning and

Environmental Services by Kimley-Horn & Associates

The purpose of this project is to perform a Planning and Environmental Linkage (PEL) Study for SH-8 from Moscow to Troy to recommend refined transportation solutions that can be brought forward for project level engineering design and federal approval in accordance with the National Environmental Policy Act (NEPA) requirements. This study will involve a comprehensive review of previous transportation planning actions and determinations, update current environmental, social and economic conditions in the study area, and conduct additional stakeholder and public outreach

Kimley-Horn & Associates was selected through the Request for Proposals process in December of 2021. The negotiated agreement totals \$1,866,168.

This board item is to request approval to exceed \$1.0 M for professional services on this project and up to \$1.9M to cover the full study costs. Currently, \$2M is scheduled and obligated for these services.



ITD 2210 (Rev. 10-13)

OF ATION DESIGNATION DESIGNATI									
Meeting Date Se	ptember :	22, 2022							
Consent Item ⊠	Inforr	mation Item	]	Amount of Pro	esentatior	า Time N	leeded	t	
Presenter's Name	- <u> </u>		Prese	enter's Title			Initials		Reviewed
Blake Rindlisbach	er, P.E.		Trans	sportation Engineering	g Division Adr	ministrator	BF		LSS
Preparer's Name			Prepa	arer's Title			Initials		
Monica Crider, P.	E.		State	Design Engineer			MC	)	
Subject									
Board Approval o	f Contrac	t for Award							
Key Number	District		oute Numbe	er					
Background Info	rmation								
The following table those requiring Boa		al to award and	Board app	proval to reject.		r by juris	sdiction	, along	, with
		Year to Date	Bid Summ	nary 10/01/22 to 0	08/31/22				
	Cor	ntracts Bid	Board	Contracts Requiring  Board Approval to  Award  Contracts Requiring  Board Approval to  Rejection		-	val to		
	ITD Local		ITD	Local	ITD Loc		al		
	76	18	15	9	7	1			
ACTION In accordance with be estimate by more the The following table Report.	nan ten per	rcent (10%) but	are recon	mmended for awa	ard with bo	ard appro	oval.	-	
•	Co	ntract requiring E		roval to Award -Ju 22 to 08/31/22	stification r	eceived			
ı	<u> </u>	ITD			Local				
		1			0				
1									
Recommendatio					-				
Recommendation In accordance was recommended for	ith board	•		nstruction con	tract on	the atta	ched	report	are
In accordance w	ith board	•		nstruction con	tract on	the atta	iched	report	: are
In accordance w recommended for	ith board	ith board appro		nstruction con	tract on	the atta	nched	report	t are
In accordance w recommended for Board Action	rith board award wi	ith board appro		nstruction con	tract on	the atta	iched	report	are

### Monthly Status Report to the Board

### CONTRACT(S) FOR BOARD APPROVAL

District	Key No.	Route	Opening Date	No. of Bids	Eng. Est.	Low Bid	Net +/-
						•	
4	20675	I-84	8/16/2022	3	\$16,238,201.70	\$19,742,109.63	\$3,503,907.93
I-84, Kimb	perly IC (SH-50						122%
Contracto	r: Wadsworth	Brothers (	Const. Co. Inc.		State		

IDAHO FINANCED PROJECT I-84, KIMBERLY IC (SH-50) Jerome County Key No. 20675

DESCRIPTION: The work on this project consists of removing the existing interchange bridge and construction of a new interchange bridge over I-84 including abutments, piers, deck, foundations or piles, railings, MSE wall, ramps, sidewalk, signing, drainage, and revegetation of the disturbed areas

#### **BIDDERS**:

WADSWORTH BROTHERS CONSTRUCTION COMPANY, INC. \$19,742,109.63 DRAPER, UT

KNIFE RIVER CORPORATION - MOUNTAIN WEST \$19,922,253.00 BOISE, ID

RALPH L. WADSWORTH CONST. CO., LLC

\$21,791,706.10

**3** BIDS ACCEPTED

DRAPER, UT

ENGINEER'S ESTIMATE - \$16,238,201.70

LOW BID - 122% Percent of the Engineer's Estimate

NET +/- OF EE \$3,503,907.93

(AWARD)

(REJECT)

(REQUIRES BOARD APPROVAL)

Approval to award or reject this project is based on Bid Review and Evaluation.

Attached is the justification for Award or Rejection of the Bid. Highway Design concurs with the recommendation.

Blake Rindlisbacher, P.E., ITD Chief Engineer

Digitally signed by Blake Rindlisbacher, P.E., ITD Chief Engineer Date: 2022.08.24 17:22:05 -06'00'

*Monica Crider, P.E.*State Design Engineer



Idaho Transportation Department

**DATE**: 8/24/2022 **Program Number(s)**A20(675)

**TO:** Monica Crider, P.E. State Design Engineer

Monica Crider Date: 2022.09.12 10:18:49
-06'00'

Key Number(s)20675

FROM: Jesse Barrus, P.E.

D4 District Engineer

Digitally signed by Jesse Barrus
Date: 2022.09.12
08:17:25 -06'00'

Program ID, County, Etc.I-84 KIMBERLY IC

(SH-50), Jerome

**RE:** Justification for Award of Bid

On August 23, 2022 bids were opened for the above referenced project. The accepted lowest bid, \$19,742,109.63 was 22% higher than the Engineer's Estimate of \$16,238,201.70.

The Engineer's Estimate (EE) was based on recent pricing for similar projects. The most significant differences between the EE and the low bid are shown in the table below. These items constitute approximately 9% of all the bid items on the project:

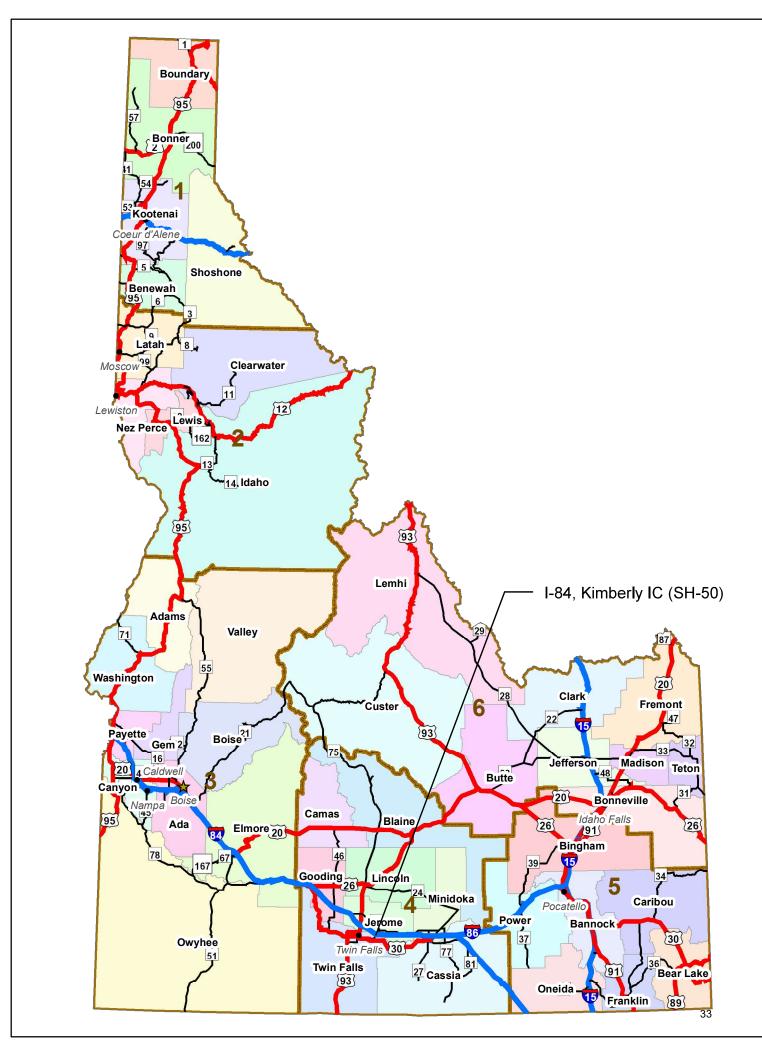
Item	Description	Quantity	Estimated Price	Bid Price	\$ Difference
203-020A	Removal of Bridge – Full (Multi-Span)	1 EA	\$ 217,632.00	\$ 509,405.04	\$ 291,773.04
205-030A	Borrow (T)	6,500 CY	\$ 123,500.00	\$ 284,050.00	\$ 160,550.00
205-060A	Water for Dust Abatement	2,955 MG	\$ 38,415.00	\$ 134,157.00	\$ 95,742.00
405-410A	Superpave HMA Pavement Class SP-T (SP-5)	2,000 TON	\$ 280,000.00	\$ 347,360.00	\$67,360.00
405-455A	Superpave HMA Pavement Including Asphalt & Additives Class SP-5	11,925 TON	\$ 1,490,625.00	\$ 1,945,683.00	\$ 455,058.00
504-040B	Combination Pedestrian/Bicycle & Traffic Railing (W/Protective Fence)	504.5 FT	\$ 201,800.00	\$ 312,421.72	\$ 110,621.72
505-045A	Provide & Drive Steel H Pile (14 x 117)	1,958 FT	\$ 225,170.00	\$ 343,785.64	\$ 118,615.64
586-005A	Utility Conduit	1 LS	\$ 50,000.00	\$ 141,815.86	\$ 91,815.86
616-031A	Overhead Cantilever Sign Structure	1 EA	\$ 85,000.00	\$ 194,129.21	\$ 109,129.21
616-031B	Overhead Cantilever Sign Structure	1 EA	\$ 85,000.00	\$ 185,706.72	\$ 100,706.72
619-010A	Illumination TY 2	1 LS	\$ 300,000.00	\$ 392,039.78	\$ 92,039.78
656-005A	Traf Signal Installation (SH-50 and I-84 EB Ramps)	1 LS	\$ 350,000.00	\$ 498,936.56	\$ 148,936.56

656-005B	Traf Signal Installation (SH-50 and I-84 WB Ramps)	1LS	\$ 350,000.00	\$ 492,156.99	\$ 142,156.99
S501-17A	MSE Retaining Wall	7,477 SF	\$ 635,545.00	\$ 893,651.04	\$ 258,106.04
Total	\$ 2,242,611.56				
% of Differe	64%				

The District believes that market conditions, associated material price escalations, and material availability in the region contributed to these increased bid prices. Mobilization exceeded the EE by a significant amount but was appropriate in relation to the total bid price. Asphalt items 405-410A and 405-455A totaled \$522,418.00 above the EE due to the oil price escalation seen in recent months. Seven items on the list above (504-040B, 505-045A616-031A, 616-031B, 619-010A, 656-005A, and 656-005B) have significant amounts of steel associated with them. In total, they resulted in \$822,206.62 more than the EE due to the recent escalation in steel prices. The recent increases in asphalt and steel prices were thought to have been accounted for in the EE, however the existing market conditions appear to be changing at a greater rate. This made the recent pricing used to establish the estimate for these items less applicable. Item 203-020A Removal of Bridge – Full (Multi-Span) is often difficult to estimate because of its nature.

Even though the bid prices are not what was expected, the District believes that rejecting the bid will result in higher bid prices due to inflation and material availability. Delays to re-advertisement may also result in a shortened window for the contractor to obtain materials and prepare submittals required prior to the start of work which would increase bid prices.

The additional \$3,503,907.93 will come from statewide balancing. Based on the reasoning above, the District does not believe that re-advertisement will result in a lower estimate. The District recommends awarding this project.





ITD 2210 (Rev. 10-13)

ATION US									
Meeting Date Se	ptember 2	22, 2022							
Consent Item 🛚	Inforn	nation Item 🗌	]	Amount of Pro	esentatio	n Time N	Neede	d	
Presenter's Name			Pr	esenter's Title			Initials		Reviewed By
Blake Rindlisbach	er, P.E.		Tra	Transportation Engineering Division Administrator					LSS
Preparer's Name			Pr	eparer's Title			Initials		
Monica Crider, P.I	E.		Sta	ate Design Engineer			MC	2	
Subject			l				ı		
Board Approval of	Contract	s for Rejection	า						
Key Number	District		ute Num	nber					
Background Info	rmation								
INFORMATION The following table those requiring Boa		l to award and	Board	approval to reject.	•	ar by juris	sdiction	ո, alon։	g with
		Year to Date	Bid Sun	nmary 10/01/22 to 0	8/31/22				
	Con	tracts Bid		Contracts Requiring Board Approval to Award Contracts Req Board Approv Reject		-	_		
	ITD	Local	ITD	Local	ITD	Loca	al		
	76	18	5	9	7	1			
ACTION In accordance with engineer's estimate The following table Report.	by more the	nan ten percent	t (10%)	but are recommen	ded for re	ject with I	board a	approva	al.
T toporti	Con	tracts requiring	Board A	Approval to Reject -Ju	ustification	received			
			08/0	1/22 to 08/31/22					
		ITD		l	_ocal				
		2			0				
Recommendation									
In accordance w are recommende					tracts or	n the at	tached	repo	ort
<b>Board Action</b>									
Approved	Deferred	d							
☐ Other									

### Monthly Status Report to the Board

### CONTRACT(S) FOR BOARD REJECTION

District	Key No.	Route	Opening Date	No. of Bids	Eng. Est.	Low Bid	Net +/-
			-				
	23270/						
	23455						
3	/23457	I-84	8/2/2022	1	\$584,642.00	\$892,293.58	\$307,651.58
I-84, Gall	oway Road	Repair, I-8	4 Robinson & I-84	1 Orchard			153%
Contracto	or: Concrete	e Placing C	o. Inc		State		

District	Key No.	Route	Opening Date	No. of Bids	Eng. Est.	Low Bid	Net +/-
	-						
	22486						
5	SIA	SH-34	7/26/2022	1	\$871,020.27	\$1,099,999.99	\$228,979.72
FY23 SH-3	4 D5 Guard	drail Replac	ement				126%
Contracto	r: Knife Riv	er Corpora	tion-Mountain We	est	State		

#### DATE OF BID OPENING - AUGUST 2, 2022

IDAHO FINANCED PROJECT
I-84 GALLOWAY RD REPAIR, I-84 ROBINSON & I-184 ORCHARD
Canyon County
Key No. 23270, 23455 & 23457

DESCRIPTION: The work on this project consists of bridge repair on I-84 MP 21.71, Galloway Rd Underpass, Robinson RD Overpass & Orchard Rd Overpass

**BIDDERS**:

CONCRETE PLACING CO., INC.

\$892,293.58

BOISE, ID

1 BIDS ACCEPTED

ENGINEER'S ESTIMATE - \$584,642.00

LOW BID - 153% Percent of the Engineer's Estimate

NET +/- OF EE \$307,651.58

(AWARD)

(REJECT)

(REQUIRES BOARD APPROVAL)

Approval to award or reject this project is based on Bid Review and Evaluation.

Attached is the justification for Award or Rejection of the Bid. Highway Design concurs with the recommendation.

Monica Crider Digitally signed by Monica Crider Date: 2022.08.05 15:08:56 -06'00'

*Monica Crider, P.E.*State Design Engineer



### **Department Memorandum**

Idaho Transportation Department

ITD 0500 (Rev. 07-17) itd.idaho.gov

**DATE:** August 12, 2022 **Program Number(s):** A023(270)

TO: CAU, Monica Crider

**Key Number(s):** 23270

FROM: Caleb Lakey, PE

D3 Engineer

Program ID, County, Etc.: Galloway, Robinson,

and Orchard O-Passes

J. Caleb Lakey Could be Lakey Scale Lakey State Lakey State Lakey Lakey

Monica

RE: KN 23270 Bid Rejection

Bids for the referenced project were opened August 2, 2022. The Department received one bid that exceeded the Engineer's Estimate at approximately 166%. Based upon analysis of the bid in conjunction with seasonal work constraints, the District recommends that bid be rejected.

The referenced project consists of bridge repairs in Canyon and Ada Counties at three separate overpasses. Work in each location is similar; however, unique in scale and combination of planned repairs. Analysis of bid unit rates compared to the Engineer's Estimate rates indicate that while the Department attempted to estimate economy of scale and inflation increases, bid rates drastically exceeded anticipated rates. Bid unit rates exceeded estimated rates by 68% to as much as 505%.

Bid, award, and the start of construction of this project was structured such that work could have begun and been completed at the conclusion of the 2022 construction season. This represented a very tight time frame where the successful bidder would have been required to be very proactive and responsive in the execution of the contract. Rejecting the bid and reconfiguring the schedule constraints will allow a portion of the work to be performed over the winter. The remaining work can be performed later in the 2023 season as night time temperatures allow. It is anticipated that this action will eliminate the risk associated with completing work this season which will be reflected in a reduction in bid unit prices. This will also allow the work to be performed after the fall harvest season, reducing impacts to local farmers. The delay in the needed repairs is operationally acceptable to the District.

Additionally, as initially envisioned completion of work this would have mandated that the successful contractor perform work tasks in parallel. Reconfiguring schedule constraints will all work to be performed in series rather than parallel. The District also anticipates that this will reduce bid unit rates.

### DATE OF BID OPENING – JULY 26, 2022

IDAHO STATE FINANCED PROJECT FY23 SH-34 D5 Guardrail Replacement Franklin County Key No. 22486

DESCRIPTION: The work on this project consists of replacing the guardrail on SH-34 MP 23.5 to MP 26.3

BIDDERS: KNIFE RIVER CORPORATION – MOUNTAIN WEST BOISE, ID

\$1,099,999.99

1 BID ACCEPTED

BUDGET - \$871,020.27

NET +/- OF EE \$228,979.72

LOW BID – 126 Percent of the Budget

(AWARD)

(REJECT)

(REQUIRES BOARD APPROVAL)

Approval to award or reject this project is based on Bid Review and Evaluation.

Attached is the justification for Award or Rejection of the Bid. Highway Design concurs with the recommendation.

Monica Crider Digitally signed by Monica Crider Date: 2022.07.26 16:51:14 -06'00'

*Monica Crider, P.E.*State Design Engineer



### **IDAHO TRANSPORTATION DEPARTMENT**

5151 South 5<sup>th</sup> Ave. • Pocatello, ID 83204-2202 (208) 239-3300 • itd.idaho.gov

**Date:** August 24, 2022 **Project No.:** A022(486)

**To:** Monica Crider, P.E. **Key No.:** 22486

State Design Engineer

From: Todd Hubbard Project Name: FY23 D5 Guardrail Replacement,

SH-34, Franklin CO **D5** District Engineer

Todd Hubbard Digitally signed by Todd Hubbard Date: 2022.08.29 11:07:43 -06'00' **RE:** Rejection of Bid

Bids were opened for KN22486 FY23 D5 Guardrail Replacement project on July 26, 2022. One (1) bid was from Knife River Corporation - Mountain West at \$1,099,999.99. This bid was 126% higher than the Engineer's Estimate of \$871,020.27.

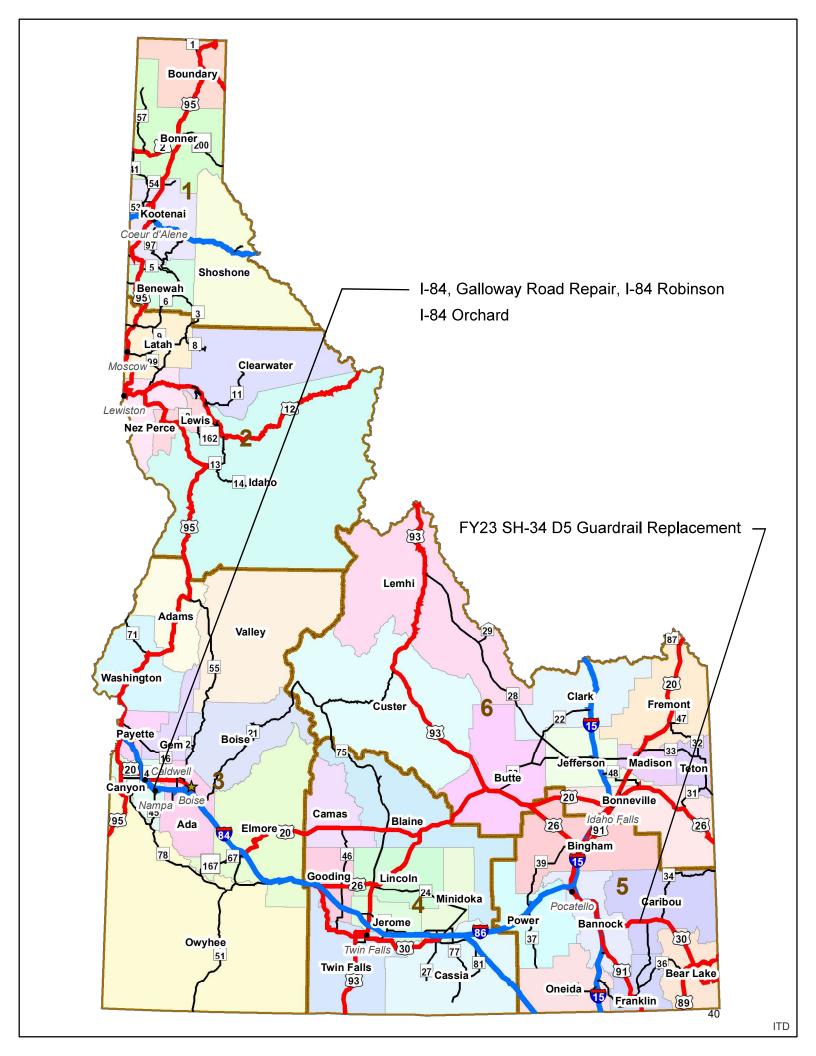
The Engineer's Estimate was based on recent pricing for similar projects with similar quantities. The most significant differences between the Engineer's Estimate and the low bid are summarized in the table below:

Item	Description	Quantity	Estimated Price	Bid Price	\$ Difference
205-045A	GRANULAR BORROW	955 Ton	\$33,425.00	\$84,995.00	\$51,570.00
205-100A	GUARDRAIL TERMINAL GRADING	12 Each	\$14,400.00	\$66,000.00	\$51,600.00
303-022A	¾" AGGR TY B FOR BASE	410 Ton	\$16,400.00	\$66,010.00	\$49,610.00
405-420A	SUPERPAVE HMA PAV CL SP-2	445 Ton	\$77,875.00	\$111,250.00	\$33,375.00
S904-05A	SP TEMPORARY TRAFFIC CONTROL DESIGN AND OPERATIONS	1 LS	\$75,000.00	\$110,000.00	\$35,000.00
Total:					\$221,155.00
% Differen	ce from Engineer's Estimate (\$228,979.99):		_		97%

The bid prices likely reflect the work window at the end of the busy 2022 construction season and unusually elevated oil prices.

District 5 wishes to reject the bid and rebid the project for construction in Spring of 2023. Moving construction to the beginning of the 2023 season may allow for more schedule flexibility for additional contractors to bid on the project. Additionally, oil prices are predicted to decrease in the upcoming months.

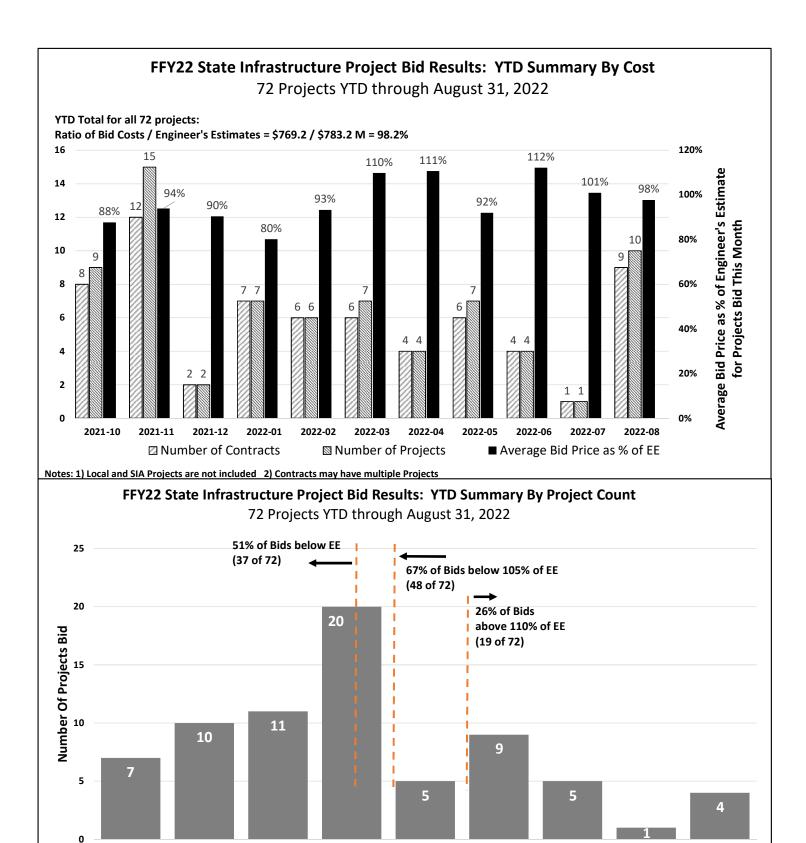
It is recommended that the bid for the SH-34, FY23 D5 Guardrail Replacement, Franklin CO project be rejected. The project will be re-advertised in the spring of 2023.





ITD 2210 (Rev. 10-13)

TATION DESIGN								
Meeting Date Se	eptember 2	2, 2022						
Consent Item	Inform	ation Item 🛭		Amount of Pr	esentatio	n Time N	leeded	
Presenter's Name			Prese	enter's Title			Initials	Reviewed B
Blake Rindlisback	ner, P.E.		Transp	portation Engineerir	ng Division Ad	dministrator	BR	LSS
Preparer's Name	,		-	rer's Title			Initials	1
Monica Crider, P	.E.		State I	Design Engineer			MC	
·								
Subject								
Contract Awards	and Advert	isements						
Key Number	District	R	Route Number	r				
Background Info	ormation							
The following table those requiring Boath The attached chart of Contract Count.  NOTE: The table below should be some contract.	ard approval only shows ows year to	to award and the ITD State date summar	d Board app e Infrastruct ries for both	oroval to reject. cure <u>Projects</u> list n ITD and Local	ted by Sur	nmary of (	Cost and S	Summary tracts and the
		Year to Date	Bid Summa	ry 10/01/22 to 0	8/31/22			
	Con	tracts Bid	Board	cts Requiring Approval to Award	Board	cts Requiri Approval t Reject	_	
	ITD	Local	ITD	Local	ITD	Loca	I	
	76	18	15	9	7	1		
RECENT ACTION In accordance with the attached report The following table Agenda Report.	board polic :. e summariz	es the Contra	acts award	·	o Board a	action) sir	nce the las	
					_			
	ITD				Local			
	ITD 10				Local 1			7
FUTURE ACTION: The Current Adver	10 <b>S</b>	port is attache	ed.					<u>]</u> 
	10 <u>S</u> tisement Re	port is attache	ed.					
The Current Adver	10 <u>S</u> tisement Re	port is attache	ed.					<u></u>
The Current Adver	10 <u>S</u> tisement Re	port is attache	ed.					<u></u>
The Current Adver  Recommendation  For Information C	10 <u>S</u> tisement Re		ed.					



95 - 105%

Bid Price as a % of Engineer's Estimate

106 - 110%

111 - 120%

121 - 130%

< 75%

Note: Local and SIA Projects are not included

75 - 84%

> 150 %

141 - 150%

### Monthly Status Report to the Board

CONTRACT(S) ACCEPTED BY STAFF SINCE LAST BOARD MEETING

District	Key No.	Route	Opening Date	No. of Bids	Eng. Est.	Low Bid	Net +/-
							% of EE
2	21888	US-95	8/2/2022	8	\$5,527,429.00	\$3,084,200.00	(\$2,443,229.00)
US-95, Wh	itebird Creek Br	idge Repair					56%
Contractor	: Royal Bridge Ir	ıc.			Federal		

District	Key No.	Route	Opening Date	No. of Bids	Eng. Est.	Low Bid	Net +/-
							% of EE
5	23564	US-91	8/2/2022	2	\$601,101.60	\$433,000.00	(\$168,101.60)
US-91, City	y of Preston Sea	l Coat					72%
Contracto	r: Knife River Co	rporation-Mou	ntain West		State		

District	Key No.	Route	Opening Date	No. of Bids	Eng. Est.	Low Bid	Net +/-
						-	% of EE
2	20704/20391	US-12	8/2/2022	2	\$18,051,790.49	\$18,210,000.00	\$158,209.51
US-12, Ord	ofino to Greer						101%
Contracto	r: Knife River Co	rporation-Mour	ntain West		State		

District	Key No.	Route	Opening Date	No. of Bids	Eng. Est.	Low Bid	Net +/-
							% of EE
2	23356	SH-64	8/2/2022	2	\$3,363,678.00	\$3,116,425.00	(\$247,253.00)
FY23 D2 N	on Commerce F	Pavement Resto	ration				93%
Contracto	: Poe Asphalt P	aving Inc.			State		

District	Key No.	Route	Opening Date	No. of Bids	Eng. Est.	Low Bid	Net +/-
							% of EE
LHTAC(1) Slaughter I	<b>18813</b> House Bridge	OFF SYS	8/2/2022	4	\$1,941,783.00	\$1,759,727.10	(\$182,055.90) 91%
Contractor	: Selland Const	ruction Inc.			Federal		

District	Key No.	Route	Opening Date	No. of Bids	Eng. Est.	Low Bid	Net +/-
							% of EE
5	22544	I-86	8/9/2022	1	\$18,858,123.60	\$16,376,759.05	(\$2,481,364.55)
I-86, UPRR	Bridge, Pocate	llo					87%
Contractor	r: Ralph L. Wads	sworth Const. C	O. LLC		State		

District	Key No.	Route	Opening Date	No. of Bids	Eng. Est.	Low Bid	Net +/-
						•	% of EE
4	22709	US-93	8/9/2022	1	\$992,577.00	\$823,914.00	(\$168,663.00)
D4 Lumina	ire Repair						83%
Contracto	r: Electric One V	Vest			State		

District	Key No.	Route	Opening Date	No. of Bids	Eng. Est.	High Bid	Net +/-
					FPVQ		% of EE
5	22488 SIA	I-86	8/9/2022	2	58,015.27 FT	51,003 FT	(7012.27 FT)
I-86, FY 22	Fence Improve	ments					88%
Contracto	ractor: All Rail Construction LLC State						

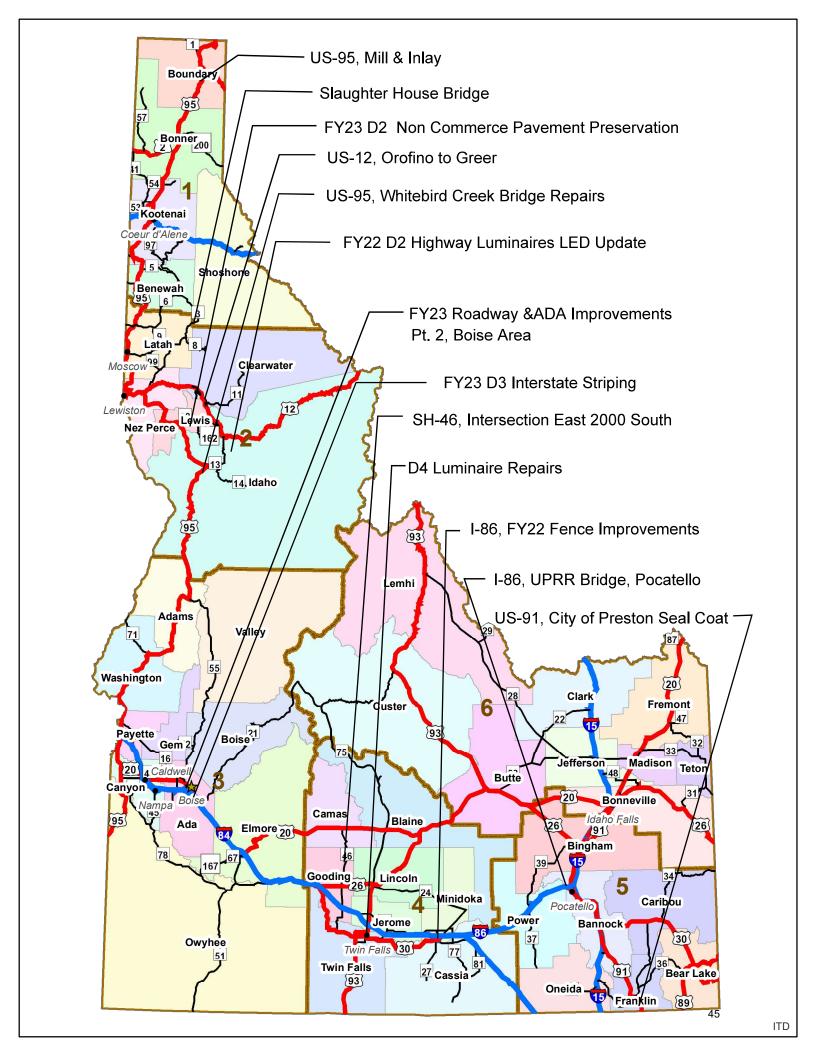
District	Key No.	Route	Opening Date	No. of Bids	Eng. Est.	Low Bid	Net +/-
	-						% of EE
3	23708 SIA	I-84, I-184	8/16/2022	1	\$485,218.50	\$623,963.52	\$138,744.62
FY23 D3 Ir	FY23 D3 Interstate Striping *Bid was Deemed Irregular*						129%
Contracto	r: Interstate C	ompanies LLC			State		

District	Key No.	Route	Opening Date	No. of Bids	Eng. Est.	High Bid	Net +/-
					FPVQ		% of EE
1	23234 SIA	US-95	8/16/2022	2	10,015 SY	9,259 SY	(759 SY)
US-95, Mil	ll and Inlay						92%
Contracto	r: Interstate Cor						

District	Key No.	Route	Opening Date	No. of Bids	Eng. Est.	Low Bid	Net +/-
							% of EE
2	22787 SIA	Various	8/16/2022	1	\$171,400.00	\$161,335.00	(\$10,065.00)
FY22 D2 H	FY22 D2 Highway Luminaires LED Update						
Contractor: Johnson Electrical Contracting State							

District	Key No.	Route	Opening Date	No. of Bids	Eng. Est.	Low Bid	Net +/-
							% of EE
4	22456	SH-46	8/23/2022	1	\$924,216.20	\$1,012,132.03	\$87,915.83
SH-46 Inte	SH-46 Intersection East 2000 South						
Contractor: Summit Construction LLC Federal							

District	Key No.	Route	Opening Date	No. of Bids	Eng. Est.	Low Bid	Net +/-
				-			% of EE
ACHD	19993	OFF SYS	8/30/2022	3	\$1,490,023.14	\$1,388,591.04	(\$101,432.10)
FY23 Road	FY23 Roadway & ADA Improvements, Pt. 2, Boise Area						
Contractor: Central Paving Company Inc. Federal							



### Monthly Contract Advertisement As of 08-31-2022

\$1,00 District 5 -15, FY23 D5	23471 eek Landslide Mitigation 0,000.00 to \$2,500,000.00  Key No. 22489 SIA Fence Improvements ,000.00 to \$500,000.00	I-15 0 Route I-15	9/13/2022  Bid Opening Date 9/13/2022
\$1,00 District 5 -15, FY23 D5	Key No.  22489 SIA  Fence Improvements	Route	
District 5	Key No.  22489 SIA  Fence Improvements	Route	
5 -15, FY23 D5	22489 SIA Fence Improvements		
5 I-15, FY23 D5	22489 SIA Fence Improvements		
I-15, FY23 D5	Fence Improvements	I-15	9/13/2022
	•		0, -0, -0-2
\$250,	,000.00 to \$500,000.00		
District	Key No.	Route	Bid Opening Date
5	21892 SIA	US-91	9/13/2022
	FY22 D5 Wetlands Mitiga	tion	
\$250,	,000.00 to \$500,000.00		
District	Key No.	Route	Bid Opening Date
LHTAC(1)	22399	OFF SYS	9/20/2022
•	load Safety Improvements	5	
\$250,	,000.00 to \$500,000.00		
District	Key No.	Route	Bid Opening Date
LHTAC(1)	22397	OFF SYS	9/20/2022
•	rovements, Lakes Highwa	•	
\$1,00	0,000.00 to \$2,500,000.00	0	
District	Key No.	Route	Bid Opening Date
LHTAC(5)	22411	OFF SYS	9/27/2022
	Safety Improvements, Po	catello	
<u>\$250,</u>	,000.00 to \$500,000.00		
District	Key No.	Route	Bid Opening Date
5	22404	OFF SYS	10/4/2022

\$1,000,000.00 to \$2,500,000.00



ITD 2210 (Rev. 10-13)

Date	Sep	ember 22, 2022				
Consent Item		Information Item 🖂	Amount of Presentation Tim	e Needed		
Presenter's Name	9		Presenter's Title	Initials	1	Reviewed By
Monica Cride	r, P.E.		Contracting Services Engineer	MC		LSS
Preparer's Name			Preparer's Title	Initials	1	
Holly McClure	•		Contract's Officer	НМ		

### Subject

REPORT ON PROFESSIONAL SERVICES AGREEMENTS AND TERM AGREEMENT WORK TASKS								
Key Number	Key Number District Route Number							
N/A	N/A	N/A						

### **Background Information**

### For all of ITD:

Consultant Services processed thirty-four (34) new professional services agreements and work tasks totaling **\$8,335,167** and three (3) supplemental agreements to existing professional services agreements totaling **\$124,433** from July 25, 2022 through August 28, 2022.

### **New Professional Services Agreements and Work Tasks**

Reason Consultant Needed					Dı	istrict			Total
	1	2	3	4	5	6	HQ		
Resources not Available									
Roadway Design			3	2	1				6
Environmental	3	1							4
Geotechnical			3	1			1		5
Surveying		1							1
Construction	3	1	2						6
Planning			1						1
Bridge Design		1							1
Public Involvement			1						1
Bridge Inspection							1		1
Local Public Agency Projects			4	2		2			8
Total	6	4	14	5	1	2	2		34



### **For ITD District Projects:**

Twenty-Six (26) new professional services agreements and work tasks were processed during this period totaling **\$6,479,053**. Two (2) supplemental agreements totaling **\$82,978** were processed.

### **District 1**

Project	Reason Consultant Needed	Description	Selection Method	Consultant	Amount
I90, SH41 Interchange, Kootenai County	Resources not available: Construction	Construction Engineering, Inspection, Sampling and Testing Services	Individual Project Solicitation	David Evans and Associates	\$646,552
I90, SH41 Interchange, Kootenai County	Resources not available: Construction	Engineer of Record Services	Individual Project Solicitation	David Evans and Associates	Prev: \$8,024,684 This: \$1,481,540 Agreement Total to Date: \$9,506,224  Total Budget \$9.5K approved in April 2022
SH97, MP 65 to Cemetery Hill. I90, Golconda Access Rd Interchange. FY21 D1 Rockfall Mitigation. I90, Wallace to Mullan Interchange.	Resources not available: Construction	Construction Engineering, Inspection, Sampling and Testing Services	RFI from Term Agreement	HDR Engineering	\$446,562
SH3, Soldier Creek Bridge	Resources not available: Environmental	Environmental Services	Direct from Term Agreement	Lahren Associates	\$10,740
SH3, Soldier Creek Bridge	Resources not available: Environmental	Environmental Services	Direct from Term Agreement	Alta Science & Engineering	\$24,580



US95, Garwood to Sagle EIS Wildlife Crossing Reevaluation	Resources not available: Environmental	Environmental Services	RFI from Term Agreement	HDR Engineering	\$298,010
---	--	---------------------------	-------------------------------	--------------------	-----------

### **District 2**

Project	Reason Consultant Needed	Description	Selection Method	Consultant	Amount
SH13, Middle Fork Clearwater River Bridge	Resources not available: Survey	Surveying Services	Individual Project Solicitation	David Evans & Associates	\$105,511
US95, Spaulding Bridge	Resources not available: Environmental	Traditional Land Use Study	Direct from Term Agreement	Nez Perce Tribe	\$52,697
US95, Thorn Creek Road to Moscow	Resources not available: Construction	Steel Girder Inspection Services	Direct from Term Agreement	Atlas Technical Consultants	\$74,955
SH11, Quartz Creek (JAYPE) Bridge	Resources not available: Bridge Design	Final Bridge Design	RFI from Term Agreement	River Structures Consulting	\$88,641

### **District 3**

Project	Reason Consultant Needed	Description	Selection Method	Consultant	Amount
US20, Middleton Road to Star Road	Resources not available: Roadway Design	Technical Review Services	Individual Project Solicitation	David Evans & Associates	\$93,384
US20, Middleton Road to Star Road	Resources not available: Roadway Design	Technical Review Services	Individual Project Solicitation	MurraySmith	\$221,824



US20, Phyllis Canal Bridge	Resources not available: Construction	Engineer of Record Services	Individual Project Solicitation	Jacobs Engineering Group	Prev: \$283,792 <b>This: \$52,177</b> Agreement  Total to Date: \$335,969
SH55, Eagle Road; I84 to SH44	Resources not available: Construction	Construction Engineering, Inspection, Sampling and Testing Services	Individual Project Solicitation	Jacobs Engineering Group	\$982,191
US20, Linder to Locust Grove	Resources not available: Public Involvement	Public Involvement Services during Construction	Individual Project Solicitation	J-U-B Engineers	\$45,571
SH55, Farmway Road to Middleton Road	Resources not available: Roadway Design	Technical Review Services	Individual Project Solicitation	David Evans & Associates	\$236,741
US95, New Meadows to Smokey Boulder	Resources not available: Geotechnical	Materials/ Geotechnical Services	Direct from Term Agreement	Strata	\$97,916
SH52, Junction SH72 to Emmett City Limits	Resources not available: Geotechnical	Materials/ Geotechnical Services	Direct from Term Agreement	GeoEngineers	\$84,087
US95, North of Tamarack to New Meadows	Resources not available: Geotechnical	Materials/ Geotechnical Services	Direct from Term Agreement	GeoEngineers	\$64,398
Transportation Impact Study Review	Resources not available: Planning	Transportation Impact Study Review Services	Direct from Term Agreement	Kittelson & Associates	\$90,000

### District 4

Project	Reason Consultant Needed	Description	Selection Method	Consultant	Amount
I84, South Jerome Interchange to Twin Falls Interchange	Resources not available: Roadway Design	Technical Review Services	Individual Project Solicitation	MurraySmith	\$169,042
US93, 3250 North to 3800 North	Resources not available: Roadway Design	Roadway Design Services	RFI from Term Agreement	Jacobs Engineering Group	\$214,131



I84, US93	Resources not	Materials/	Direct from		
Interchange 173	available:	Geotechnical	Term	Strata	\$97,172
Ramps	Geotechnical	Services	Agreement		

### **District 5**

Project	Reason	Description	Selection	Consultant	Amount
	Consultant		Method		
	Needed				
O	Resources	Roadway	- 1		Prev: \$147,960
SH39, Thomas to	not available:	Design, Phase	Individual	J-U-B	This: 700,383
Collins Siding	Roadway	II: Preliminary	Project	Engineers	Agreement
Road	_	Design through	Solicitation	Engineers	Total to Date:
	Design	PS&E			\$848,343

### **District 6**

No Agreements this month.

### **Headquarters**

Project	Reason	Description	Selection	Consultant	Amount	
·	Consultant		Method			
	Needed					
FY23 Strategic	Resources	Materials/	Direct from	Atlas Technical		
Management	not available:	Geotechnical	Term	Consultants	\$90,550	
Agreement	Geotechnical	Services	Agreement	Consultants		
FY22 State Bridge Inspection	Resources not available: Bridge Inspection	Bridge Inspection Services	Direct from Term Agreement	Extreme Access	\$9,698	

### Supplemental Agreements to Existing ITD Professional Service Agreements

District	Project	Consultant	Original Agreement Date/Description	Supplemental Agreement Description	Total Agreement Amount
1	Various Construction Projects	НМН	4/2022, Materials Sampling and Testing Services	Additional Materials Sampling and Testing Services	Prev: \$284,894 <b>This: \$37,150</b> Agreement Total to Date: \$322,044



HQ	TECM Planning and Adminis-	WSP, USA	1/2022, Program- Wide Risk	Additional Risk Assess-	Prev: \$257,917 <b>This: \$45,828</b>
110	tration	77017 0011	Assessment	ment Services	Agreement Total to Date: \$303,745

### For Local Public Agency Projects:

Eight (8) new professional services agreements totaling **\$1,856,114** were processed during this period. One (1) supplemental agreement totaling **\$41,455** were processed.

Project	Sponsor	Description	Selection Method	Consultant	Amount
South 4 <sup>th</sup> Avenue, Indian Creek Bridge	City of Caldwell	Construction Engineering, Inspection, Sampling and Testing Services	Individual Project Solicitation	Civil Science	\$284,060
North Fork Boulder Creek Bridge	Owyhee County	Construction Engineering, Inspection, Sampling and Testing Services	Individual Project Solicitation	Civil Science	\$191,549
Eastside Drive Bridge	Valley County	Construction Engineering, Inspection, Sampling and Testing Services	RFI from Term Agreement	Civil Science	\$299,071
Eastside Drive Bridge	Valley County	Engineer of Record Services	Individual Project Solicitation	Keller Associates	Prev: \$596,113 <b>This: \$21,962</b> Agreement Total to Date: \$618,075
Little Wood River Bridge	Shoshone Highway District	Construction Engineering, Inspection, Sampling and Testing Services	Individual Project Solicitation	Civil Science	\$193,348
4200 North Road, Deep Creek Bridge	Buhl Highway District	Construction Engineering, Inspection, Sampling and Testing Services	Individual Project Solicitation	Civil Science	\$244,588



West 5200 South Safety Improvements	Madison County	Construction Engineering, Inspection, Sampling and Testing Services	Direct from Term Agreement	Civil Science	\$78,750
1st Street; Ammon to 45th East Widening	Bonneville County	Roadway Design Services	Individual Project Solicitation	Civil Science	\$542,786

### <u>Supplemental Agreements to Existing Local Professional Services Agreements</u>

District	Project	Consultant	Original	Supplemental	Total Agreement
			Agreement	Agreement	Amount
			Date/Description	Description	
	Midwyr Daad			Collection of	Prev: \$172,507
2	Midway Road; Karcher to	Precision	6/2021, Roadway	sub-surface	This: \$41,455
3	Caldwell Blvd.	Engineering	Design Services	utility	Agreement Total
	Caldwell blvd.			elevations	to Date: \$213,962

Recommendations	
For Information Only	
	J
Board Action	
Approved Deferred	_
Other	_

Page 7 of 7 53



ITD 2210 (Rev. 10-13)

ATION US								
Meeting Date Sep	otember 22, 2022							
Consent Item  Information Item  Amount of Presentation Time Needed								
Presenter's Name		F	Presenter's Title		Initials	Reviewed By		
Blake Rindlisbache	er		Chief Engineer		BR	LSS		
Preparer's Name	<u> </u>		Preparer's Title		Initials	MC		
Laila Kral			LHTAC Administrator		LK	JF		
Lana Itiai			ETTT (O / IdiTillillottato)		LIX	0.		
Subject								
_	cy Repair projects to	the Loc	cal Road System in the App	roved FY	2022–202	28 ITIP		
Key Number	District	Route Nu						
New	2	Various	S					
Background Infor		- 1-1-1	Towns and the Decod of the	- <b>-</b>	D	: (ED)		
extensive rainfall in 2022-2028 Idaho Tanvestment Programment Programment Programment Investment In	The purpose of this item is to inform the Idaho Transportation Board of the Emergency Repair (ER) projects on the Local Road System in District 2. These five projects will repair damage resulting from extensive rainfall in early June 2022. The projects have been added to FY 2023 of the Approved FY 2022-2028 Idaho Transportation Investment Program (ITIP) per policy 5011 <i>Idaho Transportation Investment Program</i> (ITIP).  Throughout the beginning of June 2022 heavy rain fell in Nez Perce and Idaho Counties, District 2 (several locations) and caused major flooding and road damage at five sites. On June 22, 2022 Governor Little signed a Proclamation declaring a state of disaster emergency in Nez Perce and Idaho Counties. On July 7, 2022 the US Department of Transportation Federal Highway Administration (FHWA) submitted an acknowledgement letter to the Department.  July 11, 2022 FHWA authorized \$3,000,000 in FY22 for eligible ER work associated with this disaster event. Costs exceeding the \$3,000,000 will be eligible as ER funds and will qualify for 100% federal							
share for repair worked conducted within 270 days after the disaster occurred. ER funding is intended to restore essential travel, minimize the extent of damage, or protect the remaining facilities. Any repair work past the 270 days will require a local match.  During the next national call for ER funds the Idaho FHWA Division will ask for the remainder of the ER funds based on the total cost from the Detailed Damage Inspection Reports. The project details are								
included on Attachment 1. The total cost of the combined projects is estimated at \$9.89 million.  Staff will add the projects to the Approved FY 2022–2028 ITIP and the Draft FY2023-2029 ITIP to assure immediate use of available funding.								
Recommendation	ıs							
	rtation Board Inform	ation						
Board Action								
☐ Approved ☐	Deferred							
☐ Other								



ITD 2210 (Rev. 10-13)

### Attachment 1

### **LHTAC EMERGENCY RELIEF PROJECTS**

September 22, 2022

Key		Cost	in Thous	ands	
Number	Project Name	FY22	FY23	Total	Scope
23944	GIFFORD - REUBENS ROAD	\$1,104	\$1,686	\$2,790	Creek flooding collapsed a culvert and road section which scoured significantly and collapsed half the road section.
23945	SOUTHWICK GRADE	\$172	\$1,587	\$1,759	Creek flooding caused significant roadway erosion from streambank overtopping on the roadway
23946	WEBB ROAD	\$229	\$899	\$1,128	Creek flooding along 2,200 foot length of roadway which undermined the roadway ditch section eroding the embankment of the roadway.
23947	TOLL ROAD	\$295	\$258	\$553	Toll Road/Clearwater Road experienced significant flooding due to overloaded local drainage. This flooding caused erosion which effected pavement and slope failures.
23948	SELWAY ROAD	\$1,200	\$2,450	\$3,650	Selway Road experienced a rock slide at milepost 1.2 and completely closed the road to through traffic.
	Totals	\$3,000	\$6,880	\$9,880	



ITD 2210 (Rev. 10-13)

Meeting Date Sep	otember 22, 2022			
Consent Item	Information Item		ation Time Needed	
Presenter's Name		Presenter's Title	Initials	Reviewed By
David Tolman		CAO	DT	LSS
Preparer's Name		Preparer's Title	Initials	
David Tolman		CAO	DT	
Subject				
State Fiscal Year 2	2023 Financial State	ments		
Key Number	District	Route Number		

### **Background Information**

### July 01, 2022 thru July 31, 2022, Fiscal Year 2023 Financial Statements

The financial operations of the Department as of July 31, 2022 begin this fiscal year with revenue coming in less than forecast year-to-date for the State Highway Account (SHA). The forecast amounts for July shown in the financial statements for the SHA were from an old allocation model and have been updated in August. Revenue is ahead of forecast for the Aeronautics Fund after one month. Expenditures in these two funds are following projected budgets.

- Revenues to the State Highway Account from all state sources are behind forecast by -6.3%. Of that total, receipts from the Highway Distribution Account are behind forecast by -\$2.3M. State revenues to the State Aeronautics Fund are ahead of forecast by 87% or \$190,400. While only one month of the fiscal year has passed, the revenue picture will need to be monitored very close.
- Expenditures are within planned budgets YTD. The differences after one month are timing between
  planned and actual expenditures plus encumbrances. Personnel costs have savings of \$387,000 or 3.8%
  is due to vacancies and timing between a position becoming vacant and filled. Management is working
  diligently to keep vacancies as low as possible.
- Contract construction cash expenditures in the State Highway Account for July of this year are \$32.4M.
   This is less than the amounts for the month of July of the previous 3 years as shown: FY22= \$33.1M;
   FY21= \$51.5M; FY20= \$60.2M. Traditionally, August and September are ITD's highest construction payout months.

The balance of the long-term investments as of the end of July is \$174.2 Million. These funds are obligated against both construction projects and encumbrances. The long-term investments plus the cash balance (\$160.4M) totals \$334.6M.

Expenditures in the Strategic Initiatives Program Fund (GF Surplus), for the month of July, were \$6.7M. Projects obligated from these funds are now in the construction season and higher payouts will occur over the next few months. This is the fund where the Governor's "Leading Idaho" transfer of \$120M completed in July was deposited. There are no additional receipts other than interest earned of \$76k based on the cash balance.

Deposits into the Transportation Expansion and Congestion Mitigation Fund of \$10.7M is the first month of the sales tax of 4.5%. The initial receipts into this fund for FY23 of \$13.1M is committed to debt service on the TECM 2022 Series Bonds. Expenditures in this fund for construction expenses on projects were \$1.7M.

As part of the CARES Act, ITD received a federal grant from the Federal Transit Administration of \$27M. The activity during July for this grant had expenses of \$281,000.

Expenditures from the two active bond programs were \$6.7M for the TECM Capital Projects fund and \$5.3M for the GARVEE Capital Projects fund. Both programs are very active and advancing as planned.

### SEPTEMBER ITD BOARD PACKET

### JULY FINANCIAL STATEMENTS

User ID: ddecker

Report ID: AD-FN-GL-010 Run Date: 11 Aug 2022

% of Time Remaining:

91.67

### **Idaho Transportation Department**

SUMMARY OF RECEIPTS AND DISBURSEMENTS
STATE HIGHWAY ACCOUNT AND STATE AERONAUTICS FUND
BUDGET TO ACTUAL

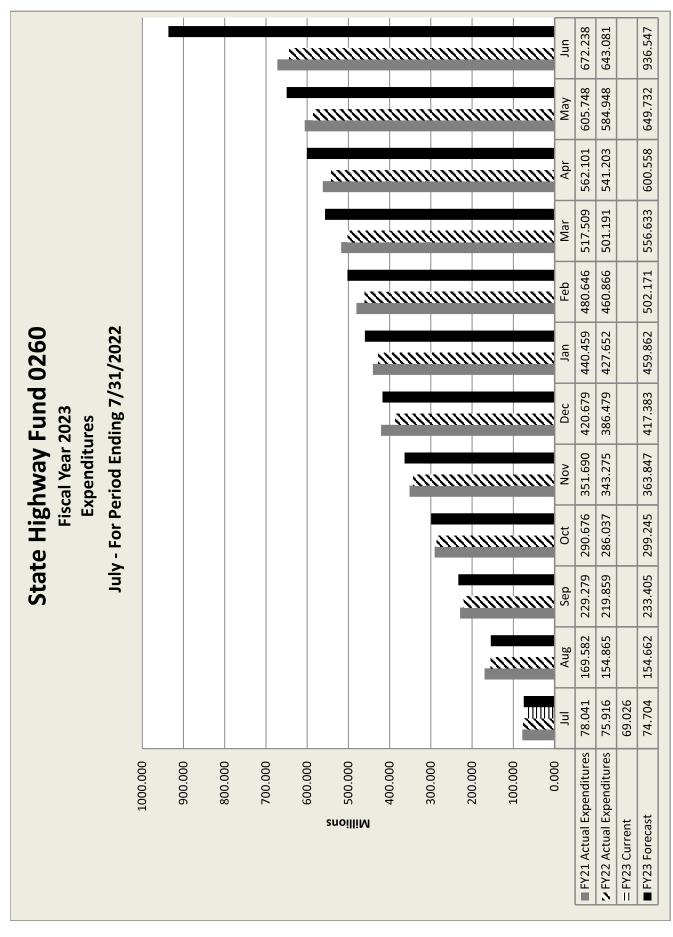
FOR THE FISCAL YEAR TO DATE - FOR THE PERIOD ENDING 7/31/2022 (all amounts in '000)

	ъ	(all amounts in 'C	000)		
	Fu	inds Received			
	FY22 Actual	FY23 Actual	FY23 Forecast	FY23 to	FY 23 to
	YTD	YTD	YTD	FY22 Actual	Forecast
State Highway Account					
Federal Reimbursements	29,129	24,641	31,711	-15.4%	-22.3%
State (Inc. H.D.A.)	29,335	29,119	24,380	-0.7%	19.4%
Local	636	(316)	433	-149.6%	-172.9%
<b>Total State Highway Account:</b>	59,100	53,445	56,524	-9.6%	-5.4%
State Aeronautics Fund					
Federal Reimbursements	6	7	25	12.7%	<b>-</b> 73.0%
State	356	409	195	15.0%	109.6%
Total State Aeronautics Fund:	362	416	220	15.0%	88.9%
Total Fund Received:	59,462	53,860	56,744	-9.4%	-5.1%
	Disbursements	(includes Encu	ımbrances)		
	FY22 Actual	FY23 Actual	FY23 Budget	FY23 to	FY 23 to
	YTD	YTD	YTD	FY22 Actual	Budget
Construction Payouts	33,726	34,111	40,573	1.1%	-15.9%
Operations Expenses					
Highways	30,570	26,289	28,920	-14.0%	<b>-</b> 9.1%
DMV	5,199	2,289	2,277	-56.0%	0.5%
Administration	3,112	2,673	2,934	-14.1%	-8.9%
Facilities	3,309	3,664	0	10.7%	0.0%
Aeronautics	198	712	814	260.0%	-12.5%
<b>Total Operations Expenses:</b>	42,388	35,627	34,945	-15.9%	2.0%
<u>Transfers</u>					
Debt Service	109	0	0	-100.0%	0.0%
Total Transfers:	109	0	0	-100.0%	0.0%
Total Disbursements:	76,223	69,738	75,518	-8.5%	-7.7%
	FY22 Actual	FY23 Actual	FY23 Budget	FY23 to	FY 23 to
<b>Expenditures by Type</b>	YTD	YTD	YTD	FY22 Actual	Budget
Personnel	10,372	10,759	11,183	3.7%	-3.8%
Operating	13,822	11,560	16,013	-16.4%	-27.8%
Capital Outlay	15,813	11,682	6,033	-26.1%	93.6%
Sub-Grantee	2,382	1,626	1,716	-31.7%	-5.2%
<b>Totals Operations Expenses:</b>	42,388	35,627	34,945	-15.9%	2.0%
Contract Construction	33,726	34,111	40,573	1.1%	-15.9%
Totals (excluding Transfers):	76,114	69,738	75,518	-8.4%	-7.7%

Fiscal Year: 2023

373.643

Date Prepared: 8/11/2022

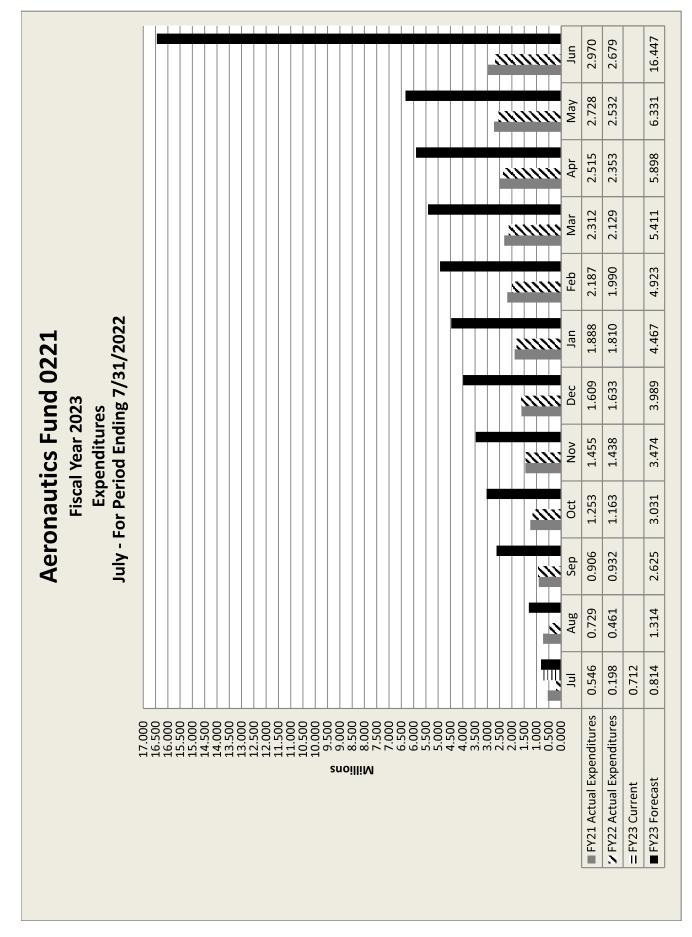


6.588

Jun

2.796

Date Prepared: 8/11/2022



UserID: ddecker Report ID: AD-FN-GL-002

Report ID: AD-FN-GL-0 Run Date: 11 Aug 2022

Idaho Transportation Department OPERATING FUND BALANCE SHEET

FOR THE PERIOD ENDED 7/31/2022

		State Aeronautics Fund	tics Fund	State Highway Fund	ay Fund	Transportation Expansion and Congestion Mitigation Fund	xpansion and gation Fund
		0221		0260		0500	) _
0		Jun-22	Jul-22	Jun-22	Jul-22	Jun-22	Jul-22
ASSETS							
	Cash on Hand (Change Fund)	0	0	5,495	5,495	0	0
	Cash in Bank (Daily Operations)	13,095,710	12,849,562	147,906,169	160,397,784	182,112,489	191,322,974
	Investments (Long Term: STO - Diversified Bond Fund)	1,892,023	1,894,364	174,039,342	174,255,958	0	0
	Total Cash & Investments	14,987,733	14,743,926	321,951,006	334,659,237	182,112,489	191,322,974
	Receivables - Other	4,559	5,827	1,105,795	1,230,639	0	0
	- Due From Locals (Project Overruns)	0	0	1,347,860	1,377,462	0	0
	- Inter Agency	15,893	21,207	0	57,585	0	0
	Total Receivables	20,453	27,034	2,453,655	2,665,685	0	0
	Inventory on Hand	0	0	17,702,559	18,258,219	0	0
	Total Assets:	15,008,186	14,770,961	342,107,220	355,583,141	182,112,489	191,322,974
LIABILITIES	ITIES						
	Vouchers Payable	0	0	0	150	0	0
	Sales Tax Payable	0	0	22,917	8,191	0	0
	Deferred Revenue (Local Projects Match)	0	0	29,143,967	39,900,229	0	0
	Accounts Receivable Overpayment	0	0	16,019	16,019	0	0
	Contractor Retained % (In Lieu Of Performance Bond)	0	0	136,920	139,629	0	0
	Total Liabilities:	0	0	29,319,823	40,064,217	0	0
FUND 1	FUND BALANCE Recerve for Fncumbrance	119 762	179 066	44 769 960	62 513 201	c	C
	Fund Balance	117,732	14 501 894	268 017 438	253 005 723	187 117 480	101 222 077
63	Total Fund Balance:	15,008.186	14,770.960	312.787.397	315.518.923	182.112.489	191,322,974
	Total Liabilities and Fund Balance	15,008,186	14,770,960	342,107,220	355,583,141	182,112,489	191,322,974

UserID:

ddecker AD-FN-GL-002 11 Aug 2022 Report ID: Run Date:

Idaho Transportation Department

OPERATING FUND BALANCE SHEET

FOR THE PERIOD ENDED 7/31/2022

	-		TOD ENDED //	770717				
	Strategic Initiatives Fund (State Share)	initiatives (State re)	Strategic Initiatives Fund (Local Share)	nitiatives (Local re)	Total Strategic Initiatives Fund	tegic Fund	CARES Act Covid-19	Act 19
	0270.02	.02	0270.05	.05	0270		0345	
	Jun-22	Jul-22	Jun-22	Jul-22	Jun-22	Jul-22	Jun-22	Jul-22
ASSETS								
Cash on Hand (Change Fund)	0	0	0	0	0	0	0	0
Cash in Bank (Daily Operations)	86,431,888	199,732,035	210,238,042	210,419,990	296,669,929 4	410,152,025	(16)	(55,106)
Investments (Long Term: STO - Diversified Bond Fund)	0	0	0	0	0	0	0	0
Total Cash & Investments	86,431,888	199,732,035	210,238,042	210,419,990	296,669,929 4	410,152,025	(16)	(55,106)
Receivables - Other	0	0	0	0	0	0	0	0
- Due From Locals (Project Overruns)	0	0	0	0	0	0	0	0
- Inter Agency	0	0	0	0	0	0	0	0
Total Receivables	0	0	0	0	0	0	0	0
Inventory on Hand	0	0	0	0	0	0	0	0
Total Assets:	86,431,888	199,732,035	210,238,042	210,419,990	296,669,929 4	410,152,025	(16)	(55,106)
LIABILITIES								
Vouchers Payable	0	0	0	0	0	0	0	0
Sales Tax Payable	0	0	0	0	0	0	0	0
Deferred Revenue (Local Projects Match)	0	0	0	0	0	0	0	0
Accounts Receivable Overpayment	0	0	0	0	0	0	0	0
Contractor Retained % (In Lieu Of Performance Bond)	0	0	0	0	0	0	0	0
Total Liabilities:	0	0	0	0	0	0	0	0
FUND BALANCE Reserve for Encumbrance	0	0	0	0	0	0	207,432	207,432
Fund Balance	86,431,888	199,732,035	210,238,042	210,419,990	296,669,929 4	410,152,025	(207,448)	(262,539)
Total Fund Balance:	86,431,888	199,732,035	210,238,042	210,419,990	296,669,929 4	410,152,025	(16)	(55,106)
Total Liabilities and Fund Balance	86,431,888	199,732,035	210,238,042	210,419,990	296,669,929 4	410,152,025	(16)	(55,106)

**AD-FN-GL-003** ddecker Report ID: User ID:

11 Aug 2022 % of Time Run Date:

91.7 Remaining:

Fund: 0260

State Highway Fund

# Idaho Transportation Department

## STATEMENT OF REVENUES AND EXPENDITURES

### BUDGET TO ACTUAL

FOR THE FISCAL YEAR TO DATE - FOR THE PERIOD ENDED 7/31/2022

Tund. 0200 State Ingliway Fund									
Fiscal Year: 2023	Year to Date Allotment	Year to Date Actual	Current Month Activity	Year to Date Encumbrance	Variance Favorable / Unfavorable	Percent Variance	Annual Appropriation	Appropriation Balance	Percent Remaining
Budget Fiscal Year: 2023	<b>(Y</b> )	<u>B</u>	(2)	<u>e</u>	$(\mathbf{E} = \mathbf{A} - \mathbf{B} - \mathbf{D})$	$(\mathbf{F} = \mathbf{E} / \mathbf{A})$	9	$(\mathbf{H} = \mathbf{G} - \mathbf{B} - \mathbf{D})$	(I = H / G)
				,					
Federal Sources									
FHWA - Highway	30,225,700	21,783,527	21,783,527	0	(8,442,173)	-27.93%	440,921,200	419,137,673	% 90.56
FHWA - COVID Relief	0	1,753,580	1,753,580	0	1,753,580	0.00%	0	(1,753,580)	% 00.0
FHWA - Indirect Cost	0	(64,754)	(64,754)	0	(64,754)	0.00%	0	64,754	0.00 %
Federal Transit Authority	1,000,000	233,615	233,615	0	(766,385)	-76.64%	16,372,600	16,138,985	98.57 %
NHTSA - Highway Safety	350,000	935,086	935,086	0	585,086	167.17 %	6,430,400	5,495,314	85.46 %
Other Federal Aid	135,417	0	0	0	(135,417)	-100.00%	4,700,000	4,700,000	100.00 %
Total Federal Sources:	31,711,117	24,641,054	24,641,054	0	(7,070,063)	-22.30%	468,424,200	443,783,146	94.74 %
State Sources									
Equipment Buy Back	0	0	0	0	0	0.00 %	10,194,200	10,194,200	100.00 %
Miscellaneous Revenues	2,749,987	3,366,068	3,366,068	0	616,081	22.40 %	29,966,862	26,600,794	88.77 %
Total State Sources:	2,749,987	3,366,068	3,366,068	0	616,081	22.40 %	40,161,062	36,794,994	91.62 %
Local Sources									
Match For Local Projects	432,642	(323,108)	(323,108)	0	(755,750)	-174.68%	6,323,300	6,646,408	105.11 %
Other Local Sources	0	7,500	7,500	0	7,500	0.00 %	0	(7,500)	0.00 %
Total Local Sources:	432,642	(315,608)	(315,608)	0	(748,250)	-172.95%	6,323,300	6,638,908	104.99 %
TOTAL REVENUES:	34,893,746	27,691,514	27,691,514	0	(7,202,232)	-20.64%	514,908,562	487,217,048	94.62 %
TRANSFERS-IN									
Highway Distribution Account	14,468,000	18,123,663	18,123,663	0	3,655,663	25.27 %	240,640,000	222,516,337	92.47 %
Fuel/Registration Direct	6,078,387	6,109,745	6,109,745	0	31,358	0.52 %	73,121,400	67,011,655	91.64 %
Ethanol Fuels Tax	1,083,500	1,519,663	1,519,663	0	436,163	40.26 %	19,700,000	18,180,337	92.29 %

92.28 %

307,708,329

333,461,400 848,369,962

19.06 %

93.70 %

794,925,377

-5.45%

(3,079,048)4,123,184

0

53,444,585

53,444,585 25,753,071

56,523,633 21,629,887

TOTAL TRANSFERS-IN:

TOTAL REV AND TRANSFERS-IN:

25,753,071

**AD-FN-GL-003** 11 Aug 2022 ddecker Report ID: User ID:

% of Time Run Date:

91.7

Remaining:

State Highway Fund Fund: 0260

Idaho Transportation Department

STATEMENT OF REVENUES AND EXPENDITURES BUDGET TO ACTUAL FOR THE FISCAL YEAR TO DATE - FOR THE PERIOD ENDED 7/31/2022

	Year to Date	Year to	Current Month	Year to Date	Variance Favorable/	Percent	Annual	Appropriation	Percent
Fiscal Year: 2023	Allotment	Date Actual	Activity	Encumbrance	Unfavorable	Variance	Appropriation	Balance	Kemaining
Budget Fiscal Year: 2023	(A)	(B)	<u>O</u>	<u>e</u>	$(\mathbf{E} = \mathbf{A} - \mathbf{B} - \mathbf{D})$	$(\mathbf{F} = \mathbf{E} / \mathbf{A})$	9	$(\mathbf{H} = \mathbf{G} - \mathbf{B} - \mathbf{D})$	$(\mathbf{I} = \mathbf{H} / \mathbf{G})$
EXPENDITURES									
Operations Expense									
Permanent Staff Salaries	7,560,697	7,257,898	7,257,898	0	302,799	4.00 %	102,594,656	95,336,757	92.93 %
Board, Hourly, OT, Shift Diff	12,910	72,265	72,265	0	(59,355)	-459.76%	142,214	69,949	49.19 %
Fringe Benefits	3,490,940	3,311,487	3,311,487	0	179,453	5.14 %	45,109,930	41,798,443	92.66 %
In State Travel Expense	217,627	144,896	144,896	0	72,731	33.42 %	1,923,573	1,778,677	92.47 %
Out of State Travel Expense	33,499	35,703	35,703	0	(2,204)	-6.58%	455,127	419,424	92.16 %
Operating Expense	13,196,928	1,776,819	1,776,819	6,911,949	4,508,160	34.16 %	73,634,342	64,945,574	88.20 %
Technology Operating Expense	2,253,040	126,222	126,222	2,528,954	(402,136)	-17.85%	22,258,807	19,603,631	88.07 %
Capital Equipment Expense	5,289,612	29,389	29,389	8,128,414	(2,868,190)	-54.22%	30,494,062	22,336,260	73.25 %
Technology Equipment Expense	649,600	0	0	727	648,873	% 68'66	3,243,800	3,243,073	% 86.66
Capital Facilities Expense	0	48,029	48,029	3,393,519	(3,441,548)	0.00 %	24,947,034	21,505,487	86.20 %
Trustee & Benefit Payments	1,426,146	1,148,741	1,148,741	0	277,405	19.45 %	21,797,600	20,648,859	94.73 %
Total Operations Expense:	34,130,999	13,951,449	13,951,449	20,963,564	(784,012)	-2.30%	326,601,146	291,686,134	89.31 %
Contract Construction									
Operating Expense	1,328,350	220,933	220,933	883,630	223,787	16.85 %	10,600,000	9,495,437	89.58 %
Technology Operating Expense	0	48,823	48,823	819,919	(868,742)	0.00%	0	(868,742)	0.00%
Capital Facilities Expense	0	7,342	7,342	0	(7,342)	0.00 %	0	(7,342)	0.00 %
Capital Projects	39,117,946	32,120,233	32,120,233	1,907	6,995,805	17.88 %	597,246,253	565,124,113	94.62 %
Trustee & Benefit Payments	126,403	8,135	8,135	0	118,268	93.56 %	2,100,000	2,091,865	99.61 %
Total Contract Construction:	40,572,699	32,405,466	32,405,466	1,705,456	6,461,776	15.93 %	609,946,253	575,835,331	94.41 %
TOTAL EXPENDITURES:	74,703,698	46,356,915	46,356,915	22,669,020	5,677,764	% 09.7	936,547,399	867,521,465	92.63 %
TRANSFERS OUT									
Operating	0	0	0	0	0	0.00 %	58,340,402	58,340,402	100.00 %
TOTAL TRANSFERS OUT:	0	0	0	0	0	0.00 %	58,340,402	58,340,402	100.00~%
TOTAL EXPD AND TRANSFERS OUT:	74,703,698	46,356,915	46,356,915	22,669,020	5,677,764	7.60 %	994,887,801	925,861,867	93.06 %
99 Net for Fiscal Year 2023:	(18,180,065)	7,087,670	7,087,670		2,598,716		(146,517,839)	(130,936,490)	

AD-FN-GL-003 ddecker Report ID: User ID:

11 Aug 2022 Run Date:

91.7 Remaining: % of Time

Fund: 0260 State Highway Fund

Idaho Transportation Department

STATEMENT OF REVENUES AND EXPENDITURES

BUDGET TO ACTUAL

FOR THE FISCAL YEAR TO DATE - FOR THE PERIOD ENDED 7/31/2022

		Year to Date	Year to Date	Current Month	Year to Date	Variance Favorable /	Percent	Annual	Appropriation Polono	Percent Domoining
Fiscal Year: 2023		Allotment	Actual	Activity	Elleulli Drallee	Unfavorable	v ariance	Appropriation	Dalalice	
Budget Fiscal Year: 2023		(A)	(B)	(C)	(D)	$(\mathbf{E} = \mathbf{A} - \mathbf{B} - \mathbf{D})$	$(\mathbf{F} = \mathbf{E} / \mathbf{A})$	(G)	$(\mathbf{H} = \mathbf{G} - \mathbf{B} - \mathbf{D})$	(I = H / G)
Contract Construction										
Operating Expenditures										
Operating Expenditures	Dedicated	100,637	64,729	64,729	220,878	(184,971)	-183.80%	2,500,000	2,214,393	88.58 %
Operating Expenditures	Federal	1,227,113	204,575	204,575	1,482,671	(460,133)	-37.50%	8,000,000	6,312,754	78.91 %
Operating Expenditures	Local	009	452	452	0	148	24.70 %	100,000	99,548	99.55 %
Total Operating Expenditures	.es	1,328,350	269,756	269,756	1,703,549	(644,955)	-48.55%	10,600,000	8,626,695	81.38 %
Capital Outlay										
Capital Outlay	Dedicated	18,817,546	9,814,931	9,814,931	1,235	9,001,380	47.84 %	260,950,853	251,134,687	96.24 %
Capital Outlay	Federal	19,625,400	19,416,389	19,416,389	673	208,338	1.06 %	329,929,600	310,512,538	94.11 %
Capital Outlay	FICR	0	845,815	845,815	0	(845,815)	0.00 %	0	(845,815)	0.00 %
Capital Outlay	Local	675,000	456,482	456,482	0	218,519	32.37 %	6,365,800	5,909,319	92.83 %
Capital Outlay	COVID Relief	0	1,586,617	1,586,617	0	(1,586,617)	0.00 %	0	(1,586,617)	0.00 %
Total Capital Outlay		39,117,946	32,120,233	32,120,233	1,907	6,995,805	17.88 %	597,246,253	565,124,113	94.62 %
Capital Facilities Expense										
Capital Facilities Expense	Dedicated	0	7,342	7,342	0	(7,342)	0.00 %	0	(7,342)	0.00 %
Total Capital Facilities Expense	ense	0	7,342	7,342	0	(7,342)	0.00 %	0	(7,342)	0.00 %
Trustee & Benefit Payments										
Trustee & Benefit Payments Dedicated	Dedicated	24,860	0	0	0	24,860	100.00 %	500,000	500,000	100.00%
Trustee & Benefit Payments	Federal	81,543	8,135	8,135	0	73,408	90.02 %	1,500,000	1,491,865	99.46 %
Trustee & Benefit Payments	Local	20,000	0	0	0	20,000	100.00 %	100,000	100,000	100.00 %
Total Trustee & Benefit Payments	ments	126,403	8,135	8,135	0	118,268	93.56 %	2,100,000	2,091,865	99.61 %
Total Contract Construction:	••	40,572,699	32,405,466	32,405,466	1,705,456	6,461,776	15.93 %	609,946,253	575,835,330	94.41 %

User ID: ddecker
Report ID: AD-FN-GL-003
Run Date: 11 Aug 2022
% of Time

Remaining:

## Idaho Transportation Department

STATEMENT OF REVENUES AND EXPENDITURES

BUDGET TO ACTUAL

FOR THE FISCAL YEAR TO DATE - FOR THE PERIOD ENDED 7/31/2022

Fund: 0269 Transportation Expansion and Congestion Mitigation Fund

		0							
Fiscal Year: 2023	Year to Date Allotment	Year to Date Actual	Current Month Activity	Year to Date Encumbrance	Variance Favorable / Unfavorable	Percent Variance	Annual Appropriation	Appropriation Balance	Percent Remaining
Budget Fiscal Year: 2023	<b>(</b> E)	(B)	<u>(C</u>	ê	$(\mathbf{E} = \mathbf{A} - \mathbf{B} - \mathbf{D})$	$(\mathbf{F} = \mathbf{E} / \mathbf{A})$	<u>(G</u>	$(\mathbf{H} = \mathbf{G} - \mathbf{B} - \mathbf{D})$	$(\mathbf{I} = \mathbf{H} / \mathbf{G})$
REVENUES									
Miscellaneous Revenues	91,667	158,521	158,521	0	66,854	72.93 %	1,100,000	941,479	85.59 %
TOTAL REVENUES:	91,667	158,521	158,521	0	66,854	72.93 %	1,100,000	941,479	85.59 %
TRANSFERS-IN									
Sales Tax	10,800,000	10,743,838	10,743,838	0	(56,162)	-0.52%	80,000,000	69,256,162	86.57 %
TOTAL TRANSFERS-IN:	10,800,000	10,743,838	10,743,838	0	(56,162)	-0.52%	80,000,000	69,256,162	86.57 %
TOTAL BEV AND									
TRANSFERS-IN:	10,891,667	10,902,359	10,902,359	0	10,692	0.10 %	81,100,000	70,197,641	86.56 %
EXPENDITURES									
Contract Construction - Operating Expenditures	0	0	0	0	0	0.00 %	0	0	% 00.0
Contract Construction - Capital Projects	6,321,233	1,691,874	1,691,874	0	4,629,359	73.24 %	248,414,773	246,722,900	99.32 %
TOTAL EXPENDITURES:	6,321,233	1,691,874	1,691,874	0	4,629,359	73.24 %	248,414,773	246,722,900	99.32 %
TOTAL EXPD AND TRANSFERS OUT:	6,321,233	1,691,874	1,691,874	0	4,629,359	73.24 %	248,414,773	246,722,900	99.32 %
Net for Fiscal Year 2023:	4,570,434	9,210,486	9,210,486		4,640,051		(167,314,773)	(176,525,259)	

User ID: ddecker Report ID: AD-FN-GL-003 Run Date: 11 Aug 2022

Idaho Transportation Department

STATEMENT OF REVENUES AND EXPENDITURES

BUDGET TO ACTUAL

FOR THE FISCAL YEAR TO DATE - FOR THE PERIOD ENDED 7/31/2022

Fund: 0270 Strategic Initiatives Program Fund (State 60%)

91.7

Remaining:

% of Time

	0								
Fiscal Year: 2023	Year to Date Allotment	Year to Date Actual	Current Month Activity	Year to Date Encumbrance	Variance Favorable / Unfavorable	Percent Variance	Annual Appropriation	Appropriation Balance	Percent Remaining
Budget Fiscal Year: 2023	<b>(</b> E)	(B)	(C)	<u>e</u>	$(\mathbf{E} = \mathbf{A} - \mathbf{B} - \mathbf{D})$	$(\mathbf{F} = \mathbf{E} / \mathbf{A})$	(5)	$(\mathbf{H} = \mathbf{G} - \mathbf{B} - \mathbf{D})$	$(\mathbf{I} = \mathbf{H} / \mathbf{G})$
REVENUES									
State Sources - Miscellaneous Revenues	000,009	76,313	76,313	0	16,313	27.19 %	720,000	643,687	89.40 %
TOTAL REVENUES:	60,000	76,313	76,313	0	16,313	27.19 %	720,000	643,687	89.40 %
TRANSFERS-IN									
Statutory	120,000,000	120,000,000 120,000,000	120,000,000	0	0	0.00 %	120,000,000	0	0.00 %
TOTAL TRANSFERS-IN:	120,000,000	120,000,000	120,000,000	0	0	0.00 %	120,000,000	0	0.00 %
TOTAL REV AND	120 060 000	120 076 313	120 076 313		16 313	0.01 %	120 720 000	789 KF9	0 53 %
TKANSFERS-IN:	000,000,021		616,0,0,0,0		616,01	0/ 10:0	000,027,021	100,010	0/ 25:0
EXPENDITURES									
Contract Construction - Capital Projects	6,434,491	6,776,165	6,776,165	0	(341,674)	-5.31%	197,213,893	190,437,728	% 95.96
TOTAL EXPENDITURES:	6,434,491	6,776,165	6,776,165	0	(341,674)	-5.31%	197,213,893	190,437,728	96.56 %
TOTAL EXPD AND TRANSFERS OUT:	6,434,491	6,776,165	6,776,165	0	(341,674)	-5.31%	197,213,893	190,437,728	96.56 %
Net for Fiscal Year 2023:	113,625,509	113,625,509 113,300,148	113,300,148		(325,361)		(76,493,893)	(189,794,041)	

User ID: ddecker Report ID: AD-FN-GL-003 Run Date: 11 Aug 2022

Idaho Transportation Department

STATEMENT OF REVENUES AND EXPENDITURES

**BUDGET TO ACTUAL** 

FOR THE FISCAL YEAR TO DATE - FOR THE PERIOD ENDED 7/31/2022

Fund: 0270 Strategic Initiatives Program Fund (LHTAC-Local 40%)

91.7

Remaining:

% of Time

	Year to Date	Year to Date Actual	Current Month	Year to Date Encumbrance	Variance Favorable /	Percent Variance	Annual Appropriation	Appropriation Balance	Percent Remaining
	Allotment	É	Activity	É	Unfavorable			(d)	
Budget Fiscal Year: 2023	(A)	(B)	(2)	(n)	$(\mathbf{E} = \mathbf{A} - \mathbf{B} - \mathbf{D})$	$(\mathbf{F} = \mathbf{E} / \mathbf{A})$	(5)	(H = G - B - D)	$(\mathbf{I} = \mathbf{H} / \mathbf{G})$
REVENUES									
State Sources - Miscellaneous Revenues	40,000	181,948	181,948	0	141,948	354.87 %	480,000	298,052	62.09 %
TOTAL REVENUES:	40,000	181,948	181,948	0	141,948	354.87 %	480,000	298,052	62.09 %
TOTAL DEV AND									
TRANSFERS-IN:	40,000	181,948	181,948	0	141,948	354.87 %	480,000	298,052	62.09 %
EXPENDITURES									
Contract Construction - Trustee & Benefit Payments	781	0	0	0	781	100.06 %	210,000,781	210,000,781	100.00 %
TOTAL EXPENDITURES:	781	0	0	0	781	100.06 %	210,000,781	210,000,781	100.00 %
TOTAL EXPD AND TRANSFERS OUT:	781	0	0	0	781	100.06 %	210,000,781	210,000,781	100.00 %
Net for Fiscal Year 2023:	39,219	181,948	181,948		142,729		(209,520,781)	(209,702,729)	

User ID: ddecker Report ID: AD-FN-GL-003

Run Date: 11 Aug 2022 % of Time Remaining: 91.7

Idaho Transportation Department statement of Revenues and expenditures

STATEMENT OF REVENUES AND EXPENDITURES BUDGET TO ACTUAL

Fund: 0345 CARES Act Covid-19

FOR THE FISCAL YEAR TO DATE - FOR THE PERIOD ENDED 7/31/2022

Fiscal Year: 2023	Year to Date Allotment	Year to Date Actual	Current Month Activity	Year to Date Encumbrance	Variance Favorable / Unfavorable	Percent Variance	Annual Appropriation	Appropriation Balance	Percent Remaining
Budget Fiscal Year: 2023	<b>(A)</b>	(B)	(C)	<u>(e)</u>	$(\mathbf{E} = \mathbf{A} - \mathbf{B} - \mathbf{D})  (\mathbf{F} = \mathbf{E} / \mathbf{A})$	$(\mathbf{F} = \mathbf{E} / \mathbf{A})$	(3)	(H = G - B - D) $(I = H / G)$	(I = H / G)
REVENUES									
Federal Sources - Federal Transit Authority	15,000	226,032	226,032	0	211,032	211,032 1406.88 %	9,000,000	8,773,968	97.49 %
TOTAL REVENUES:	15,000	226,032	226,032	0	211,032	211,032 1406.88 %	9,000,000	8,773,968	97.49 %
TOTAL REV AND									
TRANSFERS-IN:	15,000	226,032	226,032	0	211,032	211,032 1406.88 %	9,000,000	8,773,968	97.49 %
EXPENDITURES									
Operating Expenditures	80,000	0	0	0	80,000	100.00 %	1,000,000	1,000,000	100.00 %
Trustee & Benefit Payments	666,664	281,122	281,122	0	385,542	57.83 %	8,000,000	7,718,878	96.49 %
TOTAL EXPENDITURES:	746,664	281,122	281,122	0	465,542	62.35 %	9,000,000	8,718,878	% 88.96
TOTAL EXPNAND									
TRANSFERS OUT:	746,664	281,122	281,122	0	465,542	62.35 %	9,000,000	8,718,878	% 88.96
Net for Fiscal Year 2023:	(731,664)	(55,090)	(55,090)		676,574		0	55,090	

ddecker AD-FN-GL-003 Report ID: User ID:

11 Aug 2022

91.7 Remaining:

% of Time Run Date:

# Idaho Transportation Department

STATEMENT OF REVENUES AND EXPENDITURES

BUDGET TO ACTUAL

FOR THE FISCAL YEAR TO DATE - FOR THE PERIOD ENDED 7/31/2022

Fund: 0372 TECM Debt Service Fund

Percent Remaining	(I = H / G)	0.00%	0.00 %	0.00 %	0.00 %	0.00 %	0.00 %	
Appropriation Balance	(H = G - B - D) $(I = H / G)$	(1,429)	(1,429)	(1,429)	(797,583)	(797,583)	(797,583)	796,154
Annual Appropriation	<u>(G</u>	0	0	0	0	0	0	0
Percent Variance	$(\mathbf{F} = \mathbf{E} / \mathbf{A})$	0.00 %	0.00 %	0.00 %	0.00 %	0.00 %	0.00 %	
Variance Favorable / Unfavorable	$(\mathbf{E} = \mathbf{A} - \mathbf{B} - \mathbf{D})  (\mathbf{F} = \mathbf{E} / \mathbf{A})$	1,429	1,429	1,429	(797,583)	(797,583)	(797,583)	(796,154)
Year to Date Encumbrance	<u>e</u>	0	0	0	0	0	0	
Current Month Activity	(C)	1,429	1,429	1,429	797,583	797,583	797,583	(796,154)
Year to Date Actual	(B)	1,429	1,429	1,429	797,583	797,583	797,583	(796,154)
Year to Date Allotment	<b>(Y</b> )	0	0	0	0	0	0	0
2023	2023	iscellaneous	S:		nterest	TURES:	<b>a</b> ::	2023:
Fiscal Year:	Budget Fiscal Year:	REVENUES State Sources - Miscellaneous Revenues	TOTAL REVENUES:	TOTAL REV AND TRANSFERS-IN:	EXPENDITURES Bond Principal / Interest	TOTAL EXPENDITURES:	TOTAL EXPD AND TRANSFERS OUT:	Net for Fiscal Year 2023:

User ID: ddecker Report ID: AD-FN-GL-003

Run Date: 11 Aug 2022 % of Time Remaining: 91.7

Idaho Transportation Department

STATEMENT OF REVENUES AND EXPENDITURES

BUDGET TO ACTUAL

FOR THE FISCAL YEAR TO DATE - FOR THE PERIOD ENDED 7/31/2022

Fund: 0373 TECM Capital Project Fund

		Year to Date	Year to	Current Month	Year to Date	Variance Favorable /	Percent	Annual	Appropriation	Percent
(7)	2023	Allotment	Date Actual	Activity	Encumbrance	Unfavorable	variance	Appropriation	Balance	Kemaining
7	Budget Fiscal Year: 2023	(A)	(B)	(C)	(D)	$(\mathbf{E} = \mathbf{A} - \mathbf{B} - \mathbf{D})  (\mathbf{F} = \mathbf{E} / \mathbf{A})$	$(\mathbf{F} = \mathbf{E} / \mathbf{A})$	( <del>O</del> )	(H = G - B - D) $(I = H / G)$	(I = H / G)
1										
CO	State Sources - Miscellaneous Revenues	0	6,670,334	6,670,334	0	6,670,334	% 00.0	0	(6,670,334)	0.00 %
		0	6,670,334	6,670,334	0	6,670,334	0.00 %	0	(6,670,334)	0.00 %
		0	6,670,334	6,670,334	0	6,670,334	0.00 %	0	(6,670,334)	0.00 %
		0	6,754,018	6,754,018	0	(6,754,018)	0.00 %	0	(6,754,018)	0.00 %
	TOTAL EXPENDITURES:	0	6,754,018	6,754,018	0	(6,754,018)	0.00 %	0	(6,754,018)	0.00 %
		0	6,754,018	6,754,018	0	(6,754,018)	0.00 %	0	(6,754,018)	0.00 %
Net for Fiscal Year 2023:	_	0	(83,684)	(83,684)		(83,684)		0	83,684	

AD-FN-GL-003 ddecker Report ID: User ID:

11 Aug 2022

91.7 Remaining: % of Time Run Date:

Idaho Transportation Department

STATEMENT OF REVENUES AND EXPENDITURES

BUDGET TO ACTUAL

FOR THE FISCAL YEAR TO DATE - FOR THE PERIOD ENDED 7/31/2022

Percent Remaining

Appropriation Balance

Percent Annual
Variance Appropriation

(I = H/G)

 $(\mathbf{H} = \mathbf{G} - \mathbf{B} - \mathbf{D})$ 

9

F = E / A

0.00 %

(5,319,484)

0

0.00 %

0.00 %

(5,319,484)

0

0.00 %

0.00 %

(5,319,484)

0

0.00 %

0.00%

(5,298,843) (5,298,843)

0

0.00 %

0.00 %

0.00 %

0

0.00 %

(5,298,843)

0

0.00 %

(20,641)

0

Fund: 0374 GAR	GARVEE Capital Project Fund	roject Fund					
Fiscal Year:	2023	Year to Date Allotment	Year to Date Actual	Current Month Activity	Year to Date Encumbrance	Variance Favorable / Unfavorable	
Budget Fiscal Year: 2023	r: 2023	(A)	(B)	(C)	<u>(D</u>	$(\mathbf{E} = \mathbf{A} - \mathbf{B} - \mathbf{D})$	F
REVENUES							
State Sources - Miscellaneous Revenues	fiscellaneous		0 5,319,484	5,319,484	0	5,319,484	-
TOTAL REVENUES:	ES:		0 5,319,484	5,319,484	0	5,319,484	-
TOTAL REV AND TRANSFERS-IN:	•		0 5,319,484	5,319,484	0	5,319,484	-
EXPENDITURES							
Capital Projects			0 5,298,843	5,298,843	0	(5,298,843)	
TOTAL EXPENDITURES:	ITURES:		0 5,298,843	5,298,843	0	(5,298,843)	
TOTAL EXPD AND TRANSFERS OUT:	8 ::		0 5,298,843	5,298,843	0	(5,298,843)	
Net for Fiscal Year 2023:	2023:		0 20,642	20,642		20,641	_

User ID: ddecker Report ID: AD-FN-GL-003

Run Date: 11 Aug 2022 % of Time Remaining: 91.7

# Idaho Transportation Department

### STATEMENT OF REVENUES AND EXPENDITURES

BUDGET TO ACTUAL

FOR THE FISCAL YEAR TO DATE - FOR THE PERIOD ENDED 7/31/2022

Fund: 0375 GARVEE Debt Service Fund

Fiscal Year: 2023	Year to Date Allotment	Year to Date Actual	Current Month Activity	Year to Date Encumbrance	Variance Favorable / Unfavorable	Percent Variance	Annual Appropriation	Appropriation Balance	Percent Remaining
Budget Fiscal Year: 2023	<b>(</b> Y)	(B)	· (2)	ê	$(\mathbf{E} = \mathbf{A} - \mathbf{B} - \mathbf{D})  (\mathbf{F} = \mathbf{E} / \mathbf{A})$	$(\mathbf{F} = \mathbf{E} / \mathbf{A})$	9	$(\mathbf{H} = \mathbf{G} - \mathbf{B} - \mathbf{D})$	(I = H / G)
REVENUES									
State Sources - Miscellaneous Revenues	0	7,349	7,349	0	7,349	0.00 %	0	(7,349)	0.00 %
TOTAL REVENUES:	0	7,349	7,349	0	7,349	0.00 %	0	(7,349)	0.00 %
TRANSFERS-IN									
Operating	0	1,781,815	1,781,815	0	1,781,815	0.00 %	0	(1,781,815)	0.00 %
TOTAL TRANSFERS-IN:	0	1,781,815	1,781,815	0	1,781,815	0.00 %	0	(1,781,815)	0.00 %
TOTAL REV AND	•						¢		
TRANSFERS-IN:	0	1,789,164	1,789,164	0	1,789,164	0.00 %	0	(1,789,164)	0.00 %
EXPENDITURES									
Bond Principal / Interest	0	47,772,321	47,772,321	0	(47,772,321)	0.00 %	0	(47,772,321)	% 00.0
TOTAL EXPENDITURES:	0	47,772,321	47,772,321	0	(47,772,321)	0.00 %	0	(47,772,321)	0.00 %
TOTAL EXPD AND									
TRANSFERS OUT:	0	47,772,321	47,772,321	0	(47,772,321)	0.00 %	0	(47,772,321)	0.00 %
Net for Fiscal Year 2023:	0	0 (45,983,157)	(45,983,157)		(45,983,157)		0	45,983,157	

AD-FN-GL-003 11 Aug 2022 ddecker Report ID: % of Time Run Date: User ID:

Idaho Transportation Department STATEMENT OF REVENUES AND EXPENDITURES

**BUDGET TO ACTUAL** 

FOR THE FISCAL YEAR TO DATE - FOR THE PERIOD ENDED 7/31/2022

**State Aeronautics Fund** Fund: 0221

91.7

Remaining:

Fund. 0441 State Aviolianties Fund	_								
Fiscal Year: 2023	Year to Date Allotment	Year to Date Actual	Current Month Activity	Year to Date Encumbrance	Variance Favorable / Unfavorable	Percent Variance	Annual Appropriation	Appropriation Balance	Percent Remaining
Budget Fiscal Year: 2023	<b>(A)</b>	(B)	<u>(C</u>	(D)	$(\mathbf{E} = \mathbf{A} - \mathbf{B} - \mathbf{D})  (\mathbf{F} = \mathbf{E} / \mathbf{A})$	$(\mathbf{F} = \mathbf{E} / \mathbf{A})$	( <u>G</u> )	$(\mathbf{H} = \mathbf{G} - \mathbf{B} - \mathbf{D})$	$(\mathbf{I} = \mathbf{H} / \mathbf{G})$
REVENUES									
Federal Sources - FAA	25,000	6,752	6,752	0	(18,248)	-72.99%	668,500	661,748	% 66.86
State Sources - Miscellaneous	8,467	28,585	28,585	0	20,118	237.60 %	341,000	312,415	91.62 %
Interagency Sources -	19,000	21,324	21,324	0	2,324	12.23 %	254,900	233,577	91.63 %
TOTAL REVENUES:	52,467	26,660	56,660	0	4,194	7.99 %	1,264,400	1,207,740	95.52 %
TRANSFERS-IN									
Operating	167,717	359,247	359,247	0	191,530	191,530 114.20 %	2,200,000	1,840,753	83.67 %
TOTAL TRANSFERS-IN:	167,717	359,247	359,247	0	191,530	114.20 %	2,200,000	1,840,753	83.67 %
TOTAL REV AND TRANSFERS-IN:	220,184	415,907	415,907	0	195,724	88.89 %	3,464,400	3,048,493	87.99 %
EXPENDITURES									
Permanent Staff Salaries	72,035	70,651	70,651	0	1,384	1.92 %	936,843	866,192	92.46 %
Board, Hourly, OT, Shift Diff	13.900	15.986	15.986	0	(2.086)	-15.01%	77.700	61.714	79.43 %

### Technology Equipment Expense Technology Operating Expense Board, Hourly, O.I., Shift Diff Out of State Travel Expense Trustee & Benefit Payments Capital Equipment Expense TOTAL EXPENDITURES: Capital Facilities Expense In State Travel Expense Operating Expense Fringe Benefits

I O I ME EMI EMENT OMES.	TOTAL EXPD AND TRANSFERS	.11	Net for Fiscal Year 2023:
	TOTAL EXPD	OUT:	Net for Fiscal Y

(12,686,321)	(12,982,851)		297,353		(213,663)	(213,663)	(593,882)	I
15,734,814	16,447,251	12.48 %	101,629	82,866	629,570	629,570	814,066	
15,734,814	16,447,251	12.48 %	101,629	82,866	629,570	629,570	814,066	
11,325,711	11,803,469	-64.74%	(187,758)	0	477,758	477,758	290,000	
1,201,312	1,283,682	12.14 %	11,380	82,370	0	0	93,750	
226,000	226,000	0.00%	0	0	0	0	0	
14,000	14,000	0.00%	0	0	0	0	0	
1,531,551	1,554,955	92.19 %	276,187	203	23,201	23,201	299,591	
40,046	47,934	-148.28%	(4,711)	293	7,595	7,595	3,177	
26,898	26,898	100.00 %	1,650	0	0	0	1,650	
83,524	87,613	48.43 %	3,840	0	4,089	4,089	7,929	
357,866	388,157	5.44 %	1,743	0	30,291	30,291	32,034	
61,714	77,700	-15.01%	(2,086)	0	15,986	15,986	13,900	
866,192	936,843	1.92 %	1,384	0	70,651	70,651	72,035	
	866,192 61,714 357,866 83,524 26,898 40,046 1,531,551 14,000 226,000 1,201,312 11,325,711 15,734,814 15,734,814	1, 11, 15, 15, 15, 15, 15, 15, 15, 15, 1	936,843 77,700 388,157 87,613 26,898 47,934 1,554,955 1,14,000 226,000 1,283,682 1,11,803,469 11,1603,469 11,6	1.92 % 936,843  -15.01% 77,700  5.44 % 388,157  48.43 % 87,613  100.00 % 26,898  -148.28% 47,934  92.19 % 1,554,955  10.00 % 226,000  12.14 % 1,283,682  1,-64.74% 11,803,469  12.48 % 16,447,251  12.48 % 16,447,251  15,66	1,384       1.92 %       936,843         (2,086)       -15.01%       77,700         1,743       5.44 %       388,157         3,840       48.43 %       87,613         1,650       100.00 %       26,898         (4,711)       -148.28%       47,934         276,187       92.19 %       1,554,955       1,         0       0.00 %       226,000       11,380       12.14 %       1,283,682       1,         11,380       12.14 %       1,283,682       1,       11,         101,629       12.48 %       16,447,251       15,         297,353       (12,982,851)       (12,66	0 (2,086) -15.01% 77,700 0 (2,086) -15.01% 77,700 0 (1,743) 5.44% 388,157 0 (3,840) 48.43% 87,613 0 (4,711) -148.28% 47,934 203 276,187 92.19% 1,554,955 1, 0 (0.00% 14,000 0 (0.00% 14,000 0 (187,758) -64.74% 11,803,469 11, 82,866 101,629 12.48% 16,447,251 15,	70,651       0       1,384       1.92 %       936,843         15,986       0       (2,086)       -15.01%       77,700         30,291       0       1,743       5.44 %       388,157         4,089       0       1,650       100.00 %       26,898         7,595       293       (4,711)       -148.28%       47,934         23,201       203       276,187       92.19 %       1,554,955       1,         0       0       0       0       14,000       14,000       1,         0       82,370       11,380       12.14 %       1,283,682       1,         477,758       0       (187,758)       -64.74%       11,803,469       11,         629,570       82,866       101,629       12.48 %       16,447,251       15,         (213,663)       297,353       (12,982,851)       (12,66	70,651       70,651       0       1,384       1.92 %       936,843         15,986       15,986       0       (2,086)       -15,01%       77,700         30,291       30,291       0       1,743       5.44 %       388,157         4,089       4,089       0       3,840       48.43 %       87,613         0       0       0       1,650       100.00 %       26,898         7,595       7,595       293       (4,711)       -148,28%       47,934         23,201       23,201       203       276,187       92.19 %       1,554,955       1,         0       0       0       0       0       14,000       14,000       14,000       14,000         0       0       0       0       0       0       0       0       226,000       11,000       12,14 %       11,283,682       11,         477,758       477,758       477,758       477,758       477,496       11,803,469       11,         629,570       629,570       82,866       101,629       12.48 %       16,447,251       15,         629,570       629,570       82,866       101,629       12,48 %       16,447,251       15,



ITD 2210 (Rev. 10-13)

	ion lewed By LSS
Chase Croft  Preparer's Name Chase Croft  Preparer's Title Chase Croft  Subject  Non-Construction Professional Service Contracts issued by Business & Support Management  Key Number N/A  District N/A  Route Number N/A	
Chase Croft  Preparer's Name Chase Croft  Preparer's Title Chase Croft  Subject  Non-Construction Professional Service Contracts issued by Business & Support Management  Key Number N/A  District N/A  Route Number N/A	
Preparer's Name Chase Croft Preparer's Title Grants/Contracts Officer CC  Subject Non-Construction Professional Service Contracts issued by Business & Support Management Key Number N/A N/A N/A N/A N/A	
Subject  Non-Construction Professional Service Contracts issued by Business & Support Management  Key Number District Route Number  N/A N/A N/A	
Non-Construction Professional Service Contracts issued by Business & Support Management  Key Number District Route Number  N/A N/A N/A	
Key Number District Route Number N/A N/A N/A	
N/A N/A N/A	
Background Information	
Background information	
Business and Support Management section did not execute any professional service agreements d the previous month.  Recommendations	luring
Information only	
Board Action	
Approved Deferred	
☐ Other	



ITD 2210 (Rev. 10-13)

AFION US					
Meeting Date Sep	otember 22, 2022				
Consent Item	Information Item	$\boxtimes$	Amount of Presentation Ti	ime Needed	
Presenter's Name			Presenter's Title	Initials	Reviewed By
Justin Collins			Financial Mgr., FP&A	JC	LSS
Preparer's Name			Preparer's Title	Initials	
Colleen Wonacott			Sr. Planner - Programming	CW	
Collecti Worldcott			Of a larmer - 1 Togramming	CVV	
Subject					
•			am Funding Through September	6th	
Key Number	District		Number		
N/A	N/A	N/A			
Background Infor	rmation				
of Obligation Author Infrastructure General Programs, \$45 mill carried over from Infrastructure apportionments we million. Final FY22 The exhibits on the by program throug	prity Not Used By Orieral Funds carried or lion IIJA Bridge format year in the Transand General Funds Investment and Jobere allocated via the 2 obligation authority of following page sum h September 6, 2025	ther Sover from the control of the c	is \$512.6 million after receipt of tates on August 29th. This included in the Local Urban and General Fund) funds, and \$39 mill tion Management Area, Local Urban included in the apportionment (IIJA) was signed on November 1 opriations Act. Idaho received ap 9.4% of apportionments.	des \$2 million of nd Off-System E lion COVID Rel ban, and SHS F ts detailed below 15, 2021. Additi oportionments of	f <i>Highway</i> Bridge <i>ief</i> Funds Programs. v. onal f \$468.4
Recommendation For Information	IS				
Board Action					
Approved	Deferred				
II I Othor					



### Exhibit One Actual Formula Funding for FY2022

Per IIJA FY2022 – Total Year	
Federal Aid Only	\$382,419
Including Match	\$412,846
Per Apportionments + COVID + Hwy Infra.	
Federal Aid Only	\$467,044
Including Match	\$504,175
Obligation Limits through 9/30/2022	
Federal Aid Only	\$512,628
Including Match	\$552,184

Notes:

- 1. All dollars in Thousands
- 2. 'Approved Program' amounts from the August 2022 Highway Funding Plan.
- Apportionment and Obligation Authority amounts reflect available funds via federal notices received through 0/6/2022

### Exhibit Two Allotments of Available Formula Funding w/Match and Amount Remaining

		<del>-</del>
Program	Allotted Program Funding through 9/6/2022	Program Funding Remaining as of 9/6/2022
All Other SHS Program	\$378,612	\$107,111
GARVEE Formula Debt Service*	\$65,925	\$0
State Planning and Research*	\$8,278	\$728
Metropolitan Planning*	\$3,040	\$0
Railroad Crossings	\$4,914	\$159
Transportation Alternatives (Urban/Rural)	\$5,287	\$1,198
Recreational Trails	\$1,711	\$926
STBG - Local Urban+	\$15,304	\$4,759
STBG - Transportation Mgt. Area	\$16,103	\$3,848
Transportation Alternatives (TMA)	\$1,074	\$146
STBG – Local Rural	\$21,637	\$1,813
Local Bridge*	\$12,662	\$6,350
Off System Bridge*	\$7,063	\$491
Local Safety	\$10,574	\$1,338
Total	\$552,184	\$128,868

Notes:

- 1. All dollars in Thousands.
- 2. Allotments based on the August 2022 Highway Funding Plan.
- 3. Funding amounts include match and reflect total formula funding available.
- 4. Data reflects both obligation and de-obligation activity through September 6th.
- \* These programs are provided 100% Obligation Authority. Other programs are reduced accordingly.



Meeting Date Sep	otember 22, 2022				
Consent Item	Information Item		Amount of Presentation Time	e Needed 10	) minutes
Presenter's Name			Presenter's Title	Initials	Reviewed By
Caleb Lakey/Vince	: Trimboli		D3 Adminstrator/P&D Manager	VT	,
Preparer's Name			Preparer's Title	Initials	-
Aaron Bauges			Planning & Scoping Supervisor	ASB	
			<u> </u>		J
Subject	AD DD DEL OTUDA		/ON 00		
·	AR RD PEL STUDY				
Key Number	District		Number 4		
ORN 23630	3	SH-4	4		
Background Infor	mation				
This project aims to in Star, Idaho.	o improve the safety	y and r	nobility of SH-44 from I-84 east to t	he intersection	on of Star Rd
worked on the SH- department adopte as the Preferred A alternate route opt alternate route put To mitigate the ren separate projects. environmental clea Planning & Enviror evaluate the west put This PEL Study wi construction phasis phases, with the find design, and R/W a The anticipated co	44; CORRIDOR ST ed the City of Middle Iternative in ITD's E ion from their adopte ITD's study in direct moval of the alternat This approach will a trance from Ballanty mental Linkage (PE portion of the original I include determining of improvements est phase being the cquisition. The last st for the PEL Study	TUDY, eton's a nvironied conflict conflict conflict conflict conflict conflict conflict corrigular	e providing direct access to downto JCT I-84 TO EAGLE, KN 07827 production of Iternate route plan within the corridmental Assessment. However, the imprehensive plan in September 202 ict with the locally adopted comprehe, ITD plans to reexamine the existing eastern portion of the SH-44 Corrad to Star Road. District 3 is seeking do to the ITIP Early Development Fedor along SH-44 from I-84 to Star Fernatives and alignments, identifying community outreach activities. This and the second phase will be Envirously be construction.  M with a planned 12-18 month projectives by District 3 in the Draft FY23-19-19.	oject since 19 dor study and City removed 1. Removing nensive plan.  Ing corridor in ridor Study to g approval to Program in F Road.  impacts, pot project will p nensive duration.	ential roceed in selected it larance,
Recommendation	s				
Approval of resolut	ion on page 81.				

RES. NO. WHEREAS, the Idaho Transportation Board supports the Idaho Transportation ITB22 Department's mission of safety, mobility, and economic opportunity; and

WHEREAS, Board Policy 4031 allows, upon request, the addition of projects into the Early Development Program of the Idaho Transportation Investment Program (ITIP); and

WHEREAS, SH-44 serves as a primary east/west corridor providing direct access to downtown Boise; and

WHEREAS, there is a need to address the safety and mobility concerns and to modernize and update the roadway; and

WHEREAS, the Idaho Transportation Department has recognized a need for agency coordination, alternatives screening, environmental analysis, access control measures and public outreach through a Planning and Environmental Linkage (PEL) Study to narrow possible alternatives for this complex corridor; and

WHEREAS, having a completed PEL Study provides flexibility and reduces the schedule and timing risks associated with complex construction projects.

NOW THEREFORE BE IT RESOLVED, that the Draft FY2023-2029 Idaho Transportation Investment Program (ITIP) includes the SH-44, I-84 TO STAR RD PEL STUDY, CANYON CO in the Early Development Program at a cost of \$3M, using funds already identified and programmed by District 3 in the Draft FY23-29 ITIP.



- ION					
Meeting Date Sep	otember 22, 2022				
Consent Item	Information Item	1 🗌	Amount of Presentation Time	Needed 10	) minutes
Presenter's Name			Presenter's Title	Initials	Reviewed By
Caleb Lakey/Vince	ent Trimboli		D3 Administrator/P&D Manager	VT	<u> </u>
Preparer's Name			Preparer's Title	Initials	[
Aaron Bauges			Planning & Scoping Supervisor	ASB	
Subject					
•			NTAL RE-EVAL, EMMETT		
Key Number	District		Number		
23175	3	SH-16	6		
Background Info	rmation				
			improve safety and mobility on the no 44 to SH-52 in Emmett.	orthern sect	tion of the
seen a significant Continued growth northern section of Since a previous s more and more de	increase in traffic vo and the new extens f the corridor. study in 2004, there emand on the State I	olumes, sion froi are sev Highwa	nuter route for the greater Treasure \( \), along with increases in the number m I-84 to US-20/26 will only increase veral new housing developments along System. Local land use officials along and requests to access the highways.	and severite demand the demand the sound this corring this corring develope	y of crashes. nrough the idor, placing ers regularly
increased as well.  District 3 is seekin  Development Prog	g approval to add th gram in FY2023. Thi	nis NEF is NEP	PA (National Environmental Policy Ad A Study will re-evaluate a previous s determining alternatives and alignme	ct) Study to	the ITIP Early eted and
access control me		al const	truction phasing of roadway improve		
			3M with a planned 12-18 month proj ed in FY23 by District 3 in the Draft F		
Recommendation	าร				
Approval of resolu					
Approval of resolu	non on page oo.				

RES. NO. WHEREAS, the Idaho Transportation Board supports the Idaho Transportation ITB22 Department's mission of safety, mobility, and economic opportunity; and

WHEREAS, Board Policy 4031 allows, upon request, the addition of projects into the Early Development Program of the Idaho Transportation Investment Program (ITIP); and

WHEREAS, SH-16 serves as a primary north south route; and

WHEREAS, this corridor has seen immense growth; and

WHEREAS, this corridor has seen an increase in crashes due to increased volume and mix of recreation traffic, commercial trucks, and commuter traffic; and

WHEREAS, there is a need to address the safety and mobility concerns and to modernize and update the roadway structure; and

WHEREAS, the Idaho Transportation Department has recognized a need for updating data collection, agency coordination, alternatives screening, environmental analysis, and public outreach through the National Environmental Policy Act (NEPA) Study in order to update the prior Environmental Analysis (EA) completed and approved in 2004 and Finding of No Significant Impacts (FONSI); and

WHEREAS, having a completed NEPA Study provides flexibility and reduces the schedule and timing risks associated with complex projects; and

WHEREAS, having a completed NEPA Study allows for right-of-way acquisition and the construction of individual projects.

NOW THEREFORE BE IT RESOLVED, that the Draft FY2023-2029 Idaho Transportation Investment Program (ITIP) includes, SH-16, SH-44 TO JCT SH-52 ENVIRONMENTAL RE-EVAL, EMMETT NEPA Study in the Early Development Program at a cost of \$3M, using funds already identified and programmed by District 3 in the Draft FY23-29 ITIP.

### TO AHO

### **Board Agenda Item**

ITD 2210 (Rev. 10-13)

AFTON US					
Meeting Date Sep	otember 22, 2022				
Consent Item	Information Item		Amount of Presentation Time I	Needed 15	minutes
Presenter's Name			Presenter's Title	Initials	Reviewed By
	ovo Kuisti				LSS
Dan McElhinney/D	ave Kuisti		COO/HWYS CN-OPS Div. Admin.	dm	
Preparer's Name			Preparer's Title	Initials	
Jared Holyoak			State Estimating Manager - PM II	jh	
Subject					
•	g Construction Cost	Trend	s Update		
Key Number	District	Route I	Number		
Background Infor	mation				
topic at the Board's presentation will in review of ITD projectivems, and what step programming for 20 ITD and AGC of Id.  Our Program Mana assist in their estimate recommendations, consideration month. We also request the trends and project.  We have held 2% of programming with a Attached are lists of the programming with a step programmin	s request to outline form the Board on vect bidding trends in eps the ITD team is 022 forward.  The properties of the properties of the ITD team is 022 forward.  The properties of the properties of the ITD team is 022 forward.  The properties of the properties of the properties of the properties of the ITD team is 022 forward.  The properties of the ITD team is 02	possibwhat na 2020-taking our propertions, ended to be calculated as the case of the case	d April meeting presentations with an le inflation impacts on project constructional transportation economists are 2022, highlights of major projects and to consider these trends in our projects monthly for price indexing or specific monthly district estimators and projects with details, cost recommens to a statewide bid details, cost recommens the statewide bid details, and up-to-date cost details are project at least annually based on the get per year to allow for inflation and years to account for price fluctuations are projects with bid openings since Omber 15, 2022 being monitored.	ction estimate currently and major conct estimate pecification roject manardations, full ata and treed most currence we are projects.	eates. Our dvising, a estruction s and changes.  agers to ending ends for ent market posing
Recommendation	s				
For informational p	urposes.				
Board Action					
☐ Approved ☐	Deferred				
☐ Other					

Page 1 of 1 84

### **STATE INFRASTRUCTURE PROJECTS BID SINCE OCTOBER 2021**

			Bid Vs
	KN / Location	<b>Engineer Estimate</b>	EE
2021-10		\$44,501,318	88%
KN 19948	I-90, ELIZABETH PARK OPASS, SHOSHONE CO	\$8,087,758	97%
KN 20244	I-90, DIVISION ST IC OPASS, KELLOGG	\$10,052,822	95%
KN 20439	FY 22 D4 Bridge Repair, Minidoka & Cassia County	\$766,618	96%
KN 20564	D4 1 NON COM SEAL COATS, Various County	\$3,579,975	84%
KN 20587	US 93, Grandview to Blue Lakes, Twin Falls County	\$929,467	171%
KN 20623	Big Wood Rv Br, Gooding County	\$2,216,324	114%
KN 21890	SH-78, INT SH-167, IMPROVEMENTS	\$529,956	102%
KN 22888	SH3, GOOSEHAVEN RD TO ROUND LAKE RD, BENEWAH CO	\$17,982,066	72%
KN 23064	Recessed Pavement Marking Pilot	\$356,333	81%
2021-11		\$121,417,687	94%
KN 09294	THORN CR RD TO MOSCOW, LATAH COUNTY	\$63,753,554	90%
KN 19195	US-95 BRIDGES - POTLATCH	\$3,987,998	112%
KN 19526	US-95 BRIDGES - POTLATCH	\$2,670,968	103%
KN 19653	US-95 BRIDGES - POTLATCH	\$3,822,855	126%
KN 19848	SH24 & SH25, City of Rupert, Minidoka County	\$4,270,313	115%
KN 19916	US95 LABROSSE HILL ST TO ALDERSON LN, BONNERS FERRY	\$11,418,853	101%
KN 19960	Blue Lakes Blvd; Poleline Rd to Perrine Br, Twin Falls County	\$2,334,505	123%
KN 20032	US-95, Culdesac Canyon Passing LN, PH 3, Nez Perce Co	\$14,652,507	76%
KN 20379	US-26, CLARK HILL REST AREA TURN LNS, BONNEVILLE COUNTY	\$1,960,507	112%
KN 20411	US-26, ANTELOPE FLATS PASSING LANE, BONNEVILLE COUNTY	\$4,130,415	97%
KN 20428	SH-21, Technology Way to Surprise Way, Ada County	\$3,107,643	63%
KN 20446	US-95, COCOLALLA LOOP RD TO WESTMOND RD, BONNER CO	\$1,432,498	95%
KN 20491	FY22 D1 BRIDGE REPAIR	\$1,812,293	121%
KN 20676	SH-200, PACK RV TO TRESTLE CR	\$1,012,779	107%
KN 23350	190 Mullan to Montana St Ln, Shoshone Co	\$1,050,000	100%
2021-12		\$15,972,373	90%
KN 19134	US-93, 100 SOUTH RD, JEROME COUNTY	\$13,372,213	86%
KN 21938	IRONWOOD TO SH53 SIGNAL UPGRADES, KOOTENAI CO	\$2,600,160	115%
2022-01		\$18,548,317	80%
KN 20403	SH-21, LOWMAN to SOUTH AVALANCHE GATES, BOISE CO.	\$2,701,966	96%
KN 20552	SH-3, CLEMENHAGEN ROAD TO DEARY, LATAH COUNTY	\$1,984,701	72%
KN 20788	SH-16, I-84 TO US 20/26, & SH-44 IC DEMOLITION PACKAGE	\$559,887	75%
KN 21831	SH-34. Soda Springs to Conda, Caribou County	\$2,579,427	112%
KN 21849	SH-45, Jct SH-78 to Deer Flat Rd, Canyon County	\$8,331,227	66%
KN 21901	D2 FY23 SEALCOATS	\$1,114,343	76%
KN 23332	WEST SIDE RD TO WAYAN LOOP RD	\$1,276,765	91%
2022-02		\$32,447,144	93%
KN 20266	SH-44, INT SH-16 TO LINDER RD, ADA CO.	\$6,677,218	84%
	SH-31, Overlay and Guardrail Upgrade	\$10,423,649	102%
KN 20693	Marley Rd to Jim Byrne Slough, Lincoln County	\$5,521,389	81%
	US-30, NOUNAN RD TO BENNINGTON	\$6,659,069	100%
	FY22 D5 Pavement Preservation, Power County	\$2,287,590	85%
KN 22792	I-90, GOLCONDA ACCESS ROAD IC WBL SHOSHONE COUNTY	\$878,229	107%

### **STATE INFRASTRUCTURE PROJECTS BID SINCE OCTOBER 2021**

		Bid Vs
KN / Location	<b>Engineer Estimate</b>	EE
2022-03	\$141,042,793	110%
KN 19358 US-20, INTERSECTION SH-47 IMPROVEMENTS, ASHTON	\$4,630,537	125%
KN 19973 I-84, DECLO POE EB	\$14,933,636	113%
KN 20589 I-86/I-15 System IC, Pocatello Bannock County	\$101,697,644	110%
KN 20597 FY22 W BINGHAM CO PAVEMENT PRESERVATION	\$5,240,176	78%
KN 20643 FY22 D5 BRIDGE REPAIR, VARIOUS COUNTIES	\$4,225,573	104%
KN 20704 US-12, Orofino to Greer, Clearwater and Lewis County	\$9,303,505	115%
KN 21977 FY22 D5 BRIDGE REPAIRS ON I-86	\$1,011,723	117%
2022-04	\$15,151,638	111%
KN 20405 FY22 D3 BRIDGE REPAIR	\$2,008,224	168%
KN 20420 Concrete Intersections, Idaho Falls, Bonneville	\$3,365,783	178%
KN 22647 SH-55, ROUND VALLEY TO CLEAR CR, VALLEY CO	\$8,154,658	73%
KN 23099 I-84 EXIT 25 IMPROVEMENT, CANYON CO	\$1,622,974	90%
2022-05	\$227,316,878	92%
KN 20227 PHYLLIS CANAL BR, NR MERIDIAN	\$3,368,380	110%
KN 20367 Phyllis Canal BR to SH-16, Ada County	\$9,306,714	99%
KN 20442 I-90, SH 41 INTERCHANGE, KOOTENAI CO	\$86,172,299	90%
KN 23121 US-95, SAGLE RD TO LONG BR INTERIM IMPRV. PH 2	\$5,156,883	94%
KN 23355 CRAIGMONT BUSINESS LOOP, LEWIS COUNTY	\$2,652,392	93%
KN 23408 SH-16, USTICK RD TO US-20/26, ADA AND CANYON COUNTY	\$69,339,859	99%
KN 23410 SH-16, I-84 TO FRANKLIN RD	\$51,320,352	83%
2022-06	\$83,938,968	112%
KN 20083 FT Hall IC #80 I-15 Bannock & Bingham Co.	\$19,905,237	150%
KN 20575 HAUSER LAKE RD TO N BRUSS RD, KOOTENAI CO	\$9,347,168	92%
KN 20645 I -90 CEDARS TO DUDLEY RD	\$14,649,966	105%
KN 22165 US-20/26, CHINDEN; I-84 to MIDDLETON RD	\$40,036,597	100%
2022-07	\$17,700,306	101%
KN 22665 SH-55, EAGLE ROAD; I-84 TO SH-44, ADA CO	\$17,700,306	101%
2022-08	\$65,143,760	98%
KN 20391 SH-11, FY23 TOP OF GREER GRADE TO WEIPPE	\$7,101,994	99%
KN 20675 184, KIMBERLY IC (SH-50), JEROME CO	\$16,238,202	122%
KN 20704 US-12, Orofino to Greer, Clearwater and Lewis County	\$10,949,796	102%
KN 21888 US-95, WHITEBIRD CR BR REPAIRS	\$5,527,429	56%
KN 22456 SH-46, INTERSECTION EAST 2000 SOUTH	\$924,216	110%
KN 22544 I-86, UPRR Bridge, Pocatello Bannock County	\$18,858,124	87%
KN 22709 D4 Luminaire Repair, Twin Falls County	\$992,577	83%
KN 23270 I-84 Galloway Rd Underpass Repair, I-84 Robinson Rd Overpass Repair & I-184 G		153%
KN 23356 FY23 D2 NON COMMERCE PAVEMENT RESTORATION	\$3,363,678	93%
KN 23564 CITY OF PRESTON SEAL COAT	\$603,102	72%
Grand Total	\$783,181,181	98%

					ITD 90 Day Look Ahead Bidding Forecast	orecast		
			STA	TE HIGHW	AY SYSTEM PROJECTS LIKEL	MBER 2022 (SEPTEMBER 2022 90 Day Look	Ahead)	
District	Key#	Route #	Beg MP	End MP	Project Location*	Work Type	Budget (1000s)	Approx Bid Date**
1	-	SH 53	8.2	9.3	N LATAH ST TO MP 9.3, RATHDRUM		4,300	November
н	23556	US 95	522.0	538.5	SH 1 TO CANADIAN BORDER SEALCOAT	Seal Coat	1,700	October
П	20641	SH 53	12.9	13.1	SH 53, INT N RAMSEY RD, KOOTENAI CO	Intersection Improvements (expected signal)	2,700	November
н	20662	US 95	492.8	493.3	US 95, MCARTHUR LAKE, BOUNDARY CO	Reconstruction and Bridge Replacement (expected retaining wall construction)	12,000	October
н	22772	1 90	54.0	58.5	BIG CREEK TO MP 58.5, SHOSHONE CO	Pavement Rehabilitation & Resurfacing	7,000	September
11	20684	190	58.2	60.72	OSBURN TO W WALLACE, SHOSHONE CO	Concrete Pavement Resurfacing	18,000	November
1	23041	US 95	492.5	492.5	US 95, SPOKANE RV BRIDGE REPAIRS, KOOTENAI CO	Bridge Deck Repair	3,500	October
н	20678	Various	0.0	0.0	STATE, FY23 D1 BRIDGE REPAIR	Bridge Deck Repair	3,500	October
1	20121	US 2	475.1	475.8	BNSF RR UNDERPASS, SANDPOINT	Reconstruction and Realignment	4,000	September
2	23567	US 95	193.5	196.5	ROCK FALL MITIGATION, IDAHO COUNTY	Rockfall Mitigation	1,500	October
2	19377	US 12	121.4	130.3	US 12, LOCHSA RANGR STATION TO HOLLY CR TURNOUT, IDAHO CO	Minor Widening (expected culvert replacem	12,000	September
2	20513	US 12	1.9	2.2	CLEARWATER RV MEMORIAL BR, NEZ PERCE CO	Bridge Replacement	36,000	October
2	23090	US 95	306.5	308.0	AHT'WY INTERCHANGE AND PLAZA, NEZ PERCE CO	Interchange	25,000	November
3	20506	SH 55	0.0	0.1	SH 55C, STATE ST TO PAYETTE RV BR, BOISE CO	Pavement Rehabilitation & Resurfacing	16,000	October
3	23270	184	21.7	21.7	GALLOWAY ROAD UNDERPASS REPAIR (Comp 23455 & 23457)	Bridge Repair	200	October
3	23455	184	39.0	39.0	ROBINSON ROAD OVERPASS REPAIR (Comp 23270 & 23457)	Bridge Repair	200	October
က	23457	1 184	3.1	3.1	ORCHARD ST OVERPASS REPAIR (Comp 23270 & 23455)	Bridge Repair	100	October
3	20536	SH 44	Varies	Varies	US 20/26 & SH 44 MILL & INLAY	Seal Coat	3,200	November
3	23331	SH 21	47.6	59.3	SH 21, MORES CREEK SUMMIT TO BEAVER CR SUMMIT, BOISE CO	Pavement Rehabilitation & Resurfacing	2,000	November
3	22228	US 95	0.0	16.7	OREGON LN TO WEIGH STATION	Pavement Rehabilitation & Resurfacing	18,000	November
3	21967	184	26.7	26.7	I 84, FY23 D3 W BRIDGE REPAIRS	Bridge Deck Repair	1,100	November
4	20423	Various	0.0	0.0	STATE, FY23 D4 SEAL COATS	Seal Coat	3,700	October
4	20478	SH 75	112.8	114.4	SH 75, BELLEVUE TO HAILEY, BLAINE CO	Seal Coat	009	October
4	23044	US 93	50.0	20.0	US 93, PERRINE BR REPAIR, TWIN FALLS CO	Bridge Deck Repair	2,500	November
4	20171	184	201.0	207.7	KASOTA IC TO BURLEY IC WBL, MINIDOKA CO	Pavement Rehabilitation & Resurfacing	20,000	October
4	22254	Various	0.0	0.0	STATE, FY23b D4 BRIDGE REPAIR	Bridge Deck Repair	1,600	November
4	20637	Various	0.0	0.0	STATE, FY23 D4 BRIDGE REPAIR	Bridge Deck Repair	1,600	November
4	20566	Various	0.0	0.0	STATE, D4 #2 NON COM SEAL COATS	Seal Coat	3,400	October
2	23046	68 SN	23.3	23.3	US 89, BEAR RV BR REPAIR, BEAR LAKE CO (Comp 23047)	Bridge Deck Repair	200	September
2	23047	US 89	22.6	22.6	US 89, BEAR LAKE OUTLET CANAL BR, BEAR LAKE CO (Comp 23046)	Bridge Deck Repair	009	September
2	20415	115	90.3	111.9	I 15, FY23 E BINGHAM CO PAVEMENT PRESERVATION	Seal Coat	3,100	September
2	22684	115	6'62	90.4	I 15, FY23 D5 FORT HALL PAVEMENT PRESERVATION	Seal Coat	1,200	September
2	23471	115	20.8	21.1	DEVILS CREEK LANDSLIDE MITIGATION, ONEIDA CO	Rockfall Mitigation	1,500	August
9	20458	Various	0.0	0.0	STATE, FY23 D6 BRIDGE REPAIR	Bridge Deck Repair	2,500	September
9	20420	115 B	Varies	Varies	CONCRETE INTERSECTIONS, IDAHO FALLS	Intersection Improvements	3,500	October
9	20735	US 20B	1.4	1.5	YELLOWSTONE HWY & HOLMES MICROSEAL, I.F.	Seal Coat	2,200	October
9	22349	SH 33	335.4	335.4	SH 33, S FK TETON RV BRIDGE REPAIR, MADISON CO	Bridge Deck Repair	1,500	October
9	20435	Ш	387.0	395.0	US 20, BUFFALO RV BR TO ISLAND PK LDG OVERLAY (Comp 20486)	Pavement Rehabilitation & Resurfacing	2,000	September
9	20486	US 20	377.5	387.0	US 20, PINEHAVEN TO BUFFALO RV BR OVERLAY (Comp 20435)	Pavement Rehabilitation & Resurfacing	2,000	September

					ITD 90 Day Look Ahead Bidding Forecast	recast		
			100	OCAL HIGHWA	AAY SYSTEM PROJECTS LIKELY TO BE ADVERTISED SEPTEMBER 2022 - NOVEMBER 2022 (SEPTEMBER 2022 90 Day Look Ahead)	<b>MBER 2022 (SEPTEMBER 2022 90 Day Loo</b>	ok Ahead)	
District	Key#	Route #	Beg MP	End MP	Project Location*	Work Type	Budget (1000s)	Approx Bid Date**
LHTAC-1	22399	Local			SILVER VALLEY RD SAFETY IMPROVEMENTS, SHOSHONE CO	Safety Improvements	375	September
LHTAC-1	22397	Local			GUARDRAIL IMPROVEMENTS, LAKES HD	Guardrail Installation	1,500	September
LHTAC-2	22404	Local			LAKE RD SAFETY IMPROVEMENTS, GRANGEVILLE HD	Curve Improvements	1,100	September
LHTAC-5	22411	Local			S 5TH AVE SAFETY IMPROV, POCATELLO	ADA Upgrades, Signal Installation	250	September
						Turn Lane Installation, Intersection		
LHTAC-6	14024	Local			INT E 17TH ST & S WOODRUFF AVE, IDAHO FALLS	Improvements	4,250	October
					Approximate Budget:		\$ 7.475	



ITD 2210 (Rev. 10-13)

Meeting Date Sep	tember 22, 2022			
Consent Item	Information Item	Amount of Presenta	ation Time Needed	minutes
Presenter's Name		Presenter's Title	Initials	Reviewed By
Randy Gill		PMO Manager	rg	LSS
Preparer's Name		Preparer's Title	Initials	
Randy Gill		PMO Manager	rg	
Subject				
FFY 2022 ITD Red	istribution and End o	of Year Closeout and Local Publi	ic Agency End Of Yea	ır Plan
Key Number	District	Route Number		

### **Background Information**

This Board item is the follow up to the item presented in the August 2022 Board meeting by Financial Planning and Analysis Financial Manager, Justin Collins, titled 'FFY 2022 Redistribution of Federal Formula Funds. The purpose of this item is to inform the Board of the final Federal Fiscal Year (FFY) 22 Federal Formula Obligation Authority (OA) received from the Federal Highway Administration (FHWA) through redistribution and how it was distributed. This item also provides information to the Board on how the redistribution funds were used and information on the End Of Year (EOY) closeout for ITD and the Local Public Agencies (LPA's).

ITD received FFY 2022 redistribution funds on August 29, 2022 and it was distributed as shown on the attached Exhibit #1. ITD received a total of \$79,476,563 Federal Formula Funds.

Of the \$79,476,563 redistribution:

\$35,248,721 (without matching funds) brought existing OA from 92.47% to 100% of FFY2022 OA, and

\$44,277,842 (without matching funds) exceeded the FFY2022 OA by 9.44%.

The "To 100% OA" allotment distribution shown on exhibit #1 is based on existing Board Policy 4028 and federal regulations.

The "Above 100% OA" allotment distribution shown on exhibit #1 is based on the concept approved by the Board in August 2022 to distribute funds to Local Rural, Local Urban, TMA and ITD Programs.

As per the August 2022 approved Board Item, the amount over 100% OA was distributed with 12.6% of that total going to the local entities with populations less than 200,000. 6.3% went to the local rural entities with populations less than 5,000 and 6.3% went to the local urban entities with populations between 5,000 and 200,000. The Transportation Management Area (TMA) received the amount required by federal regulations.

The attached Exhibit #2a shows the projects that were obligated with ITD's share of redistribution and with other Federal Aid funds that were available to ITD at the end of FFY 2022 to close out the end of year.

Exhibit #2b is a summary of the Invest With Purpose Plan and how that plan is being executed.



ITD 2210 (Rev. 10-13)

The attached Exhibit #3 shows the FFY 2022 Local Public Agencies End of Year Plan and Prioritized Project List for Redistribution Obligation Authority. Based on priority, projects were obligated using the local share of OA to close out the year.

Per Board Policy 4011 and Administrative Policy 5011 the Director or designee is authorized to add/remove or advance/delay projects in the Idaho Transportation Investment Program (ITIP).

The attached Exhibit #4a shows program changes for FY23 projects using part of the 2023 funds available due to FY2022 redistribution. These changes are also included in the Draft FY23-29 ITIP being presented to the Board.

Other changes to the Draft FY2023-2029 ITIP that have happened since the Board approved the ITIP for public comment in June are also attached as Exhibit #4b. These changes are also included in the Draft FY23-29 ITIP being presented to the Board.

To ensure transparency, ratification of the changes made due to redistribution and other funds available for obligation to close out the FFY2022 and changes made to the Draft FFY2023 – 2029 ITIP is requested.

<b>-</b>	_						I — .	4		
~		n	n	m	Δr	nn	-	TI.	$\mathbf{a}$	ne
Re		vi			CI.	ıu	а	u	v	ΙIZ

ITD staff recommends ratificat and for the local public agenci	ion of the FY2022 redistribution and end of the year closeout plans for ITD ies.
Resolution on page 94.	
Board Action	
☐ Approved ☐ Deferred	
Other	

### September 2022 Board Item: FFY 2022 ITD Redistribution and End of Year Closeout and Local Public Agency End Of Year Plan Exhibit #1

### **FFY2022 REDISTRIBUTION TABLE 8-30-2022**

		TO 100% OA		Α	BOVE 100% OA		TOTA	L REDISTRIBUTI	ON
	FEDERAL		TOTAL	FEDERAL		TOTAL	FEDERAL		TOTAL
Program	FORMULA	MATCH	FUNDING	FORMULA	MATCH	FUNDING	FORMULA	MATCH	FUNDING
SHS Programs	26,504,144	1,953,355	28,457,499	37,264,339	2,746,382	40,010,721	63,768,483	4,699,737	68,468,220
GARVEE Formula Debt Service *			-			-	-	-	-
State Planning & Research *			-			-	-	-	-
Metropolitan Planning *			-			-	-	-	-
Railroad Crossings	638,882	-	638,882			-	638,882	-	638,882
Transportation Alternatives	902,361	66,233	968,594			-	902,361	66,233	968,594
Recreational Trails	235,071	-	235,071			-	235,071	-	235,071
STP - Local Urban	1,556,103	114,218	1,670,321	2,786,354	204,518	2,990,872	4,342,457	318,736	4,661,193
STP - Transportation Mgt Area	1,519,669	111,544	1,631,213	1,390,795	102,084	1,492,879	2,910,464	213,628	3,124,092
TAP - TMA	136,762	10,038	146,800		-	-	136,762	10,038	146,800
STP - Local Rural	2,409,267	176,840	2,586,107	2,786,354	204,518	2,990,872	5,195,621	381,359	5,576,980
Local Bridge *			-			-	-	-	-
Off System Bridge *			-			-	-	-	-
Local Safety	1,346,462	98,830	1,445,292				1,346,462	98,830	1,445,292
Total	35,248,721	2,531,059	37,779,780	44,227,842	3,257,503	47,485,345	79,476,563	5,788,562	85,265,125

### notes:

<sup>\*</sup> these programs are provided 100% Obligation Authority and do not participate in redistribution

<sup>\*\* \$79.476,563</sup> Redistribution of Obligation Authority notice was received from FHWA on August 29, 2022

### September 2022 Board Item: FFY 2022 ITD Redistribution and End of Year Closeout and Local Public Agency End Of Year Plan Exhibit #2

### FFY2022 ITD SHS REDISTRIBUTION & END OF YEAR CLOSEOUT 9-20-22

28,015,960 FY22 FUNDS TO OBLIGATE by End of FFY

28,457,499 FY22REDISTRIBUTION FUNDS to 100% OA with match (See Exhibit #1 To 100% OA Total Funding)

40,010,721 FY22 REDISTRIBUTION FUNDS OVER 100% with match (See Exhibit #1 Above 100% OA Total Funding

1,799,195 FY22 UNSPENT TAP FUNDS (Exchange FY22 with FY23)

98,283,375 TOTAL: FY 2022 FUNDS AVAILABLE to OBLIGATE for ITD SHS

### Exhibit #2a

DISTRICT	KEY NO	PROJECT NAME	PROGRAM	OBLIGATE FY22	CHANGE FY22	PROGRAM FY23	PROGRAM FY24	PROGRAM FY25	<u>NOTES</u>
1	20678	STATE, FY23 D1 BRIDGE REPAIR	Br Pres	4,032,264	(206,736)	4,239,000	-	•	FY 23 FA
1	20641	SH 53, INT N RAMSEY RD, KOOTENAI CO	Safety	3,946,682	385,682	3,561,000	-	-	FY 23 FA with Increase
1	20695	SH 53, N LATAH ST TO MP 9.3, RATHDRUM	Safety	7,024,224	469,224	6,555,000	-		FY 23 FA with Increase
1	23041	US 95, SPOKANE RV BRIDGE REPAIRS, KOOTENAI CO	B Pres	3,900,000	-	3,900,000	-	•	FY 23 FA
3	1004	SH 55, SMITH'S FERRY TO ROUND VALLEY	Safety	3,500,000	3,500,000	-	-	•	CO/QVR & CC (\$3.5M HP)
4	20423	STATE, FY23 D4 SEAL COATS	P Pres	5,756,915	1,979,831	3,777,084	-	•	FY 23 FA with Increase
4	19943	US 93, 300 SOUTH RD, JEROME CO	Safety	2,000,000	2,000,000	-	-	١	FY22 Increase in UT Railroad Funds (\$2M RR)
4	22254	STATE, FY23b D4 BRIDGE REPAIR	Br Pres	2,009,356	(864)	2,010,220			FY 23 FA
5	20415	I 15, FY23 E BINGHAM CO PAVEMENT PRESERVATION	P Pres	6,470,852	639,232	5,831,620	-	١	FY 23 FA with Increase
6	20458	STATE, FY23 D6 BRIDGE REPAIR	B Pres	3,671,425	173,425	3,498,000			FY 23 FA with Increase
6	22349	SH33, S FK TETON RV BRIDGE REPAIR, MADISON CO	Br Pres	551,799	(198,205)	750,000	-	٠	FY23 FA
1	20442	I 90, SH 41 INTERCHANGE, KOOTENAI CO (AC)	Capacity	400,000		400,000	-	-	AC
2	20691	US12, SNAKE RV BR WA LN, NEZ PERCE CO (AC)	Br Rest	7,000,000		7,000,000	-	-	AC
2	20513	US12, CLEARWATER RV MEMORIAL BR, NEZ PERCE CO (AC)	Br Rest	27,386,000		7,835,000	19,551,000		AC Note: \$11M of FY22 will be obligated along with the AC.
2	9294	US 95, THORN CR RD TO MOSCOW, PH 1 (AC)	Capacity	7,364,145		4,514,145	2,850,000	٠	AC
9	STATE	FY23 PLANNING & SCOPING	Planning	1,350,746		1,350,746			PE/PC for D1-KN 22353, D2-KN 22363, D3-KN 22351, D5-KN 21948, D6-KN 22372)
9	GARVEE	FY23 GARVEE DEBT SERVICE	GARVEE	11,918,971		11,918,971	-		\$55M FY23 GARVEE Debt Service to be reduced with FY22 Redistribution
				OBLIGATE	TOTAL	AVAILABLE	AVAILABLE	AVAILABLE	
				FY22	INCREASE	FY23 FUNDS	FY24 FUNDS	FY25 FUNDS	
			TOTALS	98,283,375	8,741,589	67,140,786	22,401,000	0	

### Exhibit #2b

### **INVEST WITH PURPOSE**

FY23-29 PROGRAM RESERVE	2023	2024	2025	2026	2027	2028	2029
TOTAL From Redistribution/EOY Plan	67,140,786	22,401,000	-				
ADDED TO FY23 from cost increases due to redistribution (See Exhibit 4a	(21,559,195)						
Program Reserve in FY23-29 DRAFT	19,234,331	9,673,926	13,293,294	14,265,000	38,626,890	53,493,000	26,076,005
ST Holdback	(25,000,000)						
Available Reserve FY23-29 Program	41,321,176	32,074,926	13,293,294	14,265,000	38,626,890	53,493,000	26,076,005

### September 2022 Board Item: FFY 2022 ITD Redistribution and End of Year Closeout and Local Public Agency End Of Year Plan Exhibit #3 FY 2022 Local Public Agencies End of Year Plan

Priority	District	MPO	KN	Prog Year	Project Name	Co	st w/Match	Phases	Action
OCAL RURAL	•	A1/A	00400	0004	OLD LIBAY 20, OLD ODECON TRAIL DD		0.400.400	OF/ON	A-2
1	3	N/A	20182	2024	OLD HWY 30; OLD OREGON TRAIL RD	\$	2,189,192	CE/CN	Advance
3	<u>3</u>	N/A N/A	20019 18933	2024 2023	SAND HOLLOW; OASIS TO BLACK CANYON RD, PAYETTE CO GARDEN CR RD TO CHALLIS CL	\$	4,406,202 100,000	CE/CN PC	Advance Increase
4	4	N/A N/A	22434	2023 PD	OLD HWY 81 S, RAFT RIVER HD	\$	55,000	PC PC	Increase
4	4	IN/A	22434	FU	OLD TIWT OT 3, NAFT RIVER TID	\$	6,750,394	FU	iliciease
EE OVOTEM DDU	205								
FF SYSTEM BRII	3	N/A	20230	2022	EASTSIDE DR BR, VALLEY CO	\$	409,000	CN	Ingrago
2	3	COMPASS	20230	2022	S 4TH AVE, INDIAN CREEK BR, CALDWELL	\$	184,539	CN	Increase Increase
3	4	N/A	22595	2021	LITTLE WOOD RIVER BR, SHOSHONE HD	\$	246,555	CN	Increase
4	4	N/A	22596	2021	4200 N RD, DEEP CREEK BR BUHL HD	\$	96,274	CN	Increase
5	6	BMPO	20243	PD	45TH E, SAND CREEK BRIDGE, BONNEVILLE CO	\$	280,000	PC	Increase
6	1	N/A	20207	2026	RAPID LIGHTNING CR BR #5	\$	90,000	PC	Increase
		<u> </u>				\$	1,306,368		<del>                                     </del>
OCAL BRIDGE									
1	5	N/A	22104	PD	W BRIDGE ST BR, BLACKFOOT	\$	350,000	PC	Increase
2	1	KMPO	18716	2024	SPOKANE ST RV BR, POST FALLS	\$	40,000	PC	Increase
3	1	N/A	20383		6TH ST; S FK CDA RV BR, WALLACE	\$	20,000	PC	Obligate
4	6	BMPO	20438	PD	45TH E; WILLOW CR BR, BONNEVILLE CO	\$	200,000	PC	Increase
5	1 1	N/A	19292	PD	MAIN ST/SILVER VALLEY RD BRIDGE, PINEHURST	\$	200,000	PC	Increase
6	1	N/A	19718	PD PD	PINE CR RD BRIDGE, SHOSHONE CO	\$	140,000	PC	Increase
7	11	N/A	20039	PD	W FK PINE CR RD BR, SHOSHONE CO	\$ <b>\$</b>	200,000 <b>1,150,000</b>	PC	Increase
							.,,		
OCAL SAFETY	^	DMDO	00005	0000	INT 47TH OT A POH ANDET IDANIO FALLO		040.540	OF/ON	Oblination
1	6	BMPO	22005	2022	INT 17TH ST & ROLLANDET, IDAHO FALLS DITTO CR & RESERVOIR RD. MT HOME HD	\$	642,512	CE/CN	Obligate
3	<u>3</u>	N/A N/A	22405 22873	2022 2022	, ,	\$	1,529,300	CE/CN CE/CN	Obligate
4	4	N/A N/A	22880	2022	DIVISION ST INTERSECTION IMP, KELLOGG FLASHING LED SIGNS, TWIN FALLS HD	\$	43,000 80,000	CE/CN	Increase Increase
5	4	N/A	22881	2022	RETROREFLECTIVE SIGNAL BACKPLATES, TWIN FALLS	\$	48,000	CE/CN	Increase
6	5	BTPO	22883	2023	PEDESTRIAN CROSSINGS, POCATELLO	\$	94,000	PE/PC	Obligate
7	6	N/A	22884	2022	INT 2ND W & 6TH S, REXBURG	\$	27,000	CE/CN	Increase
8	1	KMPO	23285	2025	S GREENSFERRY RD GUARDRAIL, WORLEY HD	\$	182,000	PE/PC	Obligate
9	3	COMPASS	23293	2022	PEDESTRIAN ROAD SAFETY AUDIT, NAMPA	\$	66,000	PE/PC	Obligate
10	2	N/A	22877	2023	SIGNING & GUARDRAIL, CLEARWATER CO	\$	63,488	PC	Obligate
11	1	KMPO	22872	2023	CANYON RD & FERNAN LAKE RD GUARDRAIL, EAST SIDE HD	\$	639,449	CE/CN	Advance
12	1	N/A	22401	2022	BENEWAH CR RD SAFETY IMPROV, BENEWAH CO	\$	113,000	CN	Increase
13	6	BMPO	22005	2022	INT 17TH ST & ROLLANDET, IDAHO FALLS	\$	35,000	RW	Increase
14	1	N/A	22398	2023	MCGHEE ROAD PEDESTRIAN IMPROVEMENTS, PONDERAY	\$	80,000	PE/PC	Increase
15	1	N/A	23282	2024	NARROW CURVE AND ROADWAY SAFETY IMPROVEMENTS	\$	131,865	PE/PC/PL	Advance
16	1	KMPO	23284	2024	ROADWAY AND GUARDRAIL CURVE IMPROVEMENTS	\$	140,000	PE/PC/PL	Advance
17	2	N/A	23291	2025	WOODLAND RD SAFETY IMPROVEMENT, IDAHO CO	\$ <b>\$</b>	133,000 <b>4,047,614</b>	PE/PC/PL	Advance
l						Ť	.,,		
OCAL (STBG) TM		CONADACC	10465	2022	TV22 DAVEMENT DESCEDIATION 9 ADA DU 4 DOISE	¢	2 700 050	DC/DI	Obligata
1	3	COMPASS	19465	2023	FY22 PAVEMENT PRESERVATION & ADA, PH 1, BOISE FEDERAL WAY AND BROADWAY AVE PATHWAY	\$	2,798,050	PC/PL	Obligate
3	3	COMPASS	23307 23307	PD		\$	2,361 94,000	PC	Obligate Advance
4	3	COMPASS	20674	PD 2025	FEDERAL WAY AND BROADWAY AVE PATHWAY FY 24 ROADWAY AND ADA IMPROEMENTS, BOISE	\$	207,000	CN PC/PE	Advance
5	3	COMPASS	20006	2023	FY23 CAPITAL MAINTENANCE, PH 3, BOISE	\$	94,000	PE/PC	Obligate/Increas
6	3	COMPASS	23095	2025	FIVE MILE RD OVERPASS & WIDENING, BOISE	\$	770,000	PC	Advance
	-				7,	\$	3,965,411	-	
AP TMA									+
AP TWA 1	3	COMPASS	23307	PD	FEDERAL WAY AND BROADWAY AVE PATHWAY	\$	145,639	PC	Obligate
	<u> </u>	COIVII A33	23307		TESTINE WAT ARE BROKENAL AVETALISMAT	\$	145,639		Obligato
OCAL URBAN 1	4	N/A	23329	PD	INT WASHINGTON ST & FILER AVE, TWIN FALLS	\$	328,000	PC/PE/PL	Obligate
2	5	BTPO	12099	2024	INT HAWTHORNE & W QUINN RDS, CHUBBOCK	\$	3,563,000	CN CN	Obligate
3	1	KMPO	13864	2023	EARLY CORRIDOR ACQUISITION & PRESERVATION	\$	869,000	CN	Advance
-		711 0	2000-	2020		\$	4,760,000	Ü1•	

### September 2022 Board Item: FFY 2022 ITD Redistribution and End of Year Closeout and Local Public Agency End Of Year Plan Exhibit #4

### FY2023 PROGRAM CHANGES USING FY2023 FUNDS AVAILABLE DUE TO FY 2022 REDISTRIBUTION.

### Exhibit #4a

DISTRICT	KEY NO	PROJECT NAME	<u>COSTS</u>	<u>ACTION</u>	<u>PROGRAM</u>
1	20658	US 2, MOYIE SPRINGS TURN BAYS, BOUNDARY CO	2,500,000	Add back in to FY23 FA Due to Redistribution Funding	Safety
2	22734	US 12, SADDLE CAMP TO WARM SPRINGS, IDAHO CO	2,000,000	FY23 COST INCREASE CN FA	P Rest
3	20506	SH 55, STATE ST TO PAYETTE RV BR, BOISE CO	6,000,000	FY23 COST INCREASE CN FA	P Rest
3	23331	SH 21, MORES CREEK SUMMIT TO BEAVER CR SUMMIT, BOISE CO	2,300,000	FY23 COST INCREASE CN ST	P Pres
3	7827	SH 44, CORRIDOR STUDY, JCT I 84 TO EAGLE	960,000	FY22 DELAY TO FY23	Plan/Study
4	20171	I 84, KASOTA IC TO BURLEY IC WBL, MINIDOKA CO	6,000,000	FY23 COST INCREASE CN FA	P Rest
TAP FUNDS	Various	FY22 UNDELIVERED TAP PROJECTS MOVED TO FY23	1,799,195	FY23 OA EXCHANGE DUE TO FY22 UNUSED TAP FUNDS	TAP

TOTAL 21,559,195

### ADDITIONAL CHANGES MADE TO FY2023-2029 DRAFT SINCE JUNE BOARD MEETING Exhibit #4b

DISTRICT	KEY NO	PROJECT NAME	COSTS	ACTION	<u>NOTES</u>
1	20658	US 2, MOYIE SPRINGS TURN BAYS, BOUNDARY CO	(2,500,000)	REMOVED	
3	20594	US 20, LINDER TO LOCUST GROVE, EAGLE	2,700,000	FY 24 Added to program - State funds. Previously Private-funded	
3	19944	US 20/26, CHINDEN; LOCUST GROVE TO EAGLE	367,000	FY24 Increased LP	
4	20675	I 84, KIMBERLY IC (SH 50), JEROME CO	3,500,000	FY23 Increased CN	
L-1	22871	LOCAL, FLASHING LED SIGN IMPROVEMENTS, OSBURN	49,000	LHSIP delayed to FY23	
L-3	21981	STC-3805, SIMCO RD REHABILITATION, ELMORE CO	590,000	Freight Cost Increase	
L-3	22103	OFFSYS, FRANKLIN BLVD & 3RD N FREIGHT IMPRV, NAMPA	(7,568,400)	Freight RW Adv to FY23, CN Delayed to PD	
T-3	23179	TRANSIT, STATE ST PREMIUM CORRIDOR, PART 2, VRT	5,882,000	Transit project added to program	
L-3	ORN23943	LOCAL, FY25 ADA COUNTY SR2S, VRT	260,000	TAP-TMA project added to program	
L-3	20537	OFFSYS, BENJAMIN LN, BVRR RRX 819604W, BOISE	310,000	RRX delayed to FY24	
L-4	ORN23736	LOCAL, 100 WEST RD, BURLEY	4,279,000	Freight - Advanced from PD	
L-4	ORN23737	LOCAL, SHOESTRING RD, GOODING	1,390,000	Freight - Advanced from PD	
L-6	23942	LOCAL, ADVANCED WETLAND MITIGATION BEAR RIVER	79,200	Added to program - STIC grant awarded from FHWA	
L-6	22885	STC-6731, COUNTY LN RD SIGNING, JEFFERSON CO	85,000	LHSIP delayed to FY23	
T-5	22957	INKOM ELEMENTARY SCHOOL SIDEWALK, INKOM	485,201	Delayed to FY23	FY22 TAP Projects that will not
T-5	23690	MAIN ST TO OLD HIGHWAY 91, INKOM	465,000	Delayed to FY23	be delivered in FY22 per LHTAC
T-5	23691	MAIN ST WEST, I 15B TO ROOSEVELT, INKOM	465,000	Delayed to FY23	Total Delay = \$1,799,175
T-6	22894	FY22 IDAHO FALLS SRTS COORDINATOR & ACTIVITIES	64,500	Delayed to FY23	
T-6	22898	FY22 OROFINO SRTS COORDINATOR & ACTIVITIES	56,337	Delayed to FY23	
T-9	22900	FY22 STWD SRTS COORDINATOR & ACTIVITIES	64,500	Delayed to FY23	
T-9	22904	FY22 STWD SRTS COORDINATOR STIPEND	5,000	Delayed to FY23	
T-1	22908	FY22 SANDPOINT SRTS COORDINATOR & ACTIVITIES		Delayed to FY23	
T-9	22915	FY22 SICOG SRTS COORDINATOR & ACTIVITIES	64,500	Delayed to FY23	
T-3	22922	FY22 CANYON CO SRTS COORDINATOR & ACTIVITIES	64,753	Delayed to FY23	

L= Local/LHTAC

T = Tranpotation Alternatives Program (TAP)

### RESOLUTION

FFY 2022 ITD Redistribution and End of Year Closeout and Local Public Agency End Of Year Plan September 22, 2022

WHEREAS, it is in the public's interest for the Department to publish and accomplish a current, realistic, and fiscally constrained Idaho Transportation Investment Program (ITIP); and

WHEREAS, Redistribution of Federal Formula Funds were received by ITD on August 29, 2022 and other Federal Formula Funds were available for the end of year obligation; and

WHEREAS, FFY 2022 Federal Formula Funds had to be obligated and submitted to FHWA by September 21, 2022; and

WHEREAS, the attached Exhibits were executed to meet the required obligation dates and make appropriate changes to the Draft 2023-2029 ITIP; and

WHEREAS, it is the intent of the Transportation Board to effectively utilize available federal, state, local, and private capital investment funding;

NOW THEREFORE BE IT RESOLVED, that the Idaho Transportation Board ratifies the list of projects presented for advancement, cost changes and advance construct conversion to FY2022, and for changes to projects in the draft FY2023 - 2029 ITIP as shown in the attached exhibits.

ITD 2210 (Rev. 11-05)

### **Board Agenda Item**



Meeting Date September 22, 2022

Amount of Time Needed for Presentation 25 minutes

Presenter's Name		Presenter's Title	Initials	Reviewed By		
Colleen Wonacott		Sr. Planner – Programming	JC			
Preparer's Name		Preparer's Title	Initials			
Colleen Wonacott Sr. Planner – Programming JC						
Subject						
Recommended FY2023	- 2029 Idaho Transp	ortation Investment Program				
Route Number	Project Number	-	Key Number	-		
Various	Various		Various			
District	Location					
Various	Various					
Background Information	on					
The Recommended FY	2023 - 2029 Idaho Tra	ansportation Investment Program (I	ΓΙΡ) is provid	ded for the		
		<u> </u>	· •			
* *		<u> </u>	_	·		
			1	J		
	•	1 0				
Public comments and re-	quests were considere	ed and incorporated into the Recomm	nended ITIP	by the		
Districts when appropria	ite. Additional change	es to the program are expected due to	o <i>Redistribut</i>	ion of		
Obligation Authority rec	ceived at the end of A	ugust along with resulting end-of-ye	ear actions. (	Other		
•						
_	1		J			
Pacammandations						
	0.6					
Approval of the resolution	on page 96.					
Board Action						
☐ Approved ☐ Defe	erred					
Other						



### RESOLUTION

WHEREAS, it is in the public's interest for the Department to publish and accomplish a current, realistic, and fiscally constrained Idaho Transportation Investment Program (ITIP); and

WHEREAS, it is the intent of the Transportation Board to effectively utilize all available federal, state, local, and private capital investment funding; and

WHEREAS, the 2022 Infrastructure Investments and Jobs Act (IIJA) transportation act requires that a fiscally constrained list of projects covering a 4-year minimum be provided in a statewide transportation improvement program; and

WHEREAS, Highways, Public Transit, and Aeronautics have recommended new projects and updated the costs and schedules for projects in the Recommended FY 2023 - 2029 ITIP; and

WHEREAS, the Recommended FY 2023 – 2029 ITIP was developed in accordance with all applicable federal, state, and policy requirements including adequate opportunity for public involvement and comment; and

WHEREAS, the Recommended FY 2023 - 2029 ITIP incorporated public involvement and comment whenever appropriate while maintaining a fiscally constrained Program; and

WHEREAS, it is understood that continued development and construction of improvements are entirely dependent upon the availability of future federal and state capital investment funding in comparison to the scope and costs of needed improvements;

NOW THEREFORE BE IT RESOLVED, that the Idaho Transportation Board approves the Recommended FY 2023 - 2029 Idaho Transportation Investment Program (ITIP).

BE IT FURTHER RESOLVED, that staff is authorized to submit the federal version of ITIP (the Statewide Transportation Improvement Program; or STIP) for federal approval in accordance with the provisions of IIJA.



ITD 2210 (Rev. 10-13)

AMATON BEEF CONTROL OF THE PARTY OF THE PART							
Meeting Date Sep	otemb	er 22, 2022					
Consent Item	In	formation Item	$\boxtimes$	Amount of Presentation Tir	me Needed 10	) Minutes	
Presenter's Name				Presenter's Title	Initials	Reviewed By	
Chris Bray				Financial Manager - FP&A	СВ	LSS	
Preparer's Name				Preparer's Title	Initials		
Chris Bray				Financial Manager - FP&A	СВ		
Subject							
Status: FY2024 A	pprop	riation Reques	t				
Key Number	Distric	ct	Route I	Number			
Background Info	rmati	on					
·	iation f rg ty	Request carries th	ese cha	est was submitted to DFM and LS inges from the Proposed Request review est reviewed with the Board (08-18-22	ved with the Board		
999,100 Administration: Chinden Campus Building 8 Lease (Addition)							
(500,000) Administration: Extrahop Expansion (Removal)							
(430,000) Highways Operations: Right of Way (ROW): Acquisition Management (Revision)							
(40,500) Highways Operations: New Equipment Statewide (Revision)							
616,000 Highways Operations: Federal Spending Authority (Revision)							
276,500 Highways Operations: FY23 Supplemental (Revision)							
(621,100) Change in Employee Compensation and Variable Benefits (Revision)							
0.0 \$300,000 Net Change							
1,648.0 \$1,143,739	9,600	FY24 Original A	ppropr	iation Request (09-1-22)			
Summary values of \$ 760,326,800 F 51,691,200 F 812,018,000 F 331,721,600 F 1,143,739,600 F 84,882,900 F 1,228,622,500 F Exhibits	FY24 Base Adjust Line It Total F	Base Adjustments ed FY24 Base ems FY24 Spending Service	j Autho	prity			
-		•	est (08	-18-22) to Original Request (09-	1-22)		
· Appropriation Request Summary							

### Recommendations

Information Item for the Board

### IDAHO TRANSPORTATION DEPARTMENT Original Submission FY24 - September 2022 Board Meeting as of: 9-22-22 (\$in millions, rounded)

			September Board Meeting	rd Meeting	
		August Board Meeting 2022	Original Submission Sep 22, 2022	\$ Change	Description of Change from August Board Meeting 8/18/22 to Original Submission 9/22/22
1	CASH, Beginning	102.1	101.9	(0.3)	+ \$ 276,500 Highways Operations: FY23 Supplemental Revision
) Re	Revenue				
	Federal	503.0	503.0	,	
4	Fed - Obligated Unspent			,	
	State	439.6	439.6		
9	Interagency	0.3	0.3		
	Local	7.5	7.5	-	
∞	TECM	81.2	81.2	-	
6	SIPF	124.8	124.8		
10	Total Revenue	1,156.5	1,156.4		
11 Fx	Expenditures				
	Personnel	152 7	1521	(9 0)	±¢ 571 100 Chanae in Emulayee Comnencation and Banefite
1		7:307:	1.201	(0.0)	TO CLIMING III THIPPOYEE COMPENSATION AND DESIGNATION
					+ \$ 999,100 Administration: Chinden Campus Building 8 Lease - \$ 500,000 Administration Extrahop Expansion
13	Operating	117.5	118.4	0.9	+ \$ 276,500 Highways Operations: FY23 Supplemental Revision
					+ \$ 616,000 Highways Operations: Federal Spending Authority increase - \$ 12,000 Highways Operations: Equipment Reclassification from Operating to Capital Outlay - \$ 430,000 Highways Operations: Right of Way Acquistion Management
14	Capital Facilities	73.4	73.4		
15	Equipment	57.0	56.9	(0.1)	- \$40,500 Equipment Reconciliation between funds 260 and 221 + \$12,000 Equipment Re-class from Operating to Capital Outlay
16	Trustee & Benefits	35.8	35.8	•	
17	Contract Construction	707.1	707.1	-	
18	Total Expenditures	1,143.7	1,143.7	-	
	Anticipated Holdback	,			
l					
20 <b>De</b>	Debt Service	84.9	84.9	•	
21	Total Program Funding	1,228.3	1,228.6	0.3	Total Increase in Program Funding
22	Projected CASH, Ending	30.3	29.7	(0.6)	Total Decrease in Projected Cash
1					

# IDAHO TRANSPORTATION DEPARTMENT

### September 2022 Board Meeting

## Original Submission FY24 Appropriation

FTE's 1,648.0		1,648.0		1,648.0	1,648.0
<b>Funding</b> 760,326,800	\$51,691,200	812,018,000	\$331,721,600	1,143,739,600	\$64,882,900 \$20,000,000 1,228,622,500
	\$1,257,200 \$48,541,900 \$150,000 \$96,500 \$1,591,700 \$53,900		\$3,694,600 \$320,500 \$66,213,000 \$233,367,400 \$28,126,100		
FY24 BASE	Adjustments Change in Employee Compensation (1.0%) Replacement Equipment Statewide Cost Alllocation Program (SWCAP) ETS Base Increase Variable Benefits Advantage Inflation	FY24 ADJUSTED BASE	Line Items (Grouped by Division) Administration Aeronautics Capital Facilities Contract Construction & Right of Way Highways	FY24 TOTAL APPROPRIATION (Spending Authority)	GARVEE Bond Debt Service TECM Bond Debt Service FY24 TOTAL PROGRAM FUNDING (Rounded)



ITD 2210 (Rev. 10-13)

- TOK									
Meeting Date 9/2	2/2022								
Consent Item									
Presenter's Name			Presenter's Title	Initials	Reviewed By				
Dan McElhinney/Ca	aleb Lakev		CD/COO, DE-3						
Preparer's Name	<b>,</b>		Preparer's Title	Initials	1				
Caleb Lakey			District Engineer	CL					
					] []				
Subject									
Update on the Smi	ths Ferry to Round	Valley	Construction and Individual Task	Agreement Ex	xtension				
Key Number	District	Route I	Number						
01004 3 SH-55									
Background Information									
date of the constructionsultant individual agreement list set. The nine large roctagain when unfore support. Two prior services to address. The Department is term erosion stabil management. This McMillen Jacobs do to complete these agreement to \$1,7, the end of year plants.	uction work at Smith all task agreement by Board Policy 40 k cuts from the originates are conditions are work task extensions the evolving geotes additional work is interested involvement tasks. These additional work is not a cut. This item is solely	n's Fernilimit of 01.  nal properse, research the properse of	update the Board on the current stry on SH-55 and request approval \$500,000 for consultants selecter spect design required redesign earlies sulting in a significant extension of a approved by the Board in March all rockslide conditions and cut sloped the role of McMillen Jacobs to include landslide surface, field support, a conse to the landslide that occurred project makes them the clear chorvices are estimate at \$255,000 brest for funding; these funds have a tisfy Board Policy 4001 requestingment limit of \$500,000 for consultar	ier in the projective description in the projective description of the	ect and ring and y 2022 for ions. ign of long-roject er 18 <sup>th</sup> , 2021. insultant firm al dentified in val to				
Recommendation									
Approve the attach	ned resolution on pa	ge 101	l.						
Board Action									
☐ Approved ☐	Deferred								
Other									

Page 1 of 1 100

### Consultant Task Agreement Amendment, SH-55, Smith's Ferry to Round Valley Resolution

WHEREAS, the SH-55 Smith's Ferry to Round Valley project (KN1004) is under construction; and

WHEREAS, additional geotechnical expertise is needed to help the District team successfully complete long-term slope stabilization and drainage of the landslide surface; and

WHEREAS, McMillen Jacobs has already provided geotechnical consultant help on this project and is familiar with the plans, work site and constraints.

NOW, THEREFORE BE IT RESOLVED that the Idaho Transportation Board approves the request for McMillen Jacobs to exceed the consultant individual task agreement limit of \$500,000 for consultants selected from the term agreement list, up to \$1,724,500.



ITD 2210 (Rev. 10-13)

Meeting Date 9/22/2022									
Consent Item  Information Item  Amount of Presentation Time Needed 20 Minutes									
Presenter's Name			Presenter's Title	Initials	Reviewed By				
Alberto Gonzalez			Division Administrator	AG	LSS				
Preparer's Name			Preparer's Title	Initials					
Alberto Gonzalez			Division Administrator	AG					
Subject									
ITD Technology Se	ervices Update (ITS	S Pha	se III)						
Key Number District Route Number									
Background Information									
This update will include:									
Services (ITS) Division  Impact to staff and what ITD leadership is doing about it  Impact to ITD business areas  Preparing for Transition									
Recommendation	S								
For information.									
Board Action									
☐ Approved ☐	Deferred								
☐ Other									

Page 1 of 1



ITD 2210 (Rev. 10-13)

Meeting Date 9-2	22-2022							
Consent Item	Information Item	$\boxtimes$	Amount of Presentation	Time Needed 2	0 minutes			
Presenter's Name			Presenter's Title	Initials	Reviewed By			
Lisa McClellan			DMV Deputy Administrator	LM	LSS			
Preparer's Name			Preparer's Title	Initials				
Lisa McClellan			DMV Deputy Administrator	LM				
			1 ,					
Subject								
DMV Annual Activ	rities Update & Skip t	he Tri	р					
Key Number	District HQ		Number					
Background Info	rmation	I						
centralization update, new Idaho Driver's License/ID card design update, current hiring challenges for DMV, stakeholder engagement update, and future technology vision for customer service innovation.  Recommendations								
Recommendation	ns							
For information.								
Board Action								
☐ Approved ☐	Deferred							
☐ Other								



ITD 2210 (Rev. 10-13)

Meeting Date Sep	otember 22, 2022							
Consent Item	Information Item		Amount of Presentation Time	Needed 1	0 minutes			
Presenter's Name			Presenter's Title	Initials	Reviewed By			
Josephine Middleton	/Tabitha Smith		OHS Acting Manager/Grants Officer	JM	MM			
Preparer's Name			Preparer's Title	Initials	LSS			
Josephine Middleto	on		OHS Acting Manager	JM				
Subject								
Idaho Seat Belt Su	rvey							
Key Number	District	Route	Number					
	_							
Background Infor	mation							
seat belt usage, a saved if everyone observation surve recent years, and	and an additional ( e had buckled up. ey. This year's su I the observed usa	52 live Each rvey s	By this estimate, there were 67 lives (half of those killed and unbelted year the OHS conducts an annual shows that Idaho had its most signite has increased from 82.9% in 20	d) could ha Il seat belt ificant incre	ave been usage ease in			
Recommendation	ıs							
For information onl	ly							
Board Action								
☐ Approved ☐	Deferred							
☐ Other								